WORCESTERSHIRE DISTRICT COUNCILS

MEETING OF THE WORCESTERSHIRE REGULATORY SERVICES BOARD

THURSDAY 29TH JUNE 2023 AT 4.30 P.M.

PARKSIDE SUITE, PARKSIDE, MARKET STREET, BROMSGROVE, WORCESTERSHIRE, B61 8DA

MEMBERS: Councillor C. B. Taylor, Bromsgrove District Council

Councillor H. J. Jones, Bromsgrove District Council Councillor J. Raine, Malvern Hills District Council Councillor C. Palmer, Malvern Hills District Council Councillor L. Harrison, Redditch Borough Council Councillor J. Kane, Redditch Borough Council Councillor J. Riaz, Worcester City Council Councillor M. Allcott, Worcester City Council

Councillor B. Hardman, Wychavon District Council Councillor M. Goodge, Wychavon District Council Councillor T. Onslow, Wyre Forest District Council Councillor P. Harrison, Wyre Forest District Council

AGENDA

- 1. Election of Chairman
- 2. Election of Vice-Chairman
- 3. Apologies for absence and notification of substitutes
- 4. Declarations of Interest

To invite Councillors to declare any Disclosable Pecuniary Interests or Other Disclosable Interests they may have in items on the agenda, and to confirm the nature of those interests.

5. To confirm the accuracy of the minutes of the meeting of the Worcestershire Regulatory Services Board held on 17th November 2022 (Pages 5 - 18)

- Business Plan for Worcestershire Regulatory Services 2023-2026 (Pages 19 56)
- 7. Worcestershire Regulatory Services Service Plan 2023/24 (Pages 57 100)
- WRS Revenue Monitoring April March 2023 & Annual Return (Pages 101 114)
- Worcestershire Regulatory Services Annual Report 2022/2023 (Pages 115 160)
- 10. Activity and Performance Data Quarters 1, 2 3 and 4 2022/2023 (Pages 161 208)
- 11. Food interventions: Post pandemic recovery programme and next steps (Pages 209 220)
- 12. Progress report on the Automation Project (Pages 221 222)
- 13. To consider any other business, details of which have been notified to the Head of Legal, Equalities and Democratic Services prior to the commencement of the meeting and which the Chairman considers to be of so urgent a nature that it cannot wait until the next meeting.

K. DICKS Chief Executive

Parkside Market Street BROMSGROVE Worcestershire B61 8DA

21st June 2023

If you have any queries on this Agenda please contact Pauline Ross Democratic Services Officer

Parkside, Market Street, Bromsgrove, B61 8DA Tel: 01527 881406

Email: p.ross@bromsgroveandredditch.gov.uk

.



INFORMATION FOR THE PUBLIC

Access to Information

The Local Government (Access to Information) Act 1985 widened the rights of press and public to attend Local Authority meetings and to see certain documents. Recently the Freedom of Information Act 2000 has further broadened these rights, and limited exemptions under the 1985 Act.

- You can inspect agenda and public reports at least five days before the date of the meeting.
- ➤ You can inspect minutes of the Council, Cabinet and its Committees/Boards for up to six years following a meeting.
- ➤ You can have access, upon request, to the background papers on which reports are based for a period of up to six years from the date of the meeting. These are listed at the end of each report.
- ➤ An electronic register stating the names and addresses and electoral areas of all Councillors with details of the membership of all Committees etc. is available on our website.
- A reasonable number of copies of agendas and reports relating to items to be considered in public will be made available to the public attending meetings of the Council, Cabinet and its Committees/Boards.
- You have access to a list specifying those powers which the Council has delegated to its Officers indicating also the titles of the Officers concerned, as detailed in the Council's Constitution, Scheme of Delegation.

You can access the following documents:

- Meeting Agendas
- Meeting Minutes
- ➤ The Council's Constitution

at www.bromsgrove.gov.uk

Worcestershire Regulatory Services Board
17th November 2022

WORCESTERSHIRE DISTRICT COUNCILS

MEETING OF THE WORCESTERSHIRE REGULATORY SERVICES BOARD THURSDAY, 17TH NOVEMBER 2022, AT 4.30 P.M.

PRESENT: Councillors: T. Rowley (Chairman), S. Cronin (Vice-Chairman,

during Minute No's 24/22 to 27/22), H. J. Jones, P.L. Thomas, S. Khan, L. Harrison (substituting for Councillor N. Nazir), J. Raine, B. Nielsen, C. Mitchell, D. Morris and N. Martin

Officers: Mr. S. Wilkes, Mr. P. Carpenter, Mr. R. Keyte, Mr. D. Mellors, Ms. K. Lahel, Mr. M. Cox and Mrs. P. Ross

Partner Officers: Mr. L. Griffiths, Worcester City Council, Mr. I. Miller, Wyre Forest District Council, Mr. I. Edwards, Malvern Hills and Wychavon District Councils (all via Microsoft Teams)

19/22 APOLOGIES FOR ABSENCE AND NOTIFICATION OF SUBSTITUTES

Apologies for absence were received from Councillor N. Nazir, Redditch Borough Council, with Councillor L. Harrison in attendance as the substitute Member; and Councillor L. Whitehouse, Wyre Forest District Council.

20/22 **DECLARATIONS OF INTEREST**

There were no declarations of interest.

21/22 **MINUTES**

The minutes of the meetings of the Worcestershire Regulatory Services Board held on 23rd June and 6th October 2022, were submitted.

RESOLVED that the minutes of the Worcestershire Regulatory Services Board meetings held on 23rd June and 6th October 2022, be approved as correct records.

22/22 WRS BOARD AGENDA PAPERS FROM 6TH OCTOBER 2022

The Head of Regulatory Services reminded the Board that the meeting of the Board on Thursday 6th October 2022 was not quorate due to unforeseen circumstances impacting on one Board Member, which had resulted in one partner authority not being represented at the meeting.

Worcestershire Regulatory Services Board 17th November 2022

Having discussed all options with the Council's Legal Advisor and Head of Regulatory Services, the Chairman determined that the meeting would go ahead in order to avoid wasted journeys; having noted that no papers on the agenda required a formal vote for decision, they were all simply for noting. Members who were in attendance were then able to ask questions of the officer's present on the reports presented and a broad ranging discussion of the issues raised took place.

However, in order to address what was effectively outstanding business, this report introduced those previously scheduled papers as background papers; in order for them to be formally noted by the Board and to agree the minutes of the previous meeting held on 23rd June 2022.

The reports that were presented to Board Members on 6th October 2022, were included as background papers, with the agenda distributed for 17th November 2022.

Thus, enabling those Board Members who were not in attendance to address their contents and to ask any questions during today's meeting.

RESOLVED that the Board papers report for 6th October 2022 be noted, and that the relevant recommendations in each of the reports as detailed in the background papers as provided, be noted.

23/22 WRS REVENUE MONITORING APRIL - SEPT 2022

The Interim S151 officer, Finance, Bromsgrove District Council (BDC) and Redditch Borough Council (RBC), introduced the report and in doing so drew Members' attention to the Recommendations as detailed on pages 27 to 29 of the main agenda report.

The Interim S151 officer, confirmed that the report covered the period April to September 2022.

Members were informed that the detailed revenue report, as attached at Appendix 1 to the report; showed a projected outturn 2022/23 of £1k refund to partners. It was appreciated that this was an estimation to the year-end based on the following assumptions: -

- A 2% pay award had been added to the April to September Actual and projected outturn figures.
- Agency staff costs were being incurred due to backfilling of staff working on grant funded work and other contractual work e.g., food recovery programme, contaminated land.
- If April to September 2022 spend on pest control continued on the same trend for the rest of year, there would be an overspend on this service of £14k. WRS officers would continue to monitor and

Worcestershire Regulatory Services Board 17th November 2022

analyse this spend and advise of any changes in the projected outturn figure at quarter 3. The projected outturn figure to be funded by partners was, as follows: -

Redditch Borough Council	£6k
Wychavon District Council	£7k
Worcester City Council	£1k

• The following was the actual bereavements costs April to September 2022 to be funded by partners. These costs were charged on an as and when basis. Due to the nature of the charge, it was not possible to project a final outturn figure: -

Bromsgrove District Council	£8k
Malvern Hills District Council	£4k
Redditch Borough Council	£2k
Worcester City Council	£6k

- Appendix 2 to the report, detailed the income achieved by WRS for April to September 2022.
- Any grant funded expenditure was shown separate to the core service costs as this was not funded by the participating Councils.

WRS had budgeted for a 2% pay award in 2022-23. The current proposed pay award was £1,925 per annum on all pay points (pro rata for part time work,) had now been accepted by employers and unions; the additional pressure on WRS would be £115,757. WRS were unable to cover this increase, therefore an increase to partner funding would be required as follows: -

Council	2022/23
	£
Bromsgrove District	16,843
Council	
Malvern Hills District	15,083
Council	
Redditch Borough	20,292
Council	
Worcester City	19,146
Council	
Wychavon District	26,902
Council	
Wyre Forest District	17,491
Council	
Total	115,757

RESOLVED that the Board notes the final financial position for the period April – Sept 2022, and that

Worcestershire Regulatory Services Board 17th November 2022

1.1 partner councils be informed of their liabilities for 2022-23 in relation to Pest Control, as follows:-

Council	Projected Outturn for Pest Control £000
Redditch	
Borough	6
Council	
Wychavon	7
District Council	1
Worcester City	1
Council	l
Total	14

1.2 partner councils be informed of their liabilities for 2022-23 in relation to Bereavements, as follows:-

Council	Apr-Sept 22 Actual for Bereavements £000	
Bromsgrove	Q	
District Council	8	
Malvern Hills	4	
District Council	4	
Redditch		
Borough	2	
Council		
Worcester City	9	
Council	O	
Total	20	

1.3 partner councils be informed of their liabilities for 2022-23 in relation to three additional Technical Officers; as follows:-

Council	Estimated Projected Outturn 2022/23 Tech Officer Income Generation £000	Estimated Projected Outturn 2022/23 Tech Officer Animal Activity £000	Estimated Projected Outturn 2022/23 Gull Control £000
Redditch Borough Council	6	2	
Malvern Hills District	4	7	

Worcestershire Regulatory Services Board 17th November 2022

Council			
Worcester	5	2	70
City Council	5	۷	70
Bromsgrove			
District	5	8	
Council			
Wychavon			
District	8	13	
Council			
Wyre			
Forest	5	8	
District	5	0	
Council			
Total	33	40	70

1.4 Approve the additional partner liabilities for 2022/23 in relation to the additional increase in pay award and recommend the increase to individual partner councils, as follows:-

Council	£000
Bromsgrove District Council	17
Malvern Hills District Council	15
Redditch Borough Council	20
Worcester City Council	19
Wychavon District Council	27
Wyre Forest District Council	18
Total	116

1.5 Approve additional partner liabilities for 2022/23 in relation to the additional increase in hosting cost in Wyre Forest and Bromsgrove District Councils relating to ICT, accommodation and support staffing costs and recommend the increase to individual partner councils; as follows: -

Council	2022/23 Increase in Rent £000	2022/23 Increase in ICT Hosting £000	2022/23 Increase in Support Hosting £000
Bromsgrove District Council	0.8	0.4	0.7
Malvern Hills	0.7	0.4	0.6

Worcestershire Regulatory Services Board 17th November 2022

District Council			
Redditch			
Borough	1.0	0.5	0.9
Council			
Worcester City	0.9	0.5	0.8
Council	0.9	0.5	0.0
Wychavon	1.3	0.7	1.2
District Council	1.0	0.7	1.2
Wyre Forest	.8	0.5	0.8
District Council	.0	0.5	0.6
Total	5.5	3.0	5.0

24/22 WRS BUDGETS 2023/24 - 2025/26

The Interim S151 officer, Finance, Bromsgrove District Council (BDC) and Redditch Borough Council (RBC), introduced the report and in doing highlighted that no one could have anticipated the extent of the inflationary pressures and economic conditions currently being experienced by all councils; with the sharp increases in energy costs and utilities.

IT suppliers were also experiencing increased financial pressures with many passing these on to users. WRS had therefore incurred increased costs with licensing and Uniform costs. However, some costs were offset against a decrease in transport costs now that the essential car user allowance could no longer be claimed.

The Head of Regulatory Services responded to questions regarding the non-Partner Council revenue side; and in doing so briefly explained that the Service were doing an excellent job working with Worcestershire County Council on areas like Safety at Sportsgrounds and petroleum licensing, with the Technical Services Manager's Team were doing an excellent job on delivering this alongside the vapour recovery work of Environmental Health, both of which had generated an additional income. Officers would continue to look more broadly at other public authorities to work with as the legislative framework made this more straight forward than dealing with the private sector; although no one would know the medium term financial situation for some time. If WRS were struggling with the budget, then partner officers would look at how services could be delivered differently if necessary.

WRS was relatively unique, there were no other district council partnership models delivering services on the scale of WRS. The shared services model on which WRS is based was a tried and tested model and officers had been successful in bringing in additional income and had built a strong team to achieve this. The work of WRS was nationally

Worcestershire Regulatory Services Board 17th November 2022

recognised by the Department for Environment, Food and Rural Affairs (DEFRA); and WRS was very well known to the Local Government Association (LGA). The Licensing and Support Services Manager, WRS, chaired the Primary Authority group and the Food Standards Agency (FSA) was visiting WRS in the near future to look at the service's use of intelligence, with a view to using this in part of the amendments to its Code of Practice.

Officers would continue to scope other areas of expertise and also build on more Primary Authority work.

With regard to promoting WRS, the Head of Regulatory Services commented that most of the business was generated by peer to peer contact, by word of mouth. Officers had looked at trying to market services. However, he would also ask Senior Officers and Members to champion WRS when / whenever possible at relevant forums.

The Chairman thanked officers and stated that we all had a role to play in promoting WRS.

RECOMMENDED that partner authorities approve the following for 2023/24 – 2025/26: -:

- 1.1 Approve the 2023/24 gross expenditure budget of £4,288k as shown at Appendix 1 to the report,
- 1.2 Approve the 2023/24 income budget of £781k as shown at Appendix 1, to the report;
- 1.3 Approve the revenue budget and partner percentage allocations for 2023/24 as follows: -

Council	£'000	Revised %
Bromsgrove	510	14.52
District Council	310	14.52
Malvern Hills	457	13.00
District Council	457	13.00
Redditch		
Borough	615	17.49
Council		
Worcester City	580	16.72
Council	360	10.72
Wychavon	815	23.19
District	010	23.19
Wyre Forest	530	15.08
District Council	550	15.06
Total	3,507	

Worcestershire Regulatory Services Board 17th November 2022

1.4 Approve the additional partner liabilities for 2023/24 in relation to unavoidable salary pressure, as follows: -.

Council	£'000
Bromsgrove District	12
Council	12
Malvern Hills District	11
Council	1.1
Redditch Borough	14
Council	14
Worcester City	14
Council	14
Wychavon District	19
Council	19
Wyre Forest District	12
Council	12
Total	82

1.5 Approve the additional partner liabilities for 2023/24 in relation to increase in hosting costs, as follows: -

Council	Increase in Rent £000	Increase in ICT Hosting £000	Increase in Support Hosting £000
Bromsgrove District Council	1	1	1
Malvern Hills District Council	1	1	1
Redditch Borough Council	2	1	2
Worcester City Council	1	1	1
Wychavon District Council	2	1	2
Wyre Forest District Council	1	1	1
Total	8	7	8

1.6 Approve the additional partner liabilities for 2023/24 in relation to three Technical Officers, as follows: -

Council	Tech Officer Income Generation £000	Tech Officer Animal Activity £000	Tech Officer Gull Control £000
Bromsgrove District Council	5	7	
Malvern Hills	5	13	

Worcestershire Regulatory Services Board
17th November 2022

District Council			
Redditch Borough	6	2	
Council	6	2	
Worcester City	6	3	65
Council	U	5	03
Wychavon District	8	11	
Council	0	1 1	
Wyre Forest	6	5	
District Council	6	5	
Total	36	41	65

25/22 **ACTIVITY AND PERFORMANCE DATA QUARTER 2 - 2022/2023**

The Community Environmental Health and Trading Standards Manager, Worcestershire Regulatory Services presented the Activity and Performance Data for Quarter 2, 2022/2023 and in doing so highlighted the following key points: -

ACTIVITY DATA

The number of food safety cases recorded by WRS during the year to date was a reduction of 28% compared to 2021-22, but an increase of 18% compared to 2020-21. In general terms, a higher proportion of food safety cases were enquiries such as requests for business advice or export health certificates.

Of the interventions conducted at businesses included in the Food Hygiene Rating Scheme (FHRS), 39 were rated as non-compliant (0, 1 or 2) with most of these ratings issued to takeaways, restaurants and small retailers.

Approximately 71% of recorded cases related to noise nuisances, with noise from domestic properties (such as from dog barking or noise from audio-visual equipment) being the most prominent sources. A further 11% of recorded cases related to smoke nuisances and issues such as the burning of domestic or commercial waste.

PERFORMANCE

At the end of last year, officers saw an increase in the number of defective vehicles reported, driven mainly by higher numbers in one of the six fleets. There was a similar picture at the end of quarter 2 this year, with 37 vehicles being suspended in the period but with 25 being in that same fleet area. Even with this number, only 2.37% of the fleet county-wide were recorded as potentially problematic. Members' attention was drawn to the table detailed at Appendix B to the report. Officers hoped that they could work with the operators to reduce this figure, but members of the trade needed to be aware that they must

Worcestershire Regulatory Services Board 17th November 2022

always keep their vehicles up to standard and that the regular tests undertaken, were not there to be used to assess what maintenance may be required on their vehicles.

The rate of noise complaints against population was 0.91. This was slightly lower that the figure at quarter 2 last year (1.08,) but like the figures in the previous 2 years (0.94 and 0.85 respectively.) Members may be aware that this measure had been significantly higher at this point in previous years with 1.7 in 2018/19 and 2.1 in 2017/18. Hopefully, the current figure again was indicative of a return to normal levels.

Income brought in during the first half of 2022/23 was £232,520, which was significantly up on last year that this point (£163, 583,) and the previous year (£131,901). Using the historic budget figure for 2016/17 (£3,017.000) to maintain the comparison with previous years, this comes out at 7.7%. Hopefully, this showed that WRS were starting to see more normality returned in the areas that generated our income streams. Officers had not included additional income for work on issues like supporting Ukrainian refugees as this was work done on behalf of the six partners and officers tried to use this measure to look at the work that WRS carried out for others.

Officers responded to questions from the Chairman and Members of the Board, with regard to the information as detailed at Appendix 2, on page 59 of the main agenda report; with regard to defective vehicles and why Redditch Borough Council appeared to be out of kilter compared to other partner authorities.

It was suggested as mentioned above that some drivers may be using the taxi checks at the depot, as a way of seeing what work was required on their vehicles in order to keep them operating within policy and safe. Members were reassured that the Licensing and Support Services Manager, WRS was looking into this. Licensing officers needed to ensure that drivers were carrying out safety checks and that regular maintenance on their vehicles was taking place.

Officers further responded to questions regarding the use of domestic log burners. Members were briefly informed that new powers under the Environment Act 2021 could allow local authorities to issue Penalty Notices for illegal smoke emissions, however, officers needed a better understanding on how log burners were being used incorrectly before they could do this as there were a number of reasons that could result in an illegal emission, particularly if the wrong fuel was used, and most log burners on the market were tested to standards that made them suitable for use in smokeless zones. The Head of Regulatory Services reminded

Worcestershire Regulatory Services Board 17th November 2022

members that the service's enforcement policy would require that officers take a proportionate approach, making members of the public aware of what to / what not to buy, what can / can't be used as fuel with log burners; and that officers had to have the tools to deal with any concerns / issues raised in this area before any kind of formal action would be instituted.

The Chairman expressed his sincere thanks to officers for an informative report.

RESOLVED that the Activity and Performance Data Quarter 2, for 2022/2023, be noted and that Members use the contents of the activity data in their own reporting back to fellow Members of their partner authorities.

26/22 **UPDATE ON PROGRESS OF THE AUTOMATION PROJECT**

The Licensing and Support Services Manager introduced a further update report on the Automation progress, as agreed.

Members were informed that pprogress on making a final decision on a system had progressed. WRS had found two suppliers who seemed most positive about working with WRS and being able to deliver within our proposed timescales. The specification was being finalised and discussions were taking place with procurement colleagues this would enable WRS to make a direct award to the one that best fits the needs of WRS.

In the coming few weeks WRS will be working with the Procurement solicitor at Bromsgrove District Council to ensure that the necessary procurement processes were followed, whilst utilising one of the two Government portals available for direct award.

In parallel to the wider automation project officers had also been discussing the implementation of electronic ID Cards in the taxi trades for both safeguarding and enforcement measures. Since there was only one supplier on the market for this technology the procurement process was not as burdensome so officers would continue to work with the supplier to ensure that all of the needs would be met on implementation.

RESOLVED that the update on progress of the automation project be noted.

27/22 <u>INFORMATION REPORT - FLEXIBLE WRS WORKFORCE</u>

The Technical Services Manager, WRS, introduced the report and in doing so informed the Board that as detailed in the report that, during the last three years, WRS had provided reports or updates to Members on the various COVID-19 related workstreams. At the peak of demand, we

Worcestershire Regulatory Services Board 17th November 2022

had teams working to support businesses and the public in a variety of ways throughout the pandemic. This led to a massive recruitment drive to fill the 80 plus temporary posts created.

The pandemic had created a unique situation which WRS was able to use to its benefit, in giving lots of talented, conscientious, and highly skilled individuals a chance to work alongside Environmental Health and Licensing staff to get a taste of our world. Whilst much of that work has come to an end during 2022 many of the staff previously employed in COVID-19 workstreams had been able and willing to be redeployed in regulatory and public health related matters utilising the skills developed and supporting the WRS budget.

The Head of Regulatory reiterated this and commented that the Technical Services Manager had provided a good summary for Members. They had employed some very talented people during Covid-19.

Planning Enforcement

WRS had been utilising the knowledge and skills we have in this area to support our partner authorities. During the spring we trained former contact tracing staff where required (as some had considerable experience in enforcement previously) to deliver planning enforcement work on behalf of four of the Worcestershire District Councils. Whilst the work for Wychavon and Malvern Hills Districts ceased in June, WRS continued to work alongside Planning colleagues in Bromsgrove District and Redditch Borough Councils.

Members' attention was drawn to the table, as detailed on page 96 of the main agenda report.

Homes for Ukrainians

Much of the work of the COVID Advisors during the pandemic was to support businesses and members of the public with a variety of issues, concerns, and worries. The Advisors were selected for their communication skills and drive to help people. This has served well in supporting housing colleagues at Bromsgrove District, Malvern Hills District, Redditch Borough, and Wychavon District Council's in delivering the work of supporting Ukrainians who had arrived in the county.

In July two more COVID Advisors started to assist but this time in Wychavon District and Malvern Hills District Council areas to carry out property checks to ensure that the properties were suitable for the Ukrainian guests.

COVID Advisors were always happy to take on any new challenges and were flexible in their approach to the regular changing guidelines during

Worcestershire Regulatory Services Board 17th November 2022

COVID and now the regular change in workplace. They adapted well in these important roles using their previous experiences dealing with a range of different people (the general public, business owners, colleagues and management across the county in the six districts, county public health and councillors) and transferable skills such as their caring, empathic approach from visiting the clinically extremely vulnerable during lockdown, helping on vaccine centres to now carrying out Safeguarding checks for the Homes for Ukraine scheme.

In the last few months there had been some complex and sensitive cases, as one would envisage in a scheme where hosts offered to open their homes to strangers who had had to leave their homes and, in many cases, suffered terribly from the conflict.

Benefit to Partners

As well as supporting our colleagues in the District Councils, we have retained staff with valuable skills and knowledge. In terms of WRS' income generation from these work strands, we have only covered costs, but it had enabled us to utilise the associated opportunities in developing and enhancing our baseline workforce with managerial experience, a variety of work and an opportunity to provide value to our society; whilst being flexible and adaptable to our partners and residents in managing and delivering services for the benefit of all.

Further detailed discussion followed on the role of the flexible workforce in dealing with planning enforcement. Officers reassured Members that the flexible workface had the crucial skills in adhering to enforcement polices and in enabling successful prosecutions. All enforcement goes through the planning department who direct WRS. Key communication with planning officers takes place and officers ensure that each of the partner authorities' policies are followed. It's about a flexible workforce having the abilities to undertake investigation without falling foul of legislation, the law and regulations; and assisting with quite onerous cases that could take between 1 and 2 years.

Further discussion took place on other enforcement work that WRS might take on. The Head of Regulatory Services directed Members to those areas mentioned in the WRS 3-year business plan as options that partners could consider, although he added that the view expressed by some members about wanting to retain services locally was understandable and reasonable.

<u>**RESOLVED**</u> that the Information Report – Flexible Worcestershire Regulatory Services workforce, be noted.

Agenda Item 5 Worcestershire Regulatory Services Board 17th November 2022

The meeting closed at 5.30 p.m.

Chairman

Worcestershire Regulatory Services Supporting and protecting you

WRS Board

Date: 29th June 2023

Business Plan for Worcestershire Regulatory Services 2023-2026

Recommendation

That the Board approve the updated approach outlined in the WRS business plan 2023-26

Report

The Business Plan for WRS was developed first in 2015 following on from the strategic procurement exercise. During the leadership training undertaken by the management team, it was determined that Worcestershire Regulatory Services needed a plan to ensure both the viability of the service and its ability to operate within the budgets available from the partners. This plan became the high-level document that would inform the development of the service for the foreseeable future. It was last updated in 2020, just before the pandemic struck. Following this period of great disruption to everyone's lives and to what is often called business-as-usual activities, it is timely to revisit the plan looking forward for an extended time-period.

The Business Plan shows how WRS will:

- Continue to provide a viable service within projected partner budget allocations
- Understand what a base level of service looks like for partners.
- Support other partners to maintain service levels above this, where this is desired.
- Provide details of plans to increase income to maintain resilience in the face of continued financial pressure.
- Identify potential areas for the partners to expand the use of WRS as a platform for delivery.

Local government finance remains difficult. The recent settlements offered by Government provide certainty to the partners in some ways, but they do not address many of the pressures faced by local authorities, whether that is inflation, our aging populations or rising public expectations. Government has been clear that revisions to the local authority funding formulas will not come in the near future and the local government press is clear

that it is going to be difficult for local authorities in the run up to the next general election.

As we understand it currently, all the partners have indicated that financial pressures are either current or visible in the near future. We have yet to be told whether WRS will need to be a source of the reductions that some partners may need to make.

Income generation remains a key factor in the service's business strategy. It is possible that local authorities outside of the county may be encouraged to engage more with WRS and look more widely at contracting services to those who can offer expertise and resilience in service delivery. However, there is growing evidence that our current clients may be unwilling to engage with the service beyond their current commitments, and as the process of county devolution deals moves forward, it is possible that district councils may look more closely at resources within their areas, even in the absence of moves to unitary status.

Although some local authorities are pursuing increased income generation, we do not current see this as a significant threat if we can maintain our levels of expertise and reputation. We have yet to see the formal emergence of challengers with the same ability to deliver at high standards, but there does appear to be limited appetite for going significantly further in contracted arrangements with us. Support from partners at all levels, but particularly Director, Chief Executive and Leader level will remain necessary in selling WRS in what remains a financially difficult environment.

By understanding our costs and with good support from the host's Finance team, we have been able to forecast our income needs going forward. During the pandemic period, we have seen increases in partner contributions to cover unavoidable financial pressures from salary increases and pension adjustments, and to support those authorities that host some of the service's functions. If rates of salary increase remain higher than previously experienced and the inflationary cost pressures continue, particularly on our hosting authorities, it seems unlikely that the service will be able to revert to the model operated between 2016 and 2020, where increased income alone could cover all cost pressures experienced by the service.

To limit the need for future increases we will look to maintain the levels of income that we bring in and we will seek to tap into new income streams. This can only be done if the service retains its current flexibility to re-invest income in resources where necessary. We must also retain the current flexible and well-qualified staff cohort and build on it where we can.

More focus than in previous plans is placed on the ability of partners to add functions to the WRS structure, which may provide one way of offering savings in overall cost by rationalising the management and deliver of these activities. This has been raised in previous plans and the revised Business Plan identifies several areas where partners currently have in-house or slightly different

Agenda Item 6
here may be some benefit in

shared arrangements where there may be some benefit in considering adding these to the WRS platform.

The current pilot with planning enforcement being delivered on behalf of Redditch and Bromsgrove, which appears to be having some success, is one example of how this might develop, and the plan identifies those areas, particularly those where the infringements are criminal in nature, that might fit into WRS operations. Whilst it is understood that members may have a desire to keep certain functions close to the point of delivery, WRS Managers will continue to discuss with officer members of the Board options that may be viable, with a view to business case consideration within the partner authorities.

Financial Implications

At the budget meeting in November 2022, members agreed to take back to their respective partners a WRS budget that included an increase in their contributions to cover the higher than anticipated salary settlement for 2022/3, an uplift for the hosting authorities in 2022/3 to cover huge inflationary pressures, and uplifts for the 2023/4 finances to address a further salary increase and increases in hosting. Uplifts in salary levels during the period are budgeted at 2% but we already know that the employers' offer exceeds this. As members will see in other papers on this agenda, a request has been made to retain some of last year's surplus to address this pay offer, but only time will tell if what is on the table is acceptable to the wider workforce in the sector. Hopefully, inflation will fall in the coming year so, whilst it is unlikely to return quickly to the low levels seen before the pandemic, pressures on both businesses and households should ease during the period of this plan.

There is a WRS reserve of somewhat over £100,000 that can be used to cushion the partners from financial shocks to the service. Members have previously agreed that the reserve can be used to cover small overspends at year-end should they occur. This would give the partners an opportunity to look at different options, whether through further funding or other delivery choices, to move forward with their regulatory functions.

The other significant reserve was established last year for the development of the WRS website to both allow direct submission of service requests and license applications into the back-office system and to enable on-lime payment via the WRS website. Work on this project is progressing well and any remainder of the £150,000 allocated will be returned to partners at the end of 2023/4

Contact Point

Simon Wilkes, Head of Regulatory Services Tel: 01562-738088

Background Documents

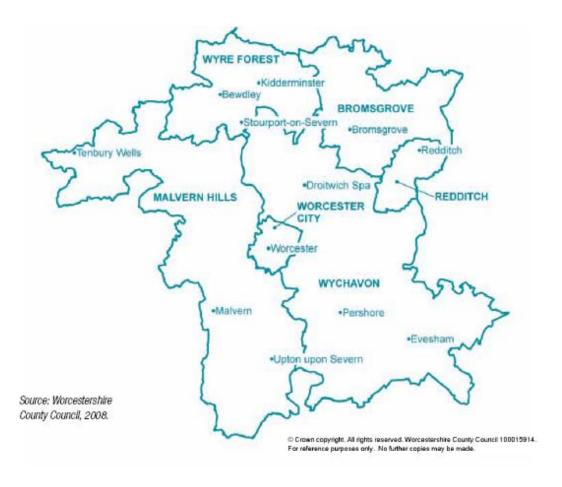
email: simon.wilkes@worcsregservices.gov.uk

WRS Business Plan 2020-23



Business Plan for Worcestershire Regulatory Services

2023-2026



"A Local Government Solution to Local Government Challenges "

Contents

Heading		
Executive Summary	4	
1. Introduction	5	
2. Business Planning & Savings Realisation	6	
3. Income Generation to meet the budget envelope 2020 onward	9	
4. Organisation and Performance	15	
5. Workforce & Workforce Planning	17	
6. Evolution of the Business Model & Risk	19	
Appendices:		
A: Current WRS structure & possible future structure		
B: 3 year budgets and other financial information		
C: Risk Register	28	
D: Performance Indicators		

Agenda Item 6 Worcestershire Regulatory Services Vision

"That Worcestershire is a healthy, safe and fair place to live, where businesses can thrive"

Executive Summary: Worcestershire Regulatory Services (WRS) has a history of delivering savings whilst continuing to deliver high quality services and remains a strong solution to the delivery of local authority regulatory responsibilities. Spending by the Worcestershire district councils on these aspects of regulation within the County fell from £5M at the birth of WRS in 2010/11 to just under £3.5M by the end of 2016/17. At £3.017M in 2019/20, the core spending had fallen by 40%, yet outcomes within Environmental Health and Licensing remain good and performance, in terms of customer satisfaction and business compliance, remain relatively high. Whilst the six partners have needed to invest further in WRS since 2020 it still remains a relatively low-cost and effective method of delivering these functions.

It is common knowledge that the financial situation for all local authorities is difficult. None of the partners are telling us that all is rosy in the garden, and they are set fair for the next three years. As mentioned above, WRS has a history of achievement at low cost, and we intend to continue this but the scope for further cashable savings is very limited indeed and more is likely to be achieved by re-investment and looking at savings via wider sharing of delivery. There are always small, marginal efficiency savings to be had, but without a change in the paradigm for regulation, based around inspection, advice and investigation, further savings will be limited in the future and are unlikely to be at cashable levels.

WRS is already an efficient well-run organisation which offers excellent value for money, as pointed out by the potential private partners to our Strategic Partnering offer. They were also clear that the derivable margins in delivering regulatory service elements are small and unlikely to be hugely profitable. The benefits would come from, offering our services to other local authorities and expanding the footprint for WRS delivery as this would undoubtedly add to the resilience of the service for partners and new customers alike, and almost certainly help spread overhead costs further, with small margins being reinvested to support service delivery.

Going forward WRS will try to offer flexibility, in terms of its ability to respond to the wide range of changing partner needs and any changes to the operating environment, including its ability to respond to emergencies. Service levels can be tailored to individual partner budget envelopes where operating models and economies of scale permit, using time recording as an indicator of demand, but this must take place within a wider framework of common delivery standards for the majority of activities. The Service will offer its services more widely to other local authorities and public bodies, seeking to build on the economies of scale created by the formation of WRS, maintaining resilience for existing partners and offering a flexible cost-effective service to potential new customers that a single district council could not achieve on its own in the current economic climate.

The market has concluded that Regulatory Services on its own is not a saleable commodity, and private sector service providers will now only take these services on if bundled with a range of others. This should add to the attractiveness of WRS as an option for others to consider as a vehicle for the delivery of these statutory functions. The shared service vehicle developed by the Worcestershire local authorities remains fit for purpose as a service delivery option for the next 3 years but there will be challenges for partners in agreeing budgets going forward, with so much financial uncertainty.

The service has already demonstrated its flexibility by being able to accommodate variations in service delivery for its existing partners. Its delivery model that mixes geographically focused and centralised functions offers an expandable platform that could encompass anything from the delivery of additional service elements for partners or customers, even whole regulatory services under contract for new local authority customers. WRS remains the right local government solution to local government challenges in the regulatory environment.

Simon Wilkes

Head of Regulatory Services

February 2023

1. Introduction

This plan outlines how managers will drive the development of Worcestershire Regulatory Services over the next 3 years to enable the service to:

- Respond to the financial pressures faced by the six partners
- Ensure the continued use of time recording as a reliable indicator of demand
- Continue to monitor the financial arrangements to avoid cross subsidy between functionality and partners,
- Continue to provide a core level of service that meets partner's statutory obligations and, offer the option to fund a higher level of service in all functional areas, or discharge new functions for partners.
- Maintain sufficient expertise to provide resilience, beyond the financial envelope envisaged by partners through income generating activities.
- Continue with high levels of performance

The plan provides partners with a clear route to continue to tackle the issues outlined above in a logical and cost-effective way. It may mean some changes to the look of the service and to what and how certain elements are delivered but partners must accept that all but marginal efficiencies are exhausted within the existing operational paradigm for regulatory activity and the delivery of further significant savings can only be based in mutually agreed changes in service levels.

WRS will meet the budget indicated by partners by:

- Seeking further efficiencies where possible, especially in relation to using digital channels for access,
- Whenever possible, continuing to develop new ways of working (streamlining processes and continue to innovate, first point of contact, etc.)
- Seek income by doing work for others and obtaining grant income for defined projects.

However, the pace of growth will be limited and shocks to the system such as pay awards beyond 1% and increases in pension requirements create financial pressures that the service cannot respond to immediately with income generation. Such increases in financial pressure will have to be found by the partner authorities to allow the income generation processes that underpins the level of service provided to continue.

The Strategic Partnering process in 2014 and our response to the pandemic have demonstrated how lean the WRS organisation already is, particularly in management roles. The levels of efficiency achieved should be a great selling point that will allow us to take on service delivery for other local authorities in those functional areas we already cover and potentially others that are aligned, either on behalf of partners or other authorities outside of the county e.g. EH Private Sector Housing, Enviro-crime enforcement. The delivery of entirely new work streams during the pandemic such as COVID Advisors and Contact Tracing demonstrates the flexibility of the WRS workforce and showcases a business model encouraging agile working, effective performance monitoring and a motivated skilled workforce.

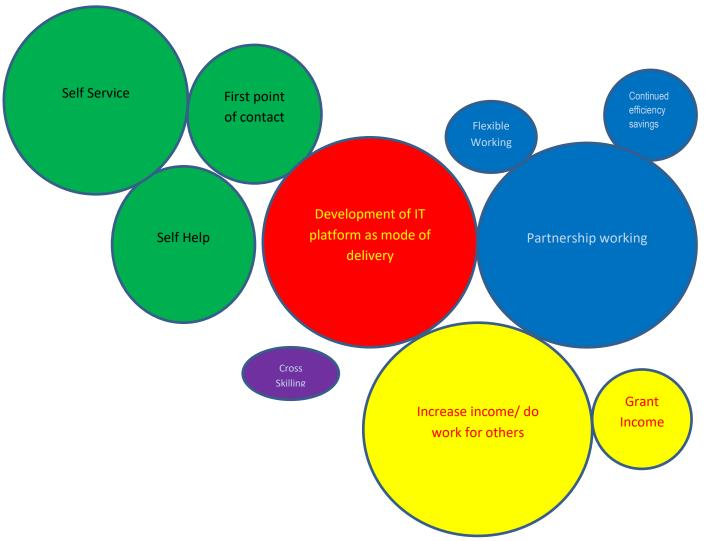
As we move out of the pandemic and back to business as usual, the local government environment remains uncertain, particularly from a financial perspective. Austerity appears to be back, accompanied by rampant inflation and a "cost of living crisis." Historically, both have led to greater demands on regulatory services as businesses seek to shave cost from their activities, which can lead to corners being cut unreasonably. Financial pressure can also lead to more disputes in our communities leading to increases in neighbour disputes. Add to this the ongoing uncertainties over the impact of BREXIT and the direction for UK PLC in terms of its regulatory alignment with the rest of the world, with the threat of abolition of much of the current regulatory playbook, which helps neither regulatory or those we regulate means we have a great deal of uncertainty to deal with. But, in these very uncertain times, Worcestershire Regulatory Services remains the local government solution to local government challenges in the regulatory environment.

2. Business Planning & Savings Realisation

2.1 Picture of the plan

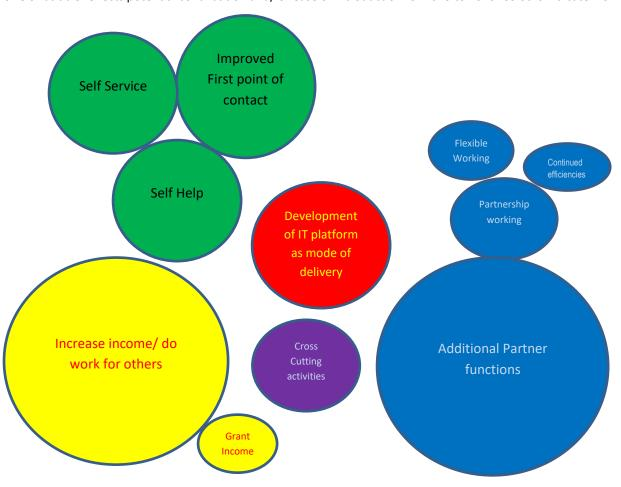
The Business Plan remains a high-level strategic document that outlines the framework within which the service will build and develop. The diagram below shows where we were at the beginning of the last business planning period, in 2020 before the pandemic hit. A number of these have changed due to work undertaken in recent years and the changing landscape outside of Worcestershire.

Fig 1: Size of bubble reflects potential contribution and/or ease of introduction in 2020-2023. Colours indicate work streams



It has become clear that the likelihood of another local authority coming on board with the partnership is low, although we remain hopefully that the County Council may seek to re-engage at some point as they have placed a small number of linked workstreams with us in recent years and we are discharging these well. Grant income has also all but dried up with changes to the way government operates. The LEP has seen its budget cut significantly and the Public Health ring-fenced grant is already heavily committed at county level to a range of project work. The Worcestershire Works Well project supported by Public Health is being re-organised, which may limit our involvement from 2023 onwards. There are few other grant schemes available outside of capital type projects for things like Air Quality available to support our activities. So, in our new model below, these aspects are reduced or removed completely. Cross skilling is taken as far as it can, and the focus now moves to cross team working against cross cutting themes from our Strategic Assessment.

Fig 2: Size of bubble reflects potential contribution and/or ease of introduction for 2023 to 2026. Colours indicate work streams



We continue to use our graphic representation of the areas of work where the business will focus its efforts. These are:

- I) Generating streams of income (grants, work for others, paid-for advice, etc.)
- II) On-going implement new ways of working (self-help, first point of contact, self service)
- III) Looking at where we can better support the partners with other enforcement work, particularly those activities requiring criminal investigation

With the delivery of payment automation early in the period covered by this business plan, a significant area of development will be completed but the 4th point below may still be able to bring improvements like live chat, or the use of bots to further enable web-based engagement with customers:

IV) Continued development of a suitable digital front door for services.

Whilst we have substituted cross-skilling with addressing cross-cutting issues, if partners were to add more functions to WRS this could allow further cross skilling and enable further efficiencies to be delivered. Many of the balloons have shrunk as we have made changes in related areas, delivering on the most suitable options, which then makes further changes harder.

2.2 The Financial Picture for Partners

Looking back to the last plan, where we indicated that several partners were set fair as far as finance was concerned, the intervening 3 years has left us with the situation where all the partners have potential future issues with financial holes that need to be filled. It would seem unfair to pick out individual authorities as worst placed than others. Better to simply assume

that the financial environment, even with the delay to the worst of Government reductions being pushed back to 2025, with high inflation, cost of living pressures and limited ability to increase local taxation, will remain tough for all public bodies.

Inflation is leading to demands for pay increases for staff to help them bridge the gap. The 2022/3 settlement added significantly to the WRS salary bill and, with the private sector apparently willing to pay more for staff, the attractions of roles in the public sector may become more limited. The skills and knowledge of our staff are in demand in both the private sector and from other public bodies, so there is a risk that we will lose the best if better offers become more attractive. This probably applies to many local government professions, so increased salary pressures are likely to continue for the immediate future.

Against this picture of financial constraints, the current model WRS operating model makes offering individual savings difficult. Licensing services are based on full cost recovery and, since efficiencies have already been made in this area, further savings would necessitate a reduction in fees, which would be counterproductive for most partners. The automation project is likely to deliver efficiencies in licensing administration but re-investing these in licensing enforcement to promote a safer, more inclusive night-time economy which can potentially encourage growth, would probably make more sense than taking any limited savings.

The Technical Services team is the heart of our income generation machine. Any reductions in these areas would create a risk for the service's income generation capacity and therefore have an impact on the partners more broadly. The only area that could be considered is the non-statutory planning support being undertaken as this would free up resource that could be redirected into income generation. Having said this, most partners are clear that this support is essential for getting development right, particularly where this has the potential to build the local economy and, in the longer run lead to better local taxations yields with more households and more business rate potential. Hence, even this is probably not viable.

This would leave Community Environmental Health as the focus for any savings required. Currently each partner has the equivalent of somewhere between 3 and 4FTE discharging its Food Hygiene, Infectious Diseases, Health and Safety at Work, Statutory Nuisance, Private Water Supplies, Public Burials, and a range of other smaller functions within this team. This is a very small resource for the volume of work being undertaken. Partners would need to specify carefully what functions they might wish to stop. One area that could be ceased is the commissioned pest control service for people on benefits as again this is not statutory. Wyre Forest have recently come off the framework provision, but Worcester City have decided to come on board, so clearly their remains a desire to support people who may need such services. The WRS business model has enabled those partners wishing to take on such services, to benefit by doing so in an efficient and timely manner utilising the systems and contracts already in place.

To retain the flexibilities developed, the economies of scale and the ability to generate income, it will be important for partners to try to agree any changes to service delivery collectively, in order that a rational approach can be taken should service reductions become necessary. Should partners look at different aspects for reductions, the risk will be that this simply breaks the service model as the partners are unable to agree a vision for the future.

Workforce pressures across the public sector are huge currently. The aging workforce is an issue and the slimming down of services since 2010 has led to little or no investment in a new generation of professional officers in all the professions necessary for local authorities. This must be addressed in the coming years and WRS intends to utilise the developing apprenticeship schemes to deliver at least some new blood into the service going forward. Even though the service is shared, because of the way the Apprenticeship Levy is structured, the service can only access this via the staffing host Bromsgrove DC. We cannot access funds from the other partners in this way currently.

The budget picture at Appendix B demonstrates the pressures that the service will face. Increases in income generation will be essential to meet our financial requirements. Further invest to save roles may be necessary to achieve this as capacity is already at a premium and, whilst our staff are flexible and hard-working, there are only so many hours in the day that we can expect them to work.

3. Income Generation to meet the budget envelope 2023-26

3.1 Current Market for Local Authority Regulatory Services as a potential source of income generation

Nothing has happened since the last iteration of this plan to make it more likely that the private sector would be interested in running WRS as a unit separate from a package of other local authority functions. If anything, the fragility of private sector involvement, with the thinness of the margins available, has become more obvious. It has been clear for some time that the private sector will only take on regulatory services if it is bundled with a wider group of services for delivery. Partners would probably need to agree to bundle several core services with WRS across the county, such as the broad swathe often contained within an Environmental Services directorate to get any interest from the major out-sourcers.

The partners could consider entering this market in some way collectively to offer services to other local authorities. Public bodies can trade with one another with relative ease and avoiding some of the more expensive elements of procurement. In such circumstances, WRS could be part of a broader organisation or be well placed to support any commercial activity that partners choose to undertake. However, the demise of Shropshire's wholly owned company from which it purchased various services including regulatory ones should also be a salutary lesson to local authorities that the private sector is not the right option for all functions. Also, the fact that Publica, the wholly owned vehicle for West Oxfordshire District Council and a number of the Gloucestershire district authorities, has yet to look for work more widely might indicate limitations to this approach.

The sharing of services is a tried and trusted model for local government with Regulatory Services having a long history of using the model dating back into the 1960s. The shared arrangement of the 5 West Yorkshire Metropolitan Borough Councils is probably the longest lasting, having been established in 1986. Three unitary authorities in South Wales have had a fully shared regulatory service for some time now. A number of London Boroughs are using the model for Trading Standards. A number of the unitary authorities in Berkshire have built on the collaboration between Wokingham and West Berkshire for a range of regulatory activities so this now covers many of the Berkshire authorities. Devon and Somerset County Councils have been operating a shared Trading Standards service for some time now, with Torbay and Plymouth Unitary Councils subsequently joining them. Buckinghamshire Council and Surrey County Council have continued to operate their shared Trading Standards service successfully, even after Buckinghamshire has obtained unitary status. Eight of the district councils in Essex are about to enter discussions reminiscent of the conversations that were happening in Worcestershire under the WETT programme in 2009, albeit the involvement of Essex CC in this is not clear from what is said in the local government press and discussions appear to be in their very early stages.

Those authorities not considering these options, particularly district councils, continue to require experienced staffing resource that they struggle to retain themselves, mainly focused in specialist areas such as Air Quality, Contaminated Land and for the wider support of planning consultation. These are all areas where WRS has significant local and even national expertise. WRS is already providing cover activity for these services to several councils so is well placed to continue to bid for a range of opportunities should they arise. At the time of writing, WRS is carrying out work for other districts/organisations in the following functional areas:

- Dog warden services
- Air quality
- Industrial Pollution Control
- Contaminated Land
- Planning Consultation advice

- Gull control
- Private Water Supply sampling and risk assessment
- Database administration

The pandemic did cause a down-turn in the service's income; however, the service has lost few customers. Most have returned as we have come out of pandemic controls and work is returning to normal levels. During previous business plan

cycles, WRS reached the point where it is turning away work in these areas as its capacity was insufficient. An invest to save business case was made and Members agreed to the provision of an additional post within Technical Services with a view to this being funded by income within 2 years. This was achieved and it may be that further saleable capacity will be needed going forward to continue to build on this approach. The above options are the obvious areas for WRS to focus on in terms of contracted district council activity.

The original post 2016 Business Plan considered that bidding for district council grouped regulatory contracts would be at the heart of what WRS would look for. Members also agreed that the option for someone to join the partnership should also be an option rather than a purely contractual relationship, to ensure member engagement for that authority. Despite this, we have not been successful in attracting new partners or full-service contracts. We have engaged or attempted to engage with the districts in Warwickshire and Gloucestershire that are our near neighbours, but this has never been fruitful beyond the work we do for some of them currently. Given the current financial situation, we might expect some shift in their thinking, however, the devolution agenda in its current form seems likely to push 2-tier areas to consider wider intra-county cooperation rather than reaching out across administrative borders looking for help. It still seems strange that our near neighbours have not considered the WRS model as an option for their own areas, given its transferability and success here.

The County Council's decision to remain engaged with WRS by buying management capacity, support and other functions is welcome. The Trading Standards team's move to being part of Public Health shows recognition of their contribution to this agenda and the level of Public Health ring-fenced grant funding that supports the service also demonstrates this. This remains a positive for WRS income generation, especially in food as together the services can offer a comprehensive package of Primary Authority engagement. Officers will also continue to discuss the potential for County's re-engagement with the partnership more formally as this again would offer broader marketing capability for the shared service with both two tier and unitary councils. Our on-going engagement has led to WRS taking on petroleum licensing for delivery alongside the district's vapour recovery/ permitting provisions as well as the County Council's Safety at Sportsgrounds function.

3.2 Other Public Sector Income

The service will continue to look at the potential for grant money from other public bodies to deliver related work. Prepandemic, on-going austerity measures had limited the availability of funding from other public sector bodies and, currently there are limited areas for the service to access grants. This may widen in the future, and may include:

- Local Enterprise Partnerships
- The Police & Crime Commissioner
- Local Authority Public Health

The service needs to rebuild its links with a range of partners in the coming years, to re-establish bonds broken during the pandemic when workloads became so different. Our approach to regulation through the Better Business for All philosophy is essential in supporting sound economic growth within the county and we will strengthen our links with the Worcestershire LEP through our engagement with Worcestershire Business Central, our local Growth Hub and other economic development forums across the County. However, the significant reduction in funding for the LEP may mean it is unable to offer the kind of financial support for WRS projects that has previously been offered, so it is likely that our relationship with the LEP will be as a route to support business, not one that yields significant funding streams.

We have strong links into Public Health through our support for Trading Standards, which falls under the Director of Public Health. Again, the commitments already required for Public Health ring-fenced grant may limit the DPH's ability to support WRS activities, even when they feed into the public health agenda. Although we engage with both community safety and local policing, we have yet to develop formal links with the PCC's office. Previously, ensuring links into district community safety activity was seen as the best way to look for funded opportunities, and this may remain unchanged given the PCC's wider geographical remit covering Herefordshire, Shropshire and the Telford and Wrekin unitary councils.

Despite these issues, we will continue to bid for support for Health and Well-being project work, supplementing this with a small residue of specific grant income, as long as it is sustainable through cost recovery. There are several schemes like the Healthy Eating Award programme, suspended during Covid that can be refreshed and re-launched. The Triple 5 Award, which was being developed before the pandemic for businesses consistently achieving 4-star and 5-star food hygiene ratings will also incentivise better run businesses to maintain their standards to allow resource to be focused on poorer performing businesses. Hence, the right kind of health and well-being interventions can also provide benefits to statutory areas of work.

As we mentioned earlier, the Worcestershire Works Well programme run by the County Council's Public Health team is going to receive post-Covid re-vamp and we will try to continue to be engaged, although the scheme may seek a sole supplier, so we will have to wait and see what emerges.

Beyond the local, the service will revisit the application of our skill sets to other areas. Work on supporting permit applications to the Environment Agency is something that has been seen positively by several health authorities and the MOD facilities service. We even worked for the Gibraltar government in the past, so even international work may be within our ability to deliver.

3.3 Commercial income generation opportunities

The report commissioned by WRS through the County Council Research and Intelligence team showed that, whilst businesses do spend a significant amount of money with private consultants, most of this was in Health and Safety at Work which is already a well-serviced market. It is probably worth revisiting this piece of work given the time elapsed to see if there have been any changes to business's attitude to paying for advice from local regulators. Whilst the legal advice provided to WRS made it clear that there were risks associated with charging regimes where the advisor might, at some point, must become the enforcer with the same business, there are ways of overcoming these issues.

Business advice for District Council functions remains available free of charge for individual requests, however the service will continue to look to move suitable businesses into Primary Authority relationships where the potential demands are high. Training may be an area for consideration, particularly outside of Worcestershire, to avoid conflict of interest allegations. The service is currently looking at what accreditations may be needed to set up a training centre for several courses related to licensing and environmental health related activities. We know the market is already quite well served so this is only likely to be pursued if we can find a niche offer.

Pre-application advice for licensing is now offered with separation of functions so the person advising does not handle the application when it moves into the formal process. This has created a very small but steady stream of income. Pre-application advice for planning may also be an area that the service could develop alongside the current charging mechanisms used by the partners. Currently the service receives no part of the fee levied by planning colleagues although it can be required to contribute significantly to these processes. Clearly, we would not do anything that might damage the current process so any proposed changes would only be implemented following consultation with planning colleagues.

The service continues to expand its Primary Authority work as a means of recovering cost, but this does have some limitations, especially the fact that it can only be a full cost recovery operation. We became the first service to provide Primary Authority support in the Environmental Permitting area and our first two companies are very pleased with what they have bought into so far. Post-pandemic, we can now look to push this area of work as it is one of our strengths and there is limited overlap with other regulatory functions. However, it still needs to be recognised that, up and down the country, Primary Authority is only delivering income sufficient to support relatively small numbers of posts within services and it will never be a substitute for local authority funds. It should also be recognised the these more lucrative Primary Authority contracts are also the most challenging and problematic and carry the greatest reputational risk.

These factors have been recognised and, whilst the service will seek to develop paid for business advice as part of its income generation strategy, even with a wide range of business types being eligible to have a Primary Authority, it has been

11

recognised that this income stream will be limited and that the service must avoid any allegations of conflicts of interest in its dealings with businesses.

3.4 Income Targets

The table below outlines the annual turnover targets that need to be achieved to retain the current workforce capacity.

Year	Forecast Turnover Income Required
2022/23	£372,000*
2023/24	£524,000*
2024/25	£607,000**
2025/26	£687,000**

^{*}After partners agreed to fund known unavoidable pressures ** Assumes partners cover any additions bar salary increases.

For 2023/4 partners have agreed to fund the increases in costs of previously agreed additional posts, uplifts for increases in partner contributions for hosting and a salary increase of 2%. For 2024/5 and 2025/6, the quoted figures assume that partners at this stage only cover the uplifts in hosting and additional post costs. The salary uplifts for these two years are left out, hence the jump in income requirements for subsequent years. If none of these assumptions are made, the figure for 2024/5 is over £800,000 and by 2025/6, the income requirement to balance the books will be over £900,000.

Until 2020/21, because of the cash standstill budget, the service had to accommodate the costs of inflation, salary increases and incremental spinal point increases for officers. After this date, the speed of increases with pay awards and increased pension contributions meant this strategy could no longer be followed and partners were asked for increased contributions.

With inflation above 10% per annum and likely to stay high for a year or more, it is likely that these shocks to the system will continue, and partners will need to increase payments going forward to some extent. Whilst the service will seek to drive its income generation activities to achieve greater yields, this is unlikely to be able to cover all cost increases in the current climate. The bar chart below at figure 3 identifies the income streams currently identified and the proportion they have contributed in recent years.

Given the absence of leads turning into larger scale relationships, either through contract or partnership, we have decided to use the funding from the Business and Relationships Manager post to support the business in other ways. We are looking to recruit a part-time Communications Officer to work with the management team on both links to members locally but also for marketing what we do outside of the area. The addition of an Intelligence Researcher role to the Intelligence Unit will provide additional capacity to support work locally but also make our Intelligence Unit (with the help of the Trading Standards Intelligence Officer post too,) a saleable commodity at a time when the Food Standards Agency is about to embed intelligence-led operating into the Codes of Practice for Food Standards, Food Hygiene and Animal Feed. The service is already well ahead in this area and the additional capacity can provide paid-for support to help other authorities transition to the new approach.

For bigger pieces of contracted work, a risk assessment will continue to be undertaken, in terms of potential financial yields versus the levels of investment required upfront and the on-going costs of any contract. There may be other factors such as reputation that need to be accommodated in terms of risks of failure during the contract, or customer dissatisfaction arising from poor performance. Consideration will also need to be given for the potential for partnership and the impact this would have on both the baseline income/ performance of the service and the loss of income streams should a customer become a partner.

The service has always looked for full cost recovery being the norm for all of its contracts as there needs to be an element of financial return for the existing partners, which the service will utilise to maintain resilience within the service.

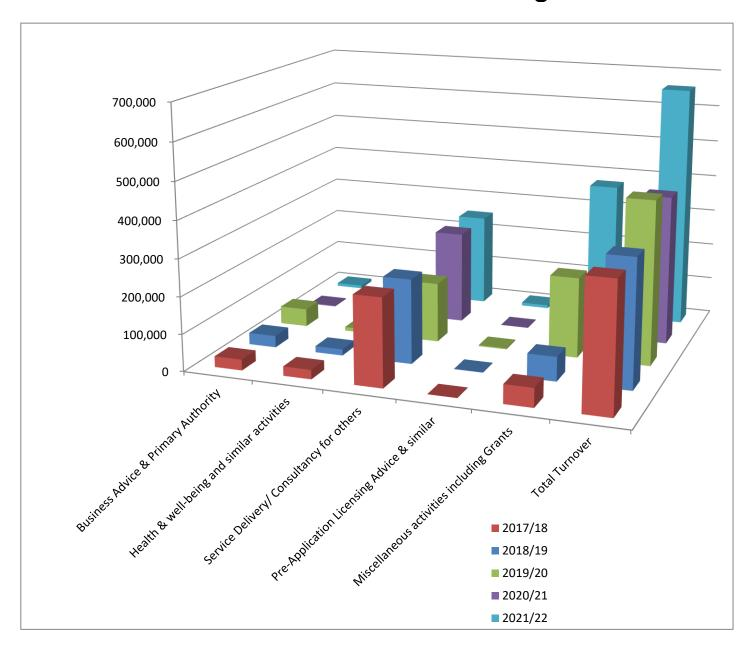


Figure 3: bar chart of income sources over time

3.5 Building on the WRS Platform

The option for widening the partnership under the right circumstances is one way of building on this successful model and the Management Team will work with officers from the WRS Joint Board to consider how this could work whilst seeking out potential interested authorities.

WRS's continued operation alongside our County Council Trading Standards colleagues has maintained the high standard of enforcement practices developed and honed when the service was part of the partnership. Whilst the subject matters being enforced by each of the teams in the organisations may be different, the ability to investigate crime, collate evidence, produce witness statements, and prepare an enforcement file is the same. These are crucial skills in adherence to our Enforcement Policy and in enabling a successful prosecution to achieve our vision, "That Worcestershire is a healthy, safe and fair place to live, where businesses can thrive".

In recent months, the team have been utilising the knowledge and skills we have in this area to support several of our partner authorities in relation to planning enforcement, initially with basic collation of evidence to assist the Planning Officer to make an informed decision in a timely manner, but later to address the significant backlog of casework had been created by COVID

related restrictions and, in some cases, historically by capacity and recruitment issues. This enabled significant progress with some very complex and difficult cases.

This clearly demonstrates that having enforcement functions under one roof can provide improvements in performance where skill set exist, and they are used with reasonable frequency. One of the issues in some fields is that officers struggle to maintain the knowledge and skill to discharge the enforcement elements of their functions, even assuming this forms part of the training they have undertaken. Partners can, therefore, be confident that building these into the WRS model can be a success. Functions previously mentioned as possibly benefiting from becoming part of the WRS platform have included:

- Enviro-crime and Fly-tipping
- Planning enforcement
- Private Sector Housing
- Building Control
- Emergency Planning
- Land Drainage

The current legal agreement allows partners to add functions to the delivery platform if funding arrangements are agreed. This could also create wider income generation activities for the service and provide partners with efficiency savings in those areas added.

4. Organisation & Performance

4.1 Introduction

As an intelligence-led service, WRS produces a Strategic Assessment every other year that reviews data from a wide range of sources to identify current trends and emerging threats in our key work areas. The work is undertaken by the WRS Intelligence team who will review all of the data and make recommendations to the management team on key strategic priorities and possible tactical responses that might maximise influence and outcomes. This leads directly into the development of the annual Service Plans that sit below this document.

With the proposed adoption of intelligence principles within the Food Standards Agency's Code of Practice, Environmental Health work programmes are likely to be influenced nationally by use of the intelligence sharing protocols as use of intelligence is embedded in day-to-day operations. We are at the forefront of exploring how the intelligence-led approach can lead to better use of resources following on from its development for the delivery of Trading Standards and Animal Health activity some time ago. This approach will continue to be particularly relevant to try and develop preventive activities to help reduce demand on the service.

4.2 Core Level of Service.

Given the current and foreseeable financial pressures that local government will face for the period of this plan, it is worth reiterating what has been said previously about minimum service levels. In previous plans we have explained why the current professional officer cohort across the teams represents the minimum to deliver what is reasonably expected by customer, businesses, and members. The only exception to this is the areas where significant income is generated, however, we have also explained that this work does subsidise what the partners would otherwise need to put in to achieve their desired service levels. The table below compares the current staffing cohort against the functions identified in the previous plans for Environmental Health.

Functional Areas	Estimated minimum required for core work	Current staff compliment allocated below Senior Practitioner level
Food Hygiene and Food Safety/ Infectious Diseases Health and Safety at Work Statutory nuisances and other	18.5 staff, mix of EHO and Technical Officer grades	18.4 FTE in Community Environmental Health Team
Technical Pollution	8.9 staff, mix of EHO, Technical Officer grades and a Technical Support Officer	8.9 FTE including invest to save post delivering this in Technical Pollution team as well as work outside the service in 5 other council areas.
Dog Warden Service	3 Dog Wardens	3FTE delivering services across the 6 partner districts plus 4 other districts outside Worcestershire.

This level was being set by identifying the minimum common level of service required and considering any other significant efficiency that could be delivered. The additional resource in Technical Services is supported as an "invest to save" post to increase our ability to generate income. This post has delivered a positive contribution to income generation since its inception. Our three dog wardens continue to deliver for the whole of Worcestershire, Birmingham City out of hours and three districts in Gloucestershire, plus other work so any change in numbers here would be a disbenefit to partners.

4.4 Licensing

Licensing regimes must operate on a cost recovery basis so, as such, are not subject to the same financial pressures as other elements of regulation. However, WRS has sought to increase the efficiency of the licensing processes and it will continue to do this going forward. We have tried to adopt common approaches where possible, across the 6 districts, to streamline processes and, in many areas, particularly around alcohol and gambling, policies are relatively similar already. The new animal activity regime is fully delegated to officers for decision making. The taxi regimes continue to be an area of relative diversity but over time and with the introduction of national standards, we should start to see these become more aligned. The adoption of on-line application processes feeding directly into the Uniform back-office during the early part of 2023/4, will further support efficiency.

Following implementation of the on-line processes, the team manager will look at reviewing how the service operates, to see whether improvements in activities and outcomes can be achieved. Post-pandemic, there is a demand for some quarters for an increased enforcement presence, particularly out of normal working hours, so this will be considered as part of this review. The decision in the Westminster case, which allows a reasonable amount of fee money to be allocated to compliance activities, means that savings can be re-invested in a better compliance regime for partners.

4.5 Cost

The service is already at a point where the partner's total contributions do not cover the cost of maintaining the staffing cohort within the service. This is achieved by income generation and, as has already been indicated, the figure necessary to maintain the current staffing levels is growing with things like salary and pension pressures. Even accepting that two or three FTE could be shaved off the staffing compliment if the 6 partners were to only want the minimum required to deliver their own work at minimum levels, this saving is far exceeded by the income generated by these posts, so it is safe to say that it is income generation that is enabling the partners to operate above the minimum levels required.

4.6 Performance

There are no national indicators anymore, making it difficult for members to benchmark the performance of their service against others. Even CIPFA stopped their collection of statistics on regulatory functions in 2015/16 meaning there are no national comparators for these functions at all beyond what the professional bodies collect from willing volunteers. Since 2018/19 the Association of Chief Trading Standards Officer's Impacts and Outcomes Framework for Trading Standards, a voluntary scheme developed to highlight the impact of local services nationally, as well as providing a set of indicators to demonstrate the value added by services locally. No similar schemes have yet been developed for Licensing or Environmental Health.

The service has operated to a suite of outcome style measures more or less since its inception, which address key areas of member concern. The outcome measures are supplemented with activity data to provide members with reassurance that the service is addressing relevant issues in their areas. The table of PIs for 2023 onwards are outlined in Appendix D. These were developed in consultation with both Management Board and members of the Joint Committee in October 2015 and subject to further consultation with the Board members in October 2019. At the last review members felt that these remained suitable and sufficient for them to be confident in what was being delivered on their behalf.

5. Workforce and workforce planning

5.1 Current Workforce

A structure chart appears as Appendix A. It retains the Trading Standards functions as these are managed under contract. As part of the last business plan, we indicated that we would experiment with 4 FTE as the management team in WRS, to see if this was viable. Having come through the pandemic period, we now know that this is as lean as it could be given the current demands made by the six partners and those other authorities we have as customers. This is far below the 11 envisaged in the original structure used to integrate all the previous operational units (Head of Service, 3 Business Managers and 7 Operational Unit Managers,) and relies on the competence of our Principal Officer cohort to be both first line supervisors and experts in the specific fields that we require of them.

On 1st April 2023, the service will have lost all its Covid related posts, and the workforce establishment will have approximately 69FTE. Of this, 2.5FTE are supported with funding whose calculation is different from the main bulk of WRS funding. These posts cover things like gull control for Worcester City, animal activity licensing (as demand bears no resemblance to the current funding formula,) and an invest to save post for income generation. We also have a number of posts currently funded through income for:

- Piloting planning enforcement on the WRS platform for Redditch and Bromsgrove (3.3FTE)
- Support Home for Ukraine in Redditch, Bromsgrove, Wychavon and Malvern (2.8FTE)

In a number of areas, the service has officers with a regional and national profile who are highly regarded technical experts in their respective fields. This enables WRS to deliver high quality, high value services and to do work for others. Again, losing these key individuals could have a serious impact on the service's ability to deliver, especially in relation to income generation.

5.2 Staff Retention

Managers have identified that staff are critical for the on-going high-performance of WRS and giving the best potential for income generation. Being able to continue to offer opportunities for professional development, our agile working arrangements and the ability to engage with the wider professional environment will help to retain people. Managers will continue to support those willing and able to perform on the bigger stage, marketing the service and its achievements at a regional and national level. Those coming into WRS from other local authorities see how heavy their workloads are but revel in the positive atmosphere and relish the challenges offered by our innovative approach to delivery. They welcome the ability to use their broad skill base on a day-to-day basis enabling them to give of their best.

5.3 Staff Development and succession planning

It remains crucial that the service retains a reasonable training budget, both to ensure the competency of existing staff but also to ensure that we can develop staff for the future. The age profile of the workforce is quickly becoming critical, with recent work with the host authority showing risks with individuals in positions where their skills and knowledge are key, but also the overall age profile being biased towards those over 40 and a significant proportion over 50. With current financial constraints, addressing this is not easy.

The service engaged its first apprentice in Licensing in April 2015. The main Apprenticeship route currently available for local authorities remains the Regulatory Compliance apprenticeship, which is now well established. Whilst this is probably sufficient, along with existing elements of training to fulfil our needs in Licensing, it only gives a first set of steps into the qualification regimes of the other regulatory professions. Trading Standards South-East, the partnership for councils in that region has just had a level 6 Apprenticeship programme approved for Trading Standards, that should be available for an initial cohort of students UK-wide in 2023. They are now in discussion with the Chartered Trading Standards Institute (CTSI,) to ensure the qualification can be matched easily against CTSI's professional qualification framework to minimise the need

for further work. Unfortunately, we don't appear to be progressing in the same way with Environmental Health and, some of our Technical Services roles don't meet the traditional EHO requirements, so alternatives are being investigated.

The need to focus on income generation clearly remains and, historically there has been some emphasis on developing the commercial acumen of staff. The steps previously taken will be built upon in order that staff can recognise commercial opportunities when they arise. Many staff now understand the value of what the know and do and can see the positives from obtaining some support for the service in this way.

5.4 Staff Appraisal

The service continues to follow the standard pattern of Personal and Professional Development Reviews on an annual basis, with a 6-monthly update, to ensure staff are competent. The new computer and performance management systems enable managers to review the performance of their staff in more detail, allowing individual performance to be scrutinised and assessed. Managers can now see who their best performers are and identify those needing additional support and improvement.

Going forward this will continue to improve performance at both individual and service level, albeit resources are already at a premium. Finding a route to enable managers to draw performance information themselves without having to rely on either the Database Administrator or the Intelligence Officer are key to making this more efficient.

6. Evolution of the Business Model & Risk

The basic premise of the service model since 2016 has been for the service to seek wider business opportunities with other local authorities, either through contracts for small areas of service where WRS is well placed due to its economies of scale, or by offering full engagement with environmental health and or licensing services by way of contract or membership of the partnership. The service has done well on the former due to its reputation in the areas around air quality, contaminated land, and environmental permitting. Other areas like private water supplies have also been helpful for existing customers. Having a strong working relationship with the County Council has also enabled us to maintain the income stream from managing Trading Standards, although our preferred outcome of the service returning to the partnership has not been achieved, and it has allowed us to offer the role of a trusted partner to deliver Safety at Sportsgrounds and Petroleum licensing.

Our Fee-Earner model has stood us in good stead for this purpose for more than 6 years now and, whilst it was resource intensive to create with the support of the Host's Finance Officer, it has allowed us to model changes in our own structures and how these would impact financially, as well as allowing us to accurately calculate the cost of jobs, which can then lead to maximised legitimate cost recovery. We have even devised cost models for the potential of additional partners joining the service to help us calculate what kind of benefits might accrue against the implications for further sharing of delivery.

Where we have not been successful is in attracting new partners or full-service contracts. Although we have engaged or attempted to engage with the districts in Warwickshire and Gloucestershire that are our near neighbours, this has never been fruitful beyond the work we do for some of them currently. Given the current financial situation, we might expect some shift in thinking, however, the devolution agenda in its current form seems likely to push 2-tier areas to consider wider intra-county co-operation rather than reaching out across administrative borders looking for help. It still seems strange that our near neighbours have not considered the WRS model as an option for their own areas given the transferability of the model and its success here.

Hence, the focus for income generation will continue to be on those contractual arrangements that deliver the things we are good at, to those who struggle to maintain the necessary expertise. We have sought to build on these skills and looked to use them creatively outside of enforcement in areas like making permit applications to the Environment Agency for hospital trusts and supporting MOD Facilities with their moves to compliance with the medium sized combustion plant directive for their sites. These have helped to establish the service's credentials in these areas but sadly we have been unable to build on our successes.

The Government's current thinking on regulatory divergence from the EU is something also that we need to consider, given we have built our expertise on regimes derived from EU Directives. Government has yet to announce what a UK based replacement will look like and how wide its applicability will be. If a similar regime is retained, there remains scope for us to work more widely in this area as we will need to fully understand the implications for our enforcement role. We will develop our expertise, and this may be of interest to both businesses and to even more local authorities if the current pressures lead to further shrinkage in EH services. The greater risk is if these forms of regime are abandoned, leaving few if any regulations to control these kinds of business activities. Legislation is making its way through the house to introduce a sunset clause for all EU derived legislation at the end of 2023. We hope this does not impact our regimes adversely.

The new legal agreement requires that the service continue to develop its time recording protocols and approach to the point where there was the possibility of moving to a charging model based on demand addressed rather than the historic investment levels. Whilst there may be logic in this approach there are also risks in creating the potential for a situation where some partners are winners and losers.

It is in the nature of any partnership that a certain quid pro quo is accepted. The simple fact is that the big issues could hit any of the partners at any time and, with current levels of investment, an individual authority would struggle to respond to large scale pollution or nuisance issues or a large-scale food or health and safety incident. These can only be dealt with under the current model because of the economies of scale achieved. Sharing the risks of these incidents may be more palatable than achieving a more accurate allocation of cost based on demand, which will only deliver small changes in payment but risk more serious damage to relationships.

Rather than focus on this level of financial detail for current functions, we will continue to urge partners to consider additional functions for discharge upon the WRS footprint. Our work with several partners on planning enforcement has demonstrated that having the function discharged by a service that understands the basic principle of law enforcement can deliver benefits to service quality and to pace of achieving outcomes. Asking officers whose training for their professional roles does not including law enforcement is difficult, particularly if the exercise of these powers, compliance with PACE, CPIA and other aspects of the control regime are only addressed occasionally. Far better to place this work with people whose day job is taking statements, gathering evidence to the criminal standard, and preparing reports to submit to legal, and having those officers operating within part of the organisation set up to support these activities.

We have said elsewhere in this plan and in previous ones that there are several obvious potential areas to consider adding to the platform. Deciding on hand-over points between the relevant professionals and those who will enforce is probably the hardest part in any of these areas although with several this is not the case as the whole function could transfer easily. There are existing partnership arrangements on a north/ south basis like Building Control and Land Drainage, which have a regulatory background and could function well within the partnership. There may be other functions like Community Safety or Emergency Planning that either link into wider policing or emergency response/ preparedness, whose ethos would sit well in the partnership even though their deliver elements are not formally linked to regulation. Given the likely position of all local authorities in future years, we would urge partners to consider all options for functions that may benefit.

Beyond this, the main risks faced by the service going forward will be:

- Risk to sustainability of the service if partners cannot maintain core funding with the potential return of austerity,
- Achieving income targets where non-partner local authorities may be reticent about outsourced delivery in these
 areas and prefer to develop new partnerships along WRS lines with their neighbours
- Retaining our highest quality staff and maintaining the range of competences necessary across the very broad range of functions required
- Changes to partner specifications for service fail to meet customer expectations of what should be offered
 creating a risk for the service's reputation with both customers and some elected members

The existing service risk register is attached as Appendix C.

Appendices:

A: Current WRS structure

B: 3 year budgets

C: Risk Register

D: Performance Indicators

Appendix A: STRUCTURE at 1st April **Head of Regulatory Services** 2023 Simon Wilkes **Licensing and Support Services Intelligence Unit Team Manager Community EH and Trading Technical Services Manager Standards Manager** Manager **Mark Cox David Mellors** 01562-738023 Kiran Lahel Bi-annual production of strategic assessment Quarterly production of **Community Environmental Trading Standards & Animal** Technical Services **Licensing and Support Tactical Assessment** Health Health functions Production of Target and **Functions** Dog Warden Service Problem profiles as All Licensing Functions other **Subsidised Domestic** needed Pest Control than general enforcement and Intelligence development Food (Safety) **Sewer Baiting** Metrology (weights and includes taxi licensing Health and Safety at on emerging threats measures) Contaminated Land enforcement work Food (Labelling & Air Quality Infectious Diseases Composition) **Planning Consultations Food Poisoning** Page Fair Trading (Prices/ IPPC Accident Investigation Service First Contacts Descriptions/ Claims on Environmental Street Trading Performance Monitoring Permitting products or services) **Private Water Supplies** Training and **Product Safety** Management of Gull Nuisances Development **Underage Sales Control Contract** Drainage, Communications **Doorstep Crime** IT Support & Data Public Administrative Support Control **Internet Crime Burials/Exhumations** Finance Counterfeiting of Service Frontline Staff Alcohol Licensing Public products Enforcement Information/Registers Illicit Tobacco Health and Wellbeing Rogue Trading and Legal Admin Scams Civil Enforcement for persistent poor conduct of businesses Animal Health and Welfare Notifiable Animal Disease responses **Animal By-Products** Environmental

Packaging & Labelling

Appendix B: WORCESTERSHIRE REGULATORY SERVICES BUDGET 2023/4 to 2025/6

Account description	Budget	Budget	Budget	
	2023 / 2024	2024 / 2025	2025 / 2026	
	£000's	£000's	£000's	
Employees				
Monthly salaries	3,364	3,449	3,531	
Training for professional qualifications	0	0	0	
Medical fees (employees')	2	2	2	
Employers' liability insurance	25	25	25	
Employees' professional subscriptions	2	2	2	
Sub-Total - Employees	3,393	3,478	3,560	
†Bremises				
Rents	70	70	70	
Room hire	2	2	2	
Trade Waste	1	1	1	
Sub-Total - Premises	73	73	73	
Transport				
Vehicle repairs/maint'ce	3	3	3	
Diesel fuel	8	8	8	
Licences	1	1	1 (
Contract hire of vehicles	4	4	4	
Vehicle insurances	5	5	5	
Van Lease	9	9	9	
Fares & Car Parking	5	5	5	
Car allowances	58	58	58	
Sub-Total - Transport	93	93	93	

Supplies & Service			
Equipment - purchase/maintenance/rental	30	30	30
Materials	9	9	9
Clothing, uniforms & laundry	2	2	2
Training fees	23	23	23
General insurances	19	19	19
Printing and stationery	17	17	17
Books and publications	2	2	2
Postage/packaging	11	11	11
ICT	67	67	67
Telephones	21	21	21
Taxi Tests	22	22	22
CRB Checks (taxi)	26	26	26
Support service recharges	118	121	123
Support service recharges - ICT	67	67	67
Sub-Total - Supplies & Service	433	435	438
Contractors			
©Consultants / Contractors' fees/charges/SLA's	269	234	234
Advertising (general)	5	5	5
Grants and subscriptions	13	13	13
Marketing/promotion/publicity	287	252	252
Sub-Total - Contractors			
Income	-524	-529	-534
Grants / Primary Authority / Food Training / Contaminated Land / Stray Dogs / Ad Hoc			Ġ
Sub-Total - Income	-524	-529	-534
Income			•
From partners for Technical Officers	-143	-110	-112

Funding from Worcs City Council for Pest Control	-8	-8	-8
Funding from partners for Increase in Rent	-11	-11	-11
Funding from partners for Increase in ICT	-8	-8	-8
Funding from partners for Increase in Hosting Charges	-9	-9	-11
Sub-Total - Income	-177	-147	-151
Additional Income Income to be found due to unavoidable salary pressures Sub-Total - Income	-82	-160	-235
DISTRICT PARTNERSHIP BUDGET	3,494	3,494	3,495
O-21 Partner Percentages Promsgrove District Council Malvern Hills District Council Redditch Borough Council Worcester City Council Wychavon District Council Wyre Forest District Council Total	14.52% 13.00% 17.49% 16.72% 23.19% 15.08%		

Additional costs for posts for new or additional activities will be allocated using this formula unless the work is requested by either one partner or a group of partners, in which case the relevant partners will agree a formula for cost allocation.

The table below covers off the additional payments that are likely to flow from the current allocations of additional funding for the additional Technical Officer capacity required for several pieces of work and to cover the salary and pension pressures going forward.

	Budget	Contribution Pest Control	Contribution Technical Officers	Partner Contribution	Contribution Increase in Rent, ICT & Hosting Charges	Unavoidable Salary Pressures	Total Partner Contribution
	2023 / 2024	2023 / 2024	2023 / 2024	2023 / 2024	2023 / 2024	2023 / 2024	2023 / 2024
Budget 2023 / 24	£000's	£000's	£000's	£000's	£000's	£000's	£000's
Bromsgrove District Council	508		12	521	4	12	537
Malvern Hills District Council	455		18	473	3	11	487
Redditch Borough Council	613		8	621	5	14	640
Worcester City Council	578	8	75	660	4	14	678
Wychavon District Council	812		19	831	6	19	856
Wyre Forest District Council	528		11	539	4	12	555
Total	3,494	8	143	3,644	27	82	3,753
Page 48	Budget	Contribution Pest Control	Contribution Technical Officers	Partner Contribution	Contribution Increase in Rent, ICT & Hosting Charges	Unavoidable Salary Pressures	Total Partner Contribution
	2024 / 2025	2024 / 2025	2024 / 2025	2024 / 2025	2024 / 2025	2024 / 2025	2024 / 2025
Budget 2024 / 25	£000's	£000's	£000's	£000's	£000's	£000's	£000's
Bromsgrove District Council	508		13	521	4	23	548
Malvern Hills District Council	455		18	473	4	21	498
Redditch Borough Council	613		9	621	5	28	654
Worcester City Council	578	8	40	625	5	27	657
Wychavon District Council	812		20	832	7	37	876
Wyre Forest District Council	528		11	539	4	24	567
Total	3,494	8	110	3,611	29	160	3,800

\triangleright	
Ó	
<u>0</u>	
\supset	
da	
<u> </u>	
<u>e</u>	
\supset	
ന	

Budget	Contribution Pest Control	Contribution Technical Officers	Partner Contribution	Contribution Increase in Rent, ICT & Hosting Charges	Unavoidable Salary Pressures	Total Partner Contribution
2025 / 2026	2025 / 2026	2025 / 2026	2025 / 2026	2025 / 2026	2025 / 2026	2025 / 2026
£000's	£000's	£000's	£000's	£000's	£000's	£000's
508		13	521	5	34	560
455		18	473	4	31	508
613		9	621	6	41	668
578	8	40	625	5	40	670
812		20	832	7	54	894
528		11	539	5	35	579
3,494	8	112	3,613	31	235	3,879
	2025 / 2026 £000's 508 455 613 578 812 528	Pest Control 2025 / 2026 2025 / 2026 2000's 508 455 613 578 8 812 528	Pest Control Technical Officers 2025 / 2026 2025 / 2026 2025 / 2026 £000's £000's £000's 508 13 455 18 613 9 578 8 40 812 20 528 11	Pest Control Technical Officers Contribution 2025 / 2026 2025 / 2026 2025 / 2026 2025 / 2026 £000's £000's £000's £000's 508 13 521 455 18 473 613 9 621 578 8 40 625 812 20 832 528 11 539	Pest Control Technical Officers Contribution Increase in Rent, ICT & Hosting Charges	Pest Control Technical Officers Contribution Increase in Rent, ICT & Hosting Charges

Appendix C: Risk Register 2023/4

				Cur	rent Positio	n	
	Risk Description		When is this likely to happen	Likelihood	Impact	Matrix RAG Status	Control measures
	Loss of Data through IT failures	Disruption to Service Provision. Inability to produce records and data.	On-going	Low	High	Green	Wyre Forest ICT has effective processes and business continuity plans in place. WFDC upgraded relevant systems including Windows. The service moved to Office 365 during 2021/22, which provides better access to a range of provisions including Microsoft Teams and Power BI.
, ago o	Issues with the WRS database system	Impact on work planning. Self-help may not enable savings required Hidden costs with add-on features	On-going	Low	High	Amber	Current contract due to be re-negotiated in February 2023. Work has commenced on negotiating new contract. The cost of moving systems is prohibitive currently and, whilst the system has its faults, it provides the necessary functionality and will allow the enablement of data transfer from electronic forms.
,	Effective and efficient Business Continuity arrangements in place	Disruption to service if e.g., Major Power failures or other reasons that access to Wyre Forest House is not possible.	On-going	Very Low	Medium	Amber	The pandemic has shown that we were well prepared for the need to maximise working from home and now all staff, including some previously regarded as office based can do this. Touchdown stations remain available in partner council locations. WRS Managers do need to redraft contingency plans in the event of a prolonged IT failure or cyber-attack that will allow services to be maintained. Existing BC Plans need updating and reviewing.
	Maintain our capacity to achieve service delivery	Disruption to service e.g., Major staff sickness (e.g., flu pandemic) or Unable to recruit or retain suitably qualified staff.	On-going	Low	Medium	Amber	The pandemic response has shown that the service was well-placed to respond to what was required Consultants are available to provide short term cover and, whilst this worked well in peacetime to cover peak demand periods, the pandemic has revealed the

						limits to this type of capacity. These pressures will only be resolved in the longer term by local and central government investing in additional capacity and additional training to bring more people into the regulatory professions.
						Having taken on contracts with additional authorities the demand has increased, and neighbouring authorities have lost the ability to assist with some technical specialisms. This is the double-edged sword of effectively operating as a centre of excellence. Whilst we have good resource of our own, in event of an issue, there are limits to who we can ask for help.
						Regional and sub-regional groups are in place so can provide shared resources for local authorities if required.
Page 51						Effective training and development processes are in place to ensure recruitment and retention of staff. There is increased training budget pressure, reduced technical knowledge in neighbouring authorities and increased importance in maintaining heightened skills for contractual obligations and commercial edge.
						Regular inventory and maintenance of equipment is undertaken. In the future, budget for replace may be an issue but would be a relatively small amount for partners to share.
Pest contractors cease operations.	Disruption to service. Negative media coverage. Increased public health risks	On-going	Low	High	Green	The Pest control framework contract has multiple pest control suppliers so the loss of one allows work to be moved to the others. This should limit or eliminate risk, although the unlikely loss of multiple companies might create capacity issues.

Effective and arrangement	efficient contract for dog control	Disruption to service if no kennels available. Negative media coverage. Increased public health risks	On-going	Low	High	Amber	The Out of Hours and Kennelling contracts were retendered to enhance the existing arrangements and provide resilience however there are increases in numbers of stray dogs, dog disease and contracts are restricted by geographical location. Retendering for additional kennels remains difficult and consideration may be given to creating our own capacity.
Hosting suppo necessary fina support to ens management		Efficiency of management reduced; staffing issues remain unaddressed, and performance suffers	On-going	Low	High	Amber	Issues with the new BDC finance system have mainly been resolved, however some workarounds remain in place due to some unforeseen issues. Development of a self serve recruitment platform has improved recruitment systems.
be under grea	partners continue to at financial pressure sider alternatives to p to deliver their	Creates reputational issues for remaining partners and increases the need to manage overheads. Difficulties in delivering highly varied levels of service	On-going	Medium	High	Amber	New legal agreement limits variations in contribution before partners must move to contractual relationship but this is quite high before it kicks in (20%.) Leanness of organisation minimises overheads and focuses resource at the front line. Growth strategy should generate income to support partners in the future but there are limits to this without additional capacity being added to the system. Invest to save capacity has been committed by partners to see if this achieves the necessary outcomes but even this is now fully occupied.
	gements in place in aining legal advice g legislative	Loss of cases is costly and damages reputation.	On-going	Low	Medium	Green	Continued close working with BDC legal team and other partners who don't use BDC for advocacy. Technical and legal training days for staff. Difficulty in keeping informed of Case Law developments. Membership and attendance of Officer Technical Groups outside the County does assist.
Service provis Government r	sion complies with requirements	Adverse comments following audits e.g., FSA	On-going	Low	High	Amber	Limited detail of what is required for statutory minima can make decision making difficult around what is required in law as a minimum.

30

	Intervention by Government bodies i.e., FSA, whilst highly unlikely, is damaging to reputation.					The LGA is clearly aware of impact of budget reductions on regulation and has made it clear Government cannot expect what it had previously. Fewer interventions/ audits by government. The Service has developed systems that follow the principles of the requirements of bodies like FSA so can show some level of compliance, but service isn't operating to the letter of the current Code. The Code is however currently going through major changes and likely to move to a point where it is closer to the WRS model of operation. Environmental reporting for Local Air Quality Management, Pollution Prevention and Control and Private Water Supply Inspection reports to Defra and DWI have received positive responses with no issues of concern raised by these bodies.
wFailure to deliver external contract work at the level expected by the pusiness or local authority with whom we have the contract	Damage to reputation, loss of future income streams, financial impact of paying damages Loss of key staff or skills	On-going	Low	High	Green	Ensure contract negotiations are clear on performance criteria and these are clearly recorded in the final documentation. Monthly reviews against performance criteria. Select staff to ensure competence of those undertaking work outside Worcestershire. Maintain strong links with the customer's monitoring staff. Intervene early with corrective action. Ensure contingency plans in place if key staff leave to enable contract delivery, to include contractors, staff development and apprenticeship

Appendix D; Table of Performance Indicators

	Measure	Reporting Frequency	Background
1	% of service requests where resolution is achieved to customers satisfaction	Quarterly	Based on questionnaires send out to a significant number of members of the public who use the service.
2	% of service requests where resolution is achieved to business satisfaction	Quarterly	Based on questionnaires send out to a significant number of businesses inspected or otherwise contacted by the service.
3	% food businesses broadly compliant at first assessment/ inspection	Annually	Based on the proportion of businesses meeting the key purpose from a regulatory perspective i.e. food businesses produce safe food.
Page 54 5	% of food businesses scoring 0,1 or 2 at 1st April each year	Annually	Based on proportion of businesses scoring 1-2 star on a national Food Hygiene Rating Scheme assessment (2 stars and below is deemed to be at risk of not producing safe food.)
5	% of drivers licence renewal applications issued within 5 working days.	6-monthly	Based on the proportion of drivers licence renewals issued within 5 working days of receipt of application.
6	% of vehicles found to be defective whilst in service	6-monthly	Percentage of vehicles stopped during enforcement exercises or identified on routine garage tests that are required to be removed from service for remedial work before being allowed to carry on operating.
7	% of service requests where customer indicates they feel better equipped to deal with issues themselves in future	Quarterly	Based on questionnaires send out to a significant number of members of the public and businesses who have used the service.

8	Review of register of complaints and compliments	Quarterly	All are recorded Increasing compliments/ Reduced complaints		
9	Staff sickness absence at public sector average or better	Quarterly	Sickness recorded using host processes. Public sector average 8.75 or better		
10	% of staff who enjoy working for WRS	Annually	Taken from the staff survey.		
11	% of licensed businesses subject to allegations of not upholding the 4 licensing objectives	6-monthly	Indicator, linked to Crime & Disorder agenda, looking at performance of premises license holders and control on their activity.		
12	Rate of noise complaint per 1000 head of population	6-monthly	Place indicator, potential link to quality of life and health and well-being.		
₽age 55	Total income	6-monthly	Expressed as a % of district base revenue budget (16/17 onwards)		
55 14	Cost of regulatory services per head of population	Annually	Will be total spend divided by the total population, based on the most recent mid-year estimate available at the time of publication. NB: Calculation will offset income against revenue budget to account for external income sources		

This page is intentionally left blank

Worcestershire Regulatory Services


Supporting and protecting you

WRS Board

Date: 29th June 2023

Worcestershire Regulatory Services Service Plan 2023/24

Recommendations	Α			/					
				@					
			A						
Report	Α	1				@	A		
								3	@
	A 2		@						
					Α				
	Α								
			/2@						@
				٨					
	@			A				Α	
		@							
		@							
			Dogo 57						



Sustainability

@ A 2 **Contact Points Background Papers** @

WRS Board - 29th June 2023

Page No.



Worcestershire Regulatory Services

Supporting and protecting you

Service Plan 2023/24

Page 62

Agenda Item 7

Worcestershire Regulatory Services Vision

"That Worcestershire is a healthy, safe and fair place to live, where businesses can thrive"

CONTENTS

	Page Number			
Executive Summary	3			
Introduction	4			
Strategic Assessment and Priorities	5			
Purposes	8			
Finance	8			
Audit Arrangements	8			
Activities and Outcomes	9			
Food delivery	13			
Performance Reporting	14			
Structure	14			
Training and Development	15			
Business Continuity	16			
Local Enterprise Partnerships	17			
တ် Other Partnerships	17			
Consultation/Engagement	18			
Governance & Risk	19			
Appendix A Structure Chart	20			
Appendix B Operating Environment PESTELO assessment	21			
Appendix C Regulatory Services Budget Table 2021/2022	28			
Appendix D Performance Measures Relating to Outcomes	33			
Appendix E Risk Register				

EXECUTIVE SUMMARY

The plan broadly follows previous years, outlining how the service will operate over the following 12 months to deliver on both national and local priorities, some of which are highlighted in the plan, and indicating at a high-level what activities the service will carry out to achieve or address those priorities and how success will be measured. The Service will enter 2023/24 with a total agreed budget from the district partners of £3.753M made up of a base budget of £3.494M plus additional costs for various additional posts, increases in pay and hosting support charges. This includes a budgetary uplift to cover the pay increase on each spinal point, the cost of increased pension contributions by the employer and increases for hosting costs reflected by the large inflationary pressures faced.

Plans for 2023/24 are based on the most recent Strategic Assessment for the service, which identifies several cross-cutting priorities. These feature a number of areas that create the most issues for us and our partners. Addressing these via relevant control strategies will be an important modification to the way we have worked previously, allowing all relevant elements of the service to focus on problem solving and work with partners, including the Trading Standards team to address them. Uncertainty over what the world will look like pot-Covid has been replaced by concerns over what the economy will look like as inflation continues to create pressures driven by a range of international issues including the war in Ukraine. Government has provided a financial settlement for the next two years that the District Councils network and others in the sector say will still mean local authorities making difficult decisions on service provisions, so the financial uncertainty that local government has faced since before the pandemic will continue for the foreseeable future.

The service will also continue to pursue work for other local authorities. We have already been successful with one or two new contracts and have retained the dog related contract with the north Gloucestershire districts. It will be interesting to see whether the focus of devolution on county footprints and the focus on these geographies of the wider "Levelling Up" approach will lead to fewer bodies looking beyond such boundaries for support. So far, many of the remaining 2-tier areas do not appear to have shown an interest in the agenda, so currently there is limited risk from this.

In making decisions regarding service delivery, the service will continue to risk assess what it does considering the economic impacts and impacts on health and well-being. Whilst risk will remain a key criterion against which we deploy resources, intelligence will be a major contributor, especially in relation to issues which cut across our teams. By gathering data and understanding issues, rather than simply rushing out to deal with problems, we will focus resources on where they deliver the best outcomes, with better long-term solutions. This was a key part of our response to the pandemic and will remain at the heart of service delivery moving forward.

Simon Wilkes Head of Worcestershire Regulatory Services Peter Carpenter
Interim Executive Director of Resources Bromsgrove District and Redditch Borough Councils

1. INTRODUCTION

This is the thirteenth formal annual service plan to be produced by Worcestershire Regulatory Services and follows a similar format to the previous plans with an Executive Summary and details in appendices that follow on from the main commentary. The financial information covers the three-year accounting period 2023/24, 2024/25, and 2025/26 however the operational detail reflects the planned activities that the service will undertake in 2023/24.

2022/23 was another very busy year for WRS. It is the first for some time, where workloads have really felt like the influence of the pandemic was fully waning and we were moving into the realities of our business-as-usual work. In the early part of the year, we continued to have some limited commitments and, throughout the year we have had to have capacity available to support the Local Outbreak Response Team in case of a surge in cases. However, beyond this much service activity has been reflective of pre-pandemic activities, with the usual forms of demand being addressed.

Work from our usual local authority customers began to come in again, albeit still at a slightly reduced level, but income began to grow back toward pre-pandemic levels. A number of our Primary Authority relationships that had been semi-dormant during the most stringent of pandemic controls began to come to life as businesses responded to the re-opening of the economy. It looks like all our Primary Authority business have survived the pandemic and we hope to re-build our close working relationships with them during the coming 12 months.

It is probably too early to say whether the pandemic experience will lead to more local authorities seeking our support. The agendas for Devolution and Levelling-up focus, in two-tier areas on county footprints with the higher tier empowered to consider what is best for their areas. In recent months we have seen Devolution deals delivered to multi-county arrangements like the East Midlands and single county areas like Cornwall, so it seems likely that any local deal would be similar. However, it is worth noting that a significant number of 2-tier areas do not appear to be engaging significantly with this agenda for various reasons, so it seems unlikely to impact us significant in the coming year or so. Government has also been clear that re-organisation from the top down is not on the cards, which may mean more chance for us to service authorities struggling to maintain their own specialist services however, some areas may see unitary as the only way forward due to the financial situation and others may become more focused on co-operation within their county boundaries in two tier areas. Time will tell.

One thing that didn't change during the pandemic was the need to investigate breaches of the law and a number of cases were put through to council legal departments. Full details of activity will be reported in the Annual Report to be produced at the end of May 2023 and reported to the Board in June.

The coming year is likely to be dominated by:

• The end of the Food Standards Agency's Road map and the restoration of normal food related activity, although a new Code of Practice operating model is likely to be brought forward for 2024/5.

- Embarking on our programmes of work to tackle cross cutting issues,
- Seeking new, and maintaining existing, income streams to help support local delivery,
- The further development of the WRS website to better enable public interaction, and the finalisation of the automation project allowing for wider service elements,
- Continuing to develop and review practical procedures to maintain resilience and the benefits from service elements such as Legal Support and the Intel Unit that provide operational support to both WRS and Trading Standards functions

The focus on income generation will be to target areas of greatest benefit in terms of economies of scale, the required resource intensity and income reward. It is important that only those opportunities meriting our focus are pursued as the scoping and drafting of tender documents are time consuming and onerous.

For existing partners, managers will continue to identify any changes that can be made to service delivery to either improve marginal efficiency or improve service. This is particularly relevant for areas of high demand such as planning referrals and areas of significant officer resource, such as long-standing complaints or enforcement action. This will require close working relationships to support and assist partner colleagues to ensure that we are all working as effectively as possible together. We will also continue to work with colleagues from various districts to see what functions might reasonably be added to the WRS platform to improve delivery and possibly deliver some savings through economies of scale.

Such changes may not cover all partners, but all of them need to agree if other partners wish to add functions to what WRS delivers on their behalf. We will also continue to engage with the County Council around its relationship with the partnership.

The look of the website was significantly improved as it was rebuilt on an updated version of the software platform on which it operates, and the completion of our automation project in the early part of 2023/4 will increase its functionality further, including the taking of on-line payments.

2. STRATEGIC ASSESSMENT AND PRIORITIES

The service continues to use the Priority Regulatory Outcomes for England for local authorities, developed by a previous incarnation of the Office for Product Safety and Standards as a framework to link its activities back to the priorities of the partners. These are outlined below:

- 1. support economic growth, especially in small businesses, by ensuring a fair, responsible and competitive trading environment
- 2. protect the environment for future generations including tackling the threats and impacts of climate change
- 3. improve quality of life and wellbeing by ensuring clean and safe neighbourhoods
- 4. help people to live healthier lives by preventing ill health and harm and promoting public health
- 5. ensure a safe, healthy and sustainable food chain for the benefit of consumers and the rural economy

All our partners have priorities around supporting economic growth, protecting the environment, residents, neighbourhoods, and improving health and well-being in communities. While all our work meets one or more of the above aims, we know we are delivering what partners want.

Our Strategic Assessment, the key document that helps us determine priorities, has demonstrated that these 5 priorities also remain at the heart of what the data is saying we should focus on. It looks at a broad swathe of local, regional, and national data to help identify the key issues to be tackled over a 2-year period, with an annual sense check to ensure the environment has not changed significantly. Analysis for this purpose focussed on the six functions which generated a higher level or complaints and notifications and/or a higher level of proactive activity. This led to thirty-four analytical assessments and the recommendation for five tactical priorities to be adopted by the service during the coming year.

• Supporting a safe and vibrant night-time economy

The night-time economy is cross-cutting and was referenced within several analytical assessments. Pubs, clubs, restaurants, and takeaways were all prominent within the analysis of alcohol licensing, food safety and nuisance due to breaches of the public nuisance objective, the non-payment of annual fees, and/or poor hygiene standards and practices. Night-time economy hotspots such as Worcester City Centre were also connected to taxi licensing issues (over-ranking etc.), whilst persistent offenders were a significant factor influencing the rate of complaints in prominent neighbourhoods. In addition, PESTELO analysis (seen in appendix B of this plan,) has outlined a potential increase in offences at smaller businesses due to financial pressures, and the continued prominence of third-party platforms such as Deliveroo, Just Eat, and Uber Eats.

Promoting the responsible sale, breeding, and ownership of dogs

The sale and ownership of dogs is also cross-cutting and was referenced within several analytical assessments. Whilst stray dogs are generally found to be in good condition, and are usually reunited with their owners, a significant proportion of dogs are not microchipped, and dogs continue to be found in need of veterinary examination or treatment. In addition, noise from barking dogs is one of the most prominent nuisances, whilst PESTELO analysis has outlined potential issues in terms of the level of post-pandemic cases and trends regarding the breeding and sale of dogs via online platforms.

Promoting safe and clean communities

67

Whilst domestic nuisance activity is significantly influenced by dogs, noise from audio-visual equipment and smoke caused by the burning of domestic and garden waste were prominent nuisances.

Supporting commercial businesses to operate safely and responsibly

Whilst commercial activity is significantly influenced by the night-time economy and the hospitality sector, retail food outlets were prominent within the analysis of food safety. Smaller retailers, for example, are more likely to be issued with 0, 1, or 2 food hygiene rating and are also known to be connected to Trading Standards offences. In addition, whilst problematic sectors are unknown, nuisances and health and safety at work offences were more prominent in non-food businesses which will include commercial businesses. This would also include the taxi trade, however, issues reported to the service are primarily the responsibility of other enforcement bodies. Furthermore, as outlined previously, financial pressures may lead to an increase in offences at smaller businesses.

Supporting industry to operate safely and responsibly

In parallel with the previous priority recommendation, nuisances and health and safety at work offences were more prominent in non-food businesses which will include manufacturers, importers, and distributors. Such businesses are also higher risk from a food perspective (although they did not feature prominently within the analysis of food safety) and tie in with other functions such as Environmental Permitting. WRS will continue to investigate complaints, provide advice, and conduct routine interventions.

The five recommended tactical priorities can be aligned to one or more of the priorities outlined by our strategic partners in their corporate plans or strategies. Whilst the language varies, key priorities generally relate to economic growth that works for all, health and well-being, safer and stronger communities, and a maintained or improved environment.

Whilst the overall Council financial settlements for 2023/4 are slightly better than anticipated, our finance colleagues tell us they will be faced with a challenging financial situation for the foreseeable future. In the past, from a WRS perspective, this was addressed through transforming how things are done and generating income. We will look to support partners with this and encourage partners to consider what other enforcement related functions they might wish to consider operating under the WRS banner, where we might create economies of scale to assist with delivery and potentially reduce long term costs. Should further financial pressure be directed at savings from the existing WRS budget, we will need to prioritise what is delivered, to whom and how. To assist in this decision making, the service will continue to use 3 key criteria to consider when making decision on service provision:

- a) Are vulnerable people impacted?
- b) Are there Health and Well Being issues involved?
- c) Is there a positive/negative impact on economic activity?

We will also continue to develop our use of intelligence to support this. There remains a risk that demand which can no longer be met by WRS is simply re-directed to partners in other ways e.g., via other forms of complaint. At this stage, with the reductions we have seen so far, the risk of district partners facing challenges relating to whether they are meeting their statutory obligations are low and the position remains defendable.

3. PURPOSES

Following its Systems Thinking work, WRS adopted 3 purposes to underpin service delivery and provide a common thread to run through all its functions.

- 1. Help me resolve my problem and stop it from happening to anyone else,
- 2. I want to assume everything is ok
- 3. Help me trade well and ensure my competitors do the same.

These purposes are expressed in terms that a customer (member of the public or a business,) might use, provide a focus for staff and were agreed by the previous Joint Committee. These purposes, combined with the priority outcomes encapsulate the Service's contribution to the wider community agenda, reflecting as they do the broad themes relevant to all partners.

Page 4. FINANCE

A summary of the budget position for 2023/24 is shown at Appendix C, along with the proposed budgets for the following two years. A more detailed breakdown will be available to the Joint Board in its regular financial reports. Income levels are difficult to estimate but we have set ourselves income targets going forward to maintain a greater resilience than would otherwise be possible.

5. AUDIT ARRANGEMENTS

The Internal Audit Service will be provided under the current arrangement by Worcester City Council to the Host Authority. An audit was agreed for quarter 3 and 4 of 2022/3 but the departure of the officer who would have worked with us on it means, at the time of writing, this work has yet to be undertaken.

Where broad and in-depth scrutiny of the service is requested, member Authorities are requested by the legal agreement liaise about requests from their Overview and Scrutiny Committees and should use reasonable endeavours to agree joint scrutiny arrangements with a view to avoiding duplication of effort. Historically, WRS developed good working relationships with several of the partners' Overview and Scrutiny Committees, leading to the positive re-enforcement of performance in those areas.

The service's ability to provide bespoke support to individual partners is highlighted by the work done with the licensing enforcement programme undertaken before Christmas in Worcester city centre. Whilst the service could not support this kind of activity for all partners at the same time, we do hope to be able to offer this type of work more widely when it can be scheduled. Engaging with partners in this way and with projects like the redevelopment of town and city centres helps to build and maintain relationships with partner colleagues and helps to highlight the important role of regulation when looking at wider, long term policy development. Being able to support the work with Ukrainian refugees has also shown the ability of the service to be flexible with resource, however, this capacity was originally created during the pandemic, so when the various funding streams come to an end this capacity may no longer be available unless it is funded.

6. ACTIVITIES & OUTCOME MEASURES

The service's IT system allows accurate reporting on activities. The service has continued to work with members to demonstrate the service's performance and the service's current core performance indicators are listed as Appendix D. Over time, with one or two notable exceptions, we have seen improvement or maintenance of most of these indicators, which we hope will continue in 2023/24. The non-business customer satisfaction figures improved in the run up to the pandemic, but we have struggled to maintain them at the levels we would like since then. The sheer demand for nuisance and other complaint work has at times, simply outstripped supply, so customers were less happy with how long it took us to get to them and to resolve issues where we could. The need to continue with the Food Roadmap work has exacerbated this as we have not been able to switch this work off, which we might otherwise do during the summer period. Expectations of what can be delivered remain very high in some cases and often are beyond what the law can deliver. No one is entitled to silence all the time at their home. We will continue to try to better understand the issues customers present and look to improve performance during the coming year.

The activities outlined below are examples of what is planned by the service, structured either as addressing a cross cutting priority or as a more business-as-usual activity. We have also included corporate, and staff related activities as our staff is our most important resource. We are a people business.

We believe that activity data combined with the core performance indicators will give Members the confidence that the Service continues to perform well, given the current financial constraints, and it continues to contribute to the wider local agenda. The approach is very much in line with Government thinking in terms of reducing burdens on and supporting local businesses, whilst tackling rogues who would ignore their responsibilities and criminals who use business as a model for generating criminal assets. It also addresses the significant demand that comes into the service as complaints/ service requests, covering a wide range of issues and concerns from residents, visitors, businesses and the other departments of partner authorities within Worcestershire.

	OUTCOME	WHAT WE WILL DO	PURPOSE	NATIONAL PRIORITY	MEASURES	
1	Supporting a safe and vibrant night-time economy Page 71	Vehicles in use by the Taxi trades are fit whilst in service Ensuring that all drivers and operators granted licenses meet the fit and proper test. Prevent Licensed premises from causing significant alcohol-fuelled crime/ disorder and ASB Ensuring that nuisance and other pollution related issues occurring within the NTE are tackled Monthly alcohol profile to be shared with partners, reviewed and suitable work tasked Respond to complaints regarding alcohol and similar licensing related issues e.g. underage sales, breach of conditions, poor conduct of licence holders, etc.	Help me to solve my problem and stop it from happening to anyone else I want to assume everything is ok. Help me trade well and ensure my competitors do the same	1,3,4,5	% of licensed businesses subject to allegations of not upholding the 4 licensing objectives Vehicles requiring work or taken off the road following intervention (Number and % of the total fleet.) % of service requests where resolution is achieved to customers satisfaction	
2	Promoting the responsible sale, breeding, and ownership of dogs	Provide businesses with advice and assistance using a range of channels. Conduct risk based/ intelligence-led interventions with businesses, targeting resources towards potentially non-compliant businesses. Ensuring that dog-related nuisance and similar issues are tackled	I want to assume everything is ok. Help me trade well and ensure my competitors do the same Help me to solve my problem and stop it from happening to anyone else	1, 2, 3, 4	% of service requests where resolution is achieved to business satisfaction % of service requests where resolution is achieved to customers satisfaction	

3	Promoting safe and clean communities Page 72	Ensuring that nuisance and other pollution related issues are tackled Respond to complaints and take appropriate action Provide relevant advice and information, available through a range of channels. Maintained preparedness for response to emergencies, including disease outbreaks. Protecting the environment and the public through monitoring air quality and ensuring that contaminated land is suitable for development. Air quality monitoring & responding to contaminated land issues Supporting the planning system Respond to disease notifications and outbreaks	Help me to solve my problem and stop it from happening to anyone else Help me trade well and ensure my competitors do the same I want to assume everything is ok.	2, 3, 4	% of service requests where resolution is achieved to customers satisfaction Monitoring of the County-wide Air Quality strategy is delivered Rate of noise complaint per 1000 head of population Disease response plans are maintained, reviewed and updated on a regular basis
4	Supporting commercial businesses to operate safely and responsibly	Respond to complaints and take appropriate action, building our ability to resolve issues or re-direct callers on their first contact with us Businesses are supported to become economically successful and compliant with the law (Pollution, H&S, Food Safety, Licensing) through risk based/intelligence-led interventions	I want to assume everything is ok	1, 2, 4, 5	% food businesses broadly compliant at first visit/ inspection % of food businesses scoring 0,1,2* at 1st April each year % of service requests where resolution is achieved to customers satisfaction Number of 4* and 5* business

5	Supporting industry to operate safely and responsibly	Hackney Carriage and Private Hire Drivers Licence applications are processed in a timely manner Consumers able to make informed choices on where to eat or purchase food through published food hygiene ratings. Implement and promote the FHRS and publish hygiene ratings and accrediting those which improve health and wellbeing of their workforce. Incentivise maintaining star ratings through the Healthy Eating Award and Triple 5 Award Respond to complaints and take appropriate action, building our ability to resolve issues or re-direct callers on their first contact with us	I want to assume everything is ok Help me to solve my problem and stop it from happening to anyone else	1 2, 4, 5	signing up for the Healthy Eating Award % permitted businesses broadly compliant at first visit/ inspection % of service requests where resolution is achieved to customers satisfaction
		and assistance Controlling environmental emissions leading to reduced environmental damage and better health	Help me trade well and ensure my competitors do the same		
6	Addressing Corporate issues	Respond to complaints and take appropriate action, building our ability to resolve issues or re-direct callers on their first contact with us Maintain a register of compliments and complaints with actions taken	I want to assume everything is ok Help me to solve my problem and stop it from happening to anyone else Help me trade well and	NR	% of service requests where resolution is achieved to customers satisfaction % of service requests where resolution is achieved to business satisfaction

		Maintain links with county-wide TCG & take part in partner exercises to test plans, as appropriate	ensure my competitors do the same		Business Continuity plans are maintained, reviewed and updated on a regular basis
7	Supporting staff to perform well	Ensure necessary training is identified and delivered Undertake annual staff survey. Undertake annual staff performance reviews with regular feedback sessions from supervisors and managers	All officers must be able to undertake a range of activities that address our strategic and tactical priorities focusing on ensuring that the three purposes are met by/ for customers	NR	Staff sickness and absence at public sector national average or better % of staff who enjoy working for WRS

6A: FOOD SERVICE DELIVERY

Following their audit of WRS, the Food Standards Agency asked us to ensure that members were clearly sighted on the volume of food work planned for in the coming year. The Agency had no significant concerns regarding what the service was doing, but they felt that members should be more aware of what the service intended to deliver each year so that, when approving the service plan, members were also giving their approval to the level of commitment in relation to food law enforcement.

The period for re-starting food law work and returning to a post pandemic normality ends on 31st March 2023. Currently, we are anticipating some backlog work will roll into 2023/4 but after this is completed, there is then an expectation that services will have returned to normal. The service normally commits 8-12 FTE between October and March to deliver the bulk of the food work programme each year, so an annualised equivalent of 4-6 FTE posts. Hopefully, with the end of pandemic support funding we will once again be returning to this level of commitment.

The table below is our best estimate currently of where we will be in terms of visits due and what we will be able to discharge with current resource based on the assumption that most visits can be delivered from September onwards. Some work will be undertaken in the first half of the year, but this will be limited due to commitments in nuisance, and members will see this in the levels from the Activity Data reports at quarterly Board meetings. We can never give a definitive picture at this point as visits will be undertaken till year-end and the results can influence what falls due next year.

Element of Food plan	Visits that we will aim to complete
Estimated number of Food Hygiene visits scheduled for 2023/24 (based on the Food Hygiene rating system.)	1742 of which approximately 175 will be in the higher risk categories and the remainder in categories C and D
Estimated number of premises scheduled for alternative approaches to inspection during 2023/24	500
Estimated number of new registrations/ unrated premises that will require inspection during 2023/24	800, of which about one-third will be low risk and can be dealt with by questionnaires
Estimated number of overdue premises assessed as requiring a visit during 2023/24	350 from previous years plus those previously identified on the system that would otherwise have been picked up during 2022/23

These figures should give members a reasonable picture of the volume of pro-active food hygiene related activity that should take place during 2023/24.

7. PERFORMANCE REPORTING

7. PERFORMANCE REPORTING

© Performance against outcomes will be reported to the WRS Board, quarterly, six-monthly, or annually, depending on the individual measure. The IT platform enables the collection and analysis of data which is both accurate and robust and recent improvements in data extraction have increased the frequency with which several measures can be reported. The service's ability to provide activity data has continued to improve as the benefits of the IT platform have been implemented. Use of time recording to give a better understanding of how much it costs to undertake specific activities is continuing to be refined. Members participated in a session in October 2019 with officers, part of which was to consider the suite of current measures and it was agreed that no changes were required currently. These are listed as appendix D.

8. STRUCTURE

The WRS team's functions and management structure remain as follows:

1) The Community Environmental Health team provides Food Hygiene, Health and Safety at Work, Public Health and Nuisance functions using three teams. Three teams operate on a geographical split covering Redditch/ Bromsgrove, Wychavon/Malvern Hills, Worcester City/ Wyre Forest. The teams rotate around the three geographical areas on a quarterly basis so officers experience and become familiar with the whole county. The geographical teams are organised to reflect the balance of demand across the County. The legal support role also sits in this team as most of the casework emanates from here.

- 2) The Technical Services team provides all environmental health support around planning matters, delivers IPPC inspection, Air Quality and Contaminated Land Regime work, manages the pest control contracts and directly delivers the Dog Wardens service. The internal IT support and system management roles, due to the complex technical nature of the work and the in-house first-contact team of Duty Officers also sit within this team.
- 3) The Licensing and Support Services unit delivers all WRS licensing administration and licensing enforcement, along with the wider inhouse clerical/ administrative support that is required.

We are in the process of reallocating the funding for the Business and Relationships Manager role to other roles within the service, boosting intelligence capacity and looking to generate some permanent communications capacity. The arrangement of 3 Team Managers and the Head of Service has successfully provided the necessary management cover and support in recent years, as well as promoting income generation in many areas of the service, although the pandemic stretched this to breaking point.

The Trading Standards element has been retained in the structure chart as, since October 2016, the Community EH Manager and the Head of Regulatory Services have been providing management support to the Trading Standards team. This will continue into 2023/24 with the County Council being happy with the arrangement and the funding situation meaning it is unlikely that further resource can be made available soon.

The support of management across the Trading Standard functions by WRS provides additional benefits with cross team working and knowledge, especially in areas of income generation and business support, to the benefit of both WRS partners and the County Council. The County Council asked the service to deliver the Safety at Sports Ground function several years ago and this will continue through 2023/24. WRS will also continue to deliver the petroleum licensing function for the County Council alongside the petrol vapour recovery work of the Environmental Permitting team.

9. TRAINING AND DEVELOPMENT

U

Changes to the legal framework occur reasonably frequently and the increased income generation work requires highly competent individuals. To maintain the competence of its staff, meet contractual obligations and ensure that the partner's statutory duties are correctly discharged, the service must maintain a training budget for its staff. Over the life of WRS this has been massively reduced reflecting the financial realities that the service faces and the service uses various approaches to ensure the money is spent wisely. Developing staff to ensure there are opportunities to plan succession is also essential.

In recent years, there has been a focus on enabling staff to work across the Environmental Health professional areas. Few officers only remain competent for one of the professional disciplines. This paid dividends in the pandemic response as it allowed us to move people into either directly servicing the pandemic response or to backfill that capacity in high demand areas like nuisance.

Within Licensing, the pandemic gave the opportunity to review administrative processes and reduce the burden of several paper systems. Automating application processes and payment will further support this. This has allowed officers to look proactively at enforcement across the districts and this will be a focus for the next 12 months. There are some disciplines within licensing that our competent qualified technical officers require training within such as caravan licensing and animal health and this will be the focus to ensure that no officer only has experience of just a single local licensing regime.

In pursuit of this, a competency framework for Technical Officers was developed and it will continue to be used with the aim of identifying training needs and developing the competency of officers more widely. Broader competencies will allow a wider range of people to deliver technical work and enable the service to tender for such contracts outside of the existing Partnership arrangements.

The size of the officer cohort in the service makes buying in trainers to deliver technical training to our teams economically viable for the service.

A lot of aspects of professional practice and process are common across the enforcement professions so we can continue to offer this as an option to colleagues within Trading Standards and some of our neighbours where we have spaces available on the courses that we arrange. Online and virtual training is now offered on several platforms, helping to manage costs and allowing officers to maintain competence.

10. BUSINESS CONTINUITY

There is no doubt that the Covid 19 pandemic has tested the business continuity plans of the service and it has risen to the challenges. The decision by the six districts to have a single, Environmental Health service paid dividends in terms of the service's ability to balance pandemic controls with business-as-usual activities. It is doubtful that six separate services, subject to similar levels of financial reduction over the past 10 years could have responded as well as the shared service.

Business continuity plans for the service were developed and have been shared with the relevant Emergency Planning teams in the partner authorities. If the impact of the on-going financial constraints is that partners require reductions that are not currently envisaged, this will threaten our ability to maintain the full range of interventions across these functions whilst responding to large scale events and delivering contractual obligations. Priorities have therefore been established as part of the Business Continuity Planning process so the service is clear what will stop and what will continue in event of an emergency and how the service would respond to incidents such as the potential destruction of our office base or at least it temporarily being out of action. Additional consideration is required where reductions are suggested to ensure the impact on income generation is understood and this item is included in the current Risk Register. Cyber security is the major consideration currently with a number of high-profile attacks on local authorities that have caused chaos for the delivery of services and have resulted in the complete loss of a

lot of data. We are working closely with Wyre Forest's IT team to ensure we limit the threat and are giving wider thought to contingency measures. Recent incidents suggest that temporarily we may need to return to full paper recording for a period before digital resource can be restored!

Despite Trading Standards returning to County Council control, the Community Environmental Health team and the Trading Standards and Animal Health unit will continue to work closely together to ensure that, in event of an emergency or capacity shortage, officers can support each other when necessary. Having the teams managed by the same Manager on a day-to-day basis, together under one roof and in one office space will continue to allow both teams to utilise pairs of hands, extra eyes and ears and boots on the ground, to tackle any incident or alteration to work demands that may require additional resource or a different workforce allocation. In event of a significant issue like an animal disease outbreak, the County Council has previously agreed that any support required from WRS staff will be paid for. The Trading Standards team has also engaged significantly more with Licensing as it has developed its work on illicit tobacco as a number of these premises are licensed.

11. LOCAL ENTERPRISE PARTNERSHIPS

The service remains engaged with the Worcestershire Local Enterprise Partnership with the aim of improving our relationships with local businesses and identifying their needs with a view to contributing to the growth of the local economy. Throughout the pandemic, the service engaged with the "One Worcestershire" approach to recovery and business support, engaging with Economic Development colleagues as part of the recovery group. Things like the Business Charter for Regulators, launched during 2012, will continue to inform how we engage with the business community in Worcestershire, and we hope that the LEP and others will continue to champion the service and our balanced approach to regulation and enforcement. We wait to see how government's "levelling up" agenda will interface with the LEP-led local Industrial Strategy. Previously, Government has seen this as a way of translating national policy on creating economic growth into local action and, where possible, we will look to support this.

12. OTHER PARTNERSHIPS

The service continues to need to work closely with a range of partners to deliver what is required against a number of agendas. The importance of the six local authority partners is recognised and we will continue to maintain our existing interfaces with other elements of these organisations

With the County Council having taken back direct control of Trading Standards functions, it has been essential to retain the strong links between both groups of staff. This is facilitated by the current co-location of teams, with Trading Standards and Animal Health continuing to occupy a section at Wyre Forest House for the foreseeable future. This is particularly relevant for the two Intelligence Officer posts that are split between the two organisations.

Customer demand will have a significant impact on the nature of our interactions with partners as we move the service forward. Close partnership working with a range of professional and community groups is essential to ensure deliver of the outcomes required by partners. Key partners for engagement include:

- West Mercia Police & West Mercia Police and Crime Commissioner
- The Environment Agency
- The Health and Safety Executive
- UKHSA
- Local Partnership bodies e.g., Community Safety Partnerships, Safer Communities Board, Health and Well-being Board
- Adult and Children Safeguarding Boards
- Hereford & Worcester Fire & Rescue Service
- Citizens Advice Consumer Service, local Citizens Advice Bureaux and other 3rd sector organisations
- County Council Public Health team
- Regional Regulatory Partnerships and National Bodies (CIEH, MJAC, CEnEHMB, CEnTSA, CTSI, ACTSO, NTSB,).

Existing links to these bodies will be maintained. Additionally, to ensure WRS provides an attractive product for external clients, engagement with equivalent partners in other geographical regions will be pursued, which will include the collation/interpretation and review of intelligence data in such areas.

Locally, the service has made a good commitment to engaging with the agenda around organised crime. Serious Organised Crime groups are a key target for policing at regional and national level. Business activities are a good way of providing a vehicle for the laundering of money as are property purchases in general. Modern day slavery and other forms of exploitation are now part of what officers are asked to keep an eye out for when visiting businesses. This goes well beyond what Trading Standards colleagues have traditionally dealt with in doorstep crime and scams and builds on the work of licensing colleagues in relation to addressing CSE. The service has seats at the Serious and Organised Crime Joint Actions Group (SOCJAG,) in the county and regularly contributes to Multi-Agency Tasked Enforcement (MATES,) interventions with the police and other enforcement partners from various agencies.

13. CONSULTATION & ENGAGEMENT

We will address national consultation on legislative change through the relevant professional channels. We will continue to engage local members in relation to local policy issues, especially around licensing matters. For general engagement with the wider community of elected members, we will provide several Member Newsletters per year covering the various activities that the service undertakes across the County. We will try to make this information specific to districts where it is relevant, to reassure members that our activities are seeking to protect

everyone and support businesses across the whole of Worcestershire. It is hoped that the Activity Data reports that will continue to be provided to the WRS Board will provide elected members on the Board with sufficient information to also feedback to the wider membership in their respective authorities.

In terms of business engagement, we will continue to work with colleagues at Worcestershire LEP and Worcestershire Business Central on engaging with our business customers to improve our ability to address their needs. The approach outlined in our business charter will provide the basis for our interactions with the business community.

For members of the public, we will continue to survey customers who have used the service to look at how we dealt with their issues, not only from a satisfaction point of view, but also to see if they feel better equipped to deal with future problems. We will look at ways of making this more efficient using digital channels, but previous experience showed a drastic fall in responses when this was used as the only route for getting feedback. For now, we will have to continue with a mixed model of paper surveys and digital feedback. Helping people to help themselves is at the heart of model of public service engagement we are pursuing, and it is essential we move people down this route and reduce the expectation that we will always do it for them. This idea is now developing further with all partners signing up to the "digital first" concept that, where possible, initial contact with partners will always be via a digital channel rather than necessarily requiring either telephony or face-to-face interactions. The new format of the WRS website is being tailored to suit the various digital devices used to access services on-line. The new system for on-line Page 80 application and making complaints on-line that are directly entered into our back-office system will also improve efficiency in this area.

14. RISK & GOVERNANCE

The current arrangements came into force on 1st April 2016 following the departure of the county Council from the formal partnership. The original legal agreement indicated that partners would pursue the shared services model for a period of at least 10 years. The 2016 agreement re-iterated this, but it contains no formal end date. The Legal Officers from the six partner councils are of the view that review is not required and that the current agreement can, in theory continue in perpetuity. Officer members of the Board will need to keep a watching brief on the service and perhaps look at reviews every few years to ensure the service is continuing to deliver. A copy of the current Risk Register is appended at Appendix E and has been reviewed and updated for this plan. The number of commercial contracts and obligations increasing creates some risk, particularly where sub-contractors or skilled technical staff are involved. This revised document recognises the wider geographical area that the service now covers and level of technical expertise that must be maintained. The good news is that the pandemic has confirmed our preparedness for a number of the eventualities identified and we have been able to continue to function well in most work areas throughout.

Team Manager Community EH and Trading Standards Manager David Mellors 01562-738060

Technical Services Manager Mark Cox 01562-738023 Licensing and Support Services Manager Kiran Lahel 01527 738067

Community Environmental Health Functions

- Food (Safety)
- Health and Safety at work
- Infectious Diseases
- Food Poisoning
- Accident Investigation
- Street Trading
- Private Water Supplies
- Nuisances
- Drainage,
- Public
 - Burials/Exhumations
- Health and Wellbeing
- Legal Admin

Trading Standards & Animal Health

- Metrology (weights and measures)
- Food (Labelling & Composition)
- Fair Trading (Prices/ Descriptions/ Claims on products or services)
- Product Safety
- Underage Sales
- Doorstep Crime
- Internet Crime
- Counterfeiting of products
- Illicit Tobacco
- Rogue Trading and Scams
- Civil Enforcement for persistent poor conduct of businesses
- Animal Health and Welfare
- Notifiable Animal Disease responses
- Animal By-Products
- Environmental Packaging & Labelling

Technical Services

- Dog Warden Service
- Subsidised Domestic Pest Control
- Sewer Baiting
- Contaminated Land
- Air Quality
- Planning Consultations
- IPPC
- Environmental Permitting
- Management of Gull Control Contract
- IT Support & Data Control
- Service Frontline Staff

Licensing and Support functions

All Licensing Functions other than general enforcement and includes taxi licensing enforcement

- Service First Contacts
- Performance Monitoring
- Training and Development
- Communications
- Administrative Support
- Finance
- Public Information/Registers

Intelligence Unit

- Bi-annual production of strategic assessment
- Quarterly production of Tactical Assessment
- Production of Target and Problem profiles as needed
- Intelligence development on emerging threats

Appendix B: Operating Environment Horizon Scanning PESTELO assessment

5.1 Political

The UK withdrawal from the European Union (EU), commonly known as 'Brexit', continues to be a significant factor in the political landscape. The UK officially left the EU on 31st January 2020 but remained in the EU single market and customs union during a twelve-month transition period. This period ended on 31st December 2020 however, whilst the UK and EU have been operating under a trade and cooperation agreement, there continues to be uncertainty as to how future trade will be conducted with EU member states. The agreement, for example, does not cover certain aspects of financial services or the exportation of food products¹. In addition, there are broader trade concerns as the UK seeks trade agreements with other nations (e.g., United States of America and New Zealand).

Aside from trade, the future of the UK's laws is also uncertain, particularly where they originate from EU directives such as those relating to employment standards, environmental protection, and food safety. The UK Withdrawal Act 2018 effectively transferred EU laws onto the UK books, and gave ministers powers to amend laws using secondary legislation².

ည် 5.2 Economical

The impacts of Brexit, whilst uncertain, are forecast to be worse in the long run compared to the Coronavirus pandemic³. Recent forecasts suggest that leaving the EU will reduce the UK's potential gross domestic product (GDP) by 4%, whilst the pandemic would reduce GDP by a further 2%. A shrinking economy can result in lower wages, job losses, restricted access to credit, and general fear or uncertainty. Whilst this affects large and small businesses, the latter generally faces greater challenges due to a lack of cash reserves and working capital. From a short-term perspective, the impacts of Brexit have seen significant disruptions to supply chains caused by delays at ports and shortages of delivery drivers.

As the UK seeks post Brexit trade deals, particularly with countries outside the EU, food and drinks manufactures are seeking to export a greater volume of food and drink products. A greater volume of exports will result in a higher number of requests for export health certificates which are issued by local authorities to confirm that goods meet health requirements of the destination country.

The pandemic, referenced throughout this assessment, continues to pose additional financial uncertainty for businesses and consumers. The implementation of restrictions (such as national lockdowns), and the varying of those restrictions at various times or within different regions, meant that business sectors had to close and/or could only operate under certain conditions. The travel sector, for example has faced ongoing uncertainty due to border closures and countries

¹https://ec.europa.eu/info/strategy/relations-non-eu-countries/relations-united-kingdom/eu-uk-trade-and-cooperation-agreement_en

²https://www.instituteforgovernment.org.uk/explainers/eu-withdrawal-act

³https://www.bbc.co.uk/news/business-59070020

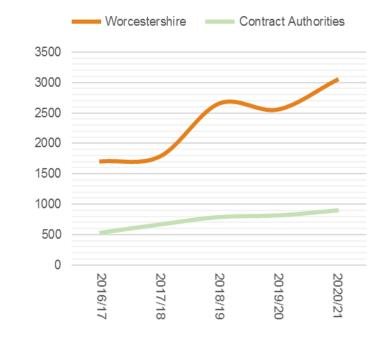
having differing travel requirements. The hospitality and events industries were largely required cease trading or change their method of operation to trade outdoors or offer delivery services. Whilst businesses have been able to access financial support (e.g., the job retention scheme or business rates relief), this has failed to cover the full financial obligations of businesses and the level of support as varied per sector. Although many businesses will continue to trade, some will be forced to close or enter administration.

From a consumer perspective, the cost of living has continued to rise with inflation at its highest rate for ten years⁴. The rate of inflation impacts upon the cost of goods and services with, for example, household energy, petrol, used car, hotel, clothing, household goods, and raw material prices becoming more expensive in the past twelve months. In addition, the Food and Drink Federation has recently warned that consumers will inevitably face higher food and drink prices if manufactures are forced to absorb the cost of proposed Government polices during the few years⁵. Their report entitled "Eating into household budgets: The Government's recipe for food price inflation" states that the price of shopping per household could increase by more than £160 per year.

Economic uncertainties, whether caused by Brexit, the pandemic, or a rise in the cost of living may lead to businesses needing to provide cheaper alternatives or implement cost cutting measures. Both are of concern to regulatory bodies as they are more likely to result in non-compliances and fraud.

Whilst the above highlights economic uncertainty, there continues to be a drive for local development. The West Midlands Industrial Strategy aims to bring investment into the conurbation which, in turn, will influence developments in North Worcestershire and bring business opportunities to the County along the M42 corridor. Further developments are also likely following rail improvements such as the completion of Worcestershire Parkway and the ongoing HS2 project. Aside from commercial development, the drive for affordable housing remains a national priority. As district councils strive to reach housing targets, developments are being considered on any available land including greenfield and brownfield sites. In addition, planning reforms continue to be discussed which aim to implement housing targets for local authorities, digitize the planning process, replace 'Section 106 obligations' with a national levy, and create a traffic light system for land classification⁶.

Any developments, whether commercial or residential, could impact upon the volume of planning enquiries received by WRS. Over a five-year period, there has been a 76% increase in the volume of planning enquiries referred to the service by planning departments. Whilst most cases have been received from Worcestershire authorities, approximately 1 in 5 enquiries has been undertaken on behalf of contract authorities including



⁴https://www.bbc.co.uk/news/business-59316544

⁵https://www.fdf.org.uk/fdf/news-media/press-releases/2021-press-releases/cost-of-government-regulation-will-mean-higher-food-prices-for-consumers

⁶https://www.homebuilding.co.uk/news/planning-reforms

Gloucester City Council, Tewkesbury Borough Council, and Mendip District Council. Approximately 90% of planning enquiries have been consultations, whilst 50% have related to contaminated land. Planning authorities are required to consider air quality, contaminated land, and nuisance.

5.3 Social

As outlined previously, there has been a well-documented increase in the number of households purchasing dogs during COVID restrictions. The price of certain breeds was reported to have double during the initial lockdown with dogs, on average, costing around £1,900. This led to a significant increase in the number of breeders, particularly unlicensed breeders, as people sought to supplement lost income and/or expand existing hobbies. The Dogs Trust are now reporting, however, that owners are reconsidering owning pet as their circumstances have changed following the easing of restrictions. This has resulted in a 35% increase in calls from people looking to 'give up' their dog⁷. Where dogs become unwanted pets, this could lead to an increase in the number of stray dogs and/or the number of complaints about noise from barking dogs left unattended. In addition, the Dogs Trust also state there has been a 66% increase in puppies requiring assistance from their puppy pilot scheme which rehabilitates and rehomes dogs that have been seized (and quarantined) after being illegally imported into the country⁸. There has also been an increase in breeders offering to mutilate (ear cropping) puppies to follow a social media trend.

Towards the end of 2020, following an increase in the level of complaints, WRS commenced an intelligence gathering operation targeting illegal breeding. Analysis undertaken for the operation, which considered information provided by the public and adverts listed on prominent selling sites, identified eleven targets located across the county. It also identified that illegal breeding was likely to be more prominent in Kidderminster, Stourport-on-Severn, Worcester, and Evesham. The service has since commenced several investigations and is undertaking a proactive communications strategy to advise the public and prospective licence holders.

A study commissioned for the Department for Food, Environment and Rural Affairs (Defra) has found that, whilst diets are slowly changing, UK consumers are not meeting the standards required for a healthy diet. There have been reductions in salt,

sugar, and red and processed meat consumption, but consumption of fruit, vegetables, and fibre, has shown little or no change⁹. The study also found that, although consumers continue to buy food from large supermarkets, other forms of retailer (e.g., mini supermarkets) and the online grocery market (vegetable boxes, Hello Fresh etc.) have increased in popularity. In terms of the 'out-of-home environment', there has been significant growth in the proportion of individuals eating out on a regular basis, whilst digital technology has contributed towards the expansion of online food delivery platforms such as Deliveroo, Just Eat, and Uber Eats. As a final consideration, the study found that there has been an increase in the sale of ethical and sustainable products over the last ten years, including the consumption of plant-based meals. In addition, whilst consumers are concerned about food provenance and safety, this is dependent on the food group, and other factors such as price, availability, and quality. There are, however, more people choosing to adopt specific diets such as vegan or flexitarian.

⁷https://www.bbc.co.uk/news/uk-58518892

 $^{^{8}} https://www.dogstrust.org.uk/about-us/accounts-annual-reviews/annual-report/dt_annualreport2020_v21_final.pdf$

⁹https://www.rand.org/content/dam/rand/pubs/research_reports/RR4300/RR4379/RAND_RR4379.pdf

The Licensed Private Hire Car Association have stated that more than half of the licensed taxi drivers in the UK have not returned to the trade since the pandemic. The shortage has prompted concerns of the safety of women, students, and night-time workers struggling to get home¹⁰. Several councils have responded by cutting the cost of a licence, whilst the Department for Transport has stated it plans to revise taxi licensing guidelines in 2022.

There has been a significant increase in the number of drink spiking incidents report to Police forces across the UK in recent months. Whilst drink spiking is not directly investigated by WRS, the National Police Chief's Council state that most cases have involved young women and have taken place at licensed premises or private parties¹¹. There have been calls for drink covers, better training for night-life staff, and for more rigorous searches of clubbers. Campaigners have also called for dedicated welfare staff within venues to help people get home safely.

5.4 Technological

The development of technology continues to play a significant role in modern society, with the UK previously identified as one of the most cyber-dependant economies of G20 member nations. Technology is increasingly used, therefore, to commit criminal offences. This poses a threat to local authorities who are often ill-equipped to investigate such matters; particularly where the offence relates to social media platforms like Facebook and Instagram. This was emphasised several years ago when Government, as part of a wider strategy, created the National Trading Standards eCrime Team to monitor and investigate

During July 2020, an intelligence product was commissioned to assess whether unregistered food businesses were operating via social media. The analysis, which focussed primarily on public Facebook groups, found that it was realistic that platforms were being used to advertise food products or services, but it was highly unlikely that businesses were unregistered. It also outlined those unregistered businesses were more likely to be connected to low risk activities such as the sale sweets or cakes.

consumer and business frauds. Whilst the use of technology has not been significantly referenced previously, the most prominent offences enabled by technology relate to unlicensed or

unregistered dog breeding, scrap metal, food, and taxi services advertising via websites or "buy and sell groups". Facebook has also become a prominent place to report stray dogs, app-based private hire booking systems are becoming increasingly popular, and technology has been used during the pandemic to circulate ant-COVID rhetoric.

A recent study of shopping behaviour in the UK suggests that there has been strong shift towards online purchases in the past year¹². This shift has, of course, been driven by the pandemic and the need for consumers to restrict their movements to 'essential journeys'. The study also suggests that shopping habits continue to be driven by convenience, home delivery and availability; whilst over third of consumers have completed a purchase via a mobile app. There has also been an increase in the proportion of consumers utilising a research-based approach prior to purchasing; however, this largely driven by older consumers (persons aged 45 and above). Separate studies suggest that consumers would be more likely to shop for fresh and packaged food, online in future due to the

¹⁰https://www.bbc.co.uk/news/business-59158230

¹¹https://www.theguardian.com/uk-news/2021/oct/23/hundreds-of-uk-drink-spiking-reports-in-the-past-two-months

¹²https://www.thinkwithgoogle.com/intl/en-gb/consumer-insights/consumer-trends/consumers-adapted-shopping-behaviour-covid

pandemic¹³, whilst the most prominent platforms included the major supermarket chains¹⁴. As outlined above, there has also been significant expansion of online food delivery platforms such as Deliveroo, Just Eat, and Uber Eats.

Whilst technology poses a threat to local authorities, it also provides significant opportunities as WRS can promote its services and circulate guidance to wider audience via its website and social media feeds. It can also operate more efficiently by accepting online payments, updating customers via public access, and referring complainants to more suitable organisations. In addition, the development of technology provides additional opportunities for the service, and its partners, to prevent, detect, and disrupt crime, whether through the sharing of intelligence or via tactical action.

5.5 Environmental

Local authorities have a responsibility to regularly review and assess air quality in their areas against national objectives. Where areas are unlikely to meet the objectives, they must be designated Air Quality Management Areas and action taken, alongside others, to work towards meeting the objectives. Whilst regulations refer to several pollutants, nitrogen dioxide (NO2) and particulate matter (PM10 and PM2.5) are of primary concern and are commonly connected to combustion processes for fossil fuels such as vehicle exhaust emissions and industrial processes. The pandemic, and the implementation of restrictions, has greatly improved air quality across the country. Research has indicated that cities and large towns have experienced a 38% reduction in the level of NO2 concentrations, whilst monitoring data within Worcestershire has also identified general improvements. Despite this, there continues to be areas of concern and seven air quality management areas remain in force across the county. Any changes to the status of areas, however, is dependent on reliable long-term data being available for assessment. This can only begin once public behaviour return to 'normal' (whatever that looks like in a post restriction environment). It is not known, for example, whether the levels of travel will return to those seen in 2019, or whether flexible working will mean more people continue to work from home. Whilst air quality monitoring is effectively in a state of suspension it continues to be a significant factor in the planning and environmental permitting processes.

The AQMAs in Worcestershire include:

- Welch Gate, Bewdley
- Horsefair/Coventry Street, Kidderminster
- Lickey End, Bromsgrove
- Worcester Road, Bromsgrove
- Redditch Road, Bromsgrove
- Worcester Road, Wychbold
- Worcester City

An interactive map of these areas is available via the WRS website. Visit worcsregservices.gov.uk, and search for air quality management areas.

¹³https://www.statista.com/statistics/1232115/uk-shoppers-that-will-mostly-shop-online-by-category/

¹⁴https://www.statista.com/forecasts/870307/united-kingdom-top-online-stores-united-kingdom-ecommercedb

The Office for Environmental Protection is a new public body which was legally created in November under the Environment Act 2021. It is due to be fully established early in 2022 and will review and report on government's progress in meeting environmental goals, monitor and report on the implementation of environmental law, advise government on proposed changes to the law, and investigate suspected failures to comply with environmental law by government and other public bodies¹⁵. From a WRS perspective, the latter would include compliance with national air quality objectives.

Scientists have warned that extremes of weather will strike the UK more frequently, after 2020 was one of the warmest, wettest, and sunniest years on record. Due to the climate crisis, heatwaves are expected to become longer, hotter, and more frequent, whilst rainfall could become variable and more extreme¹⁶. In recent years, the UK has seen storms which have resulted in record levels of flooding. More extreme weather could significantly impact upon the level of complaints received by WRS – particularly noise and smoke nuisance complaints as people spend more time outdoors.

5.6 Legal

Aside from laws resulting from EU directives and ongoing reforms to planning laws, there are limited legal changes that would significantly impact upon the functions undertaken by WRS.

The Government has launched reforms to the Human Rights Act which aim to respect common law traditions and strengthen the role of the UK Supreme Court, restore sharper focus on protecting fundamental rights, prevent the incremental expansion of rights without proper democratic oversight, and emphasise the role of responsibilities within the human rights framework¹⁷. In particular, the proposals seek to prevent abuses of the system by foreign criminals, and strike a proper balance between individuals' rights, personal responsibility, and the wider public interest. The proposals, however, commit to staying within the European Convention on Human Rights. It is not known what impact reforms will have on intelligence gathering processes with the right to privacy, for example, covered by Article 8 of the existing act.

New powers to crack down on puppy smuggling and increase protections for farm animals have been introduced by Government. The Animal Welfare (Kept Animals) Bill aims to address primates being kept as pets, dogs attacking or worrying livestock, the exportation of livestock, the importation of dogs, cats, and ferrets, and legislation connected to Zoos¹⁸. The bill follows additional legislation, which received royal assent during April 2021, which increased the maximum sentence for animal cruelty offences.

The Taxis and Private Hire Vehicles (Safeguarding and Road Safety) Bill is a Private Member's Bill sponsored by Peter Gibson, Conservative MP for Darlington. It seeks to improve the safety of taxi passengers and address the issue of a driver obtaining a licence from one authority, after having their licence refused or

¹⁵https://www.theoep.org.uk/what-we-do

¹⁶https://www.globalcitizen.org/en/content/climate-change-extreme-weather-uk-britain-

future/?utm_source=paidsearch&utm_medium=ukgrant&utm_campaign=genericbrandname&gclid=EAlalQobChMl99u8zezl9AlVDevtCh06ugSYEAAYASAAEgLsJ_D_BwE

 $^{^{17}} https://assets.publishing.service.gov.uk/government/uploads/system/uploads/attachment_data/file/1040409/human-rights-reform-consultation.pdf$

¹⁸https://commonslibrary.parliament.uk/research-briefings/cbp-9229

revoked by a different authority¹⁹. The bill would mandate local licensing authorities to record taxi licence refusals, revocations, and suspensions on a national database, which other authorities would be required to consult and seeks to build on previous legislation which led to the development of the NR3 Taxi Sanctions database hosted by NAFN.

5.7 Organisational

Local authorities are primarily funded thorough government grants, council tax, and business rates. Since its inception, the budget for WRS has comprised of contributions from its strategic partners, supported by income generated from various activities. This does not include Licensing income, which goes back to the partners and some income streams which were present before WRS was formed. Between 2016 and 2020, WRS was required to meet all increases in financial pressure through increased income generation and managed to achieve this. Several WRS partners however, and local authorities in general, continue to face financial challenges. This means that future budgets for the service are continually 'subject to potential change'. The on-going problem for WRS is to offset any future reductions through income generation, whilst being able to fulfil statutory responsibilities.

Worcestershire is a 'two-tier' authority which means functions are divided between the county and district councils. In July 2021, Government produced a report entitled "Unitary local government" which considered proposals, rationales, and alternatives to local government restructuring²⁰. A recent leak in relation to a white paper on levelling up suggested that Government were planning, as part of that process, to move wholesale to unitary arrangements. Subsequent responses from Government indicated that this will not be the case and further steps to unitary arrangements will continue to require local unanimity.

The Intelligence Operating Model, and National Intelligence Model, have at their centres, several key principles. These include clear and consistent tasking, adopting a problem-solving approach and taking evidence-based decisions. Whilst WRS has chosen to adopt the principles and the processes associated with intelligence-led enforcement, this continues to pose significant challenges. Decision makers, for example, are continuing to adjust to tasking and coordination requirements, whilst thinking more broadly about "knowns" and "unknowns". In addition, operational officers require further training to understand their role in an intelligence-led organisation, the importance of evaluating information, and concepts such as the problem analysis triangle (a crime requires an offender, a victim, and a location). The most significant challenge faced by the service, however, is how it becomes more proactive and less reactive. This is also connected to how the service utilises its intelligence capabilities to develop its understanding of the entities committing offences, any emerging threats, and any problem sectors.

¹⁹https://commonslibrary.parliament.uk/research-briefings/cbp-9305

²⁰https://researchbriefings.files.parliament.uk/documents/CBP-9056/CBP-9056.pdf

Appendix C: 3 years of budgets (figures in £000's) Account description	Budget	Budget	Budget	
	2023 / 2024	2024 / 2025	2025 / 2026	
	£000's	£000's	£000's	
Employees				
Monthly salaries	3,364	3,449	3,531	
Training for professional qualifications	0	0	0	
Medical fees (employees')	2	2	2	
Employers' liability insurance	25	25	25	
Employees' professional subscriptions	_2	2	2	
Sub-Total - Employees	3,393	3,478	3,560	
Premises				
Rents	70	70	70	
Doom hiro	2	2	2	
U		_ 1	1	
⊕ Sub-Total - Premises	73	73	73	
89				
Transport				
Vehicle repairs/maint'ce	3	3	3	
Diesel fuel	8	8	8	
Licences	1	1	1	
Contract hire of vehicles	4	4	4	
Vehicle insurances	5	5	5	\triangleright
Van Lease	9	9	9	Õ
Fares & Car Parking	5	5	5	<u> </u>
Car allowances	58	58	58	\preceq
Sub-Total - Transport	93	93	93	^genda
				=
Supplies & Service	00	00	00	Item
Equipment - purchase/maintenance/rental	30	30	30	3
Materials	9	9	9	_

	Clothing, uniforms & laundry	2	2	2
	Training fees	23	23	23
	General insurances	19	19	19
	Printing and stationery	17	17	17
	Books and publications	2	2	2
	Postage/packaging	11	11	11
	ICT	67	67	67
	Telephones	21	21	21
	Taxi Tests	22	22	22
	CRB Checks (taxi)	26	26	26
	Support service recharges	118	121	123
	Support service recharges - ICT	67	67	67
	Sub-Total - Supplies & Service	433	435	438
	Contractors			
	Consultants / Contractors' fees/charges/SLA's	269	234	234
т	Advertising (general)	5	5	5
age		13	13	13
	marketing/promotion/pashotty	287	252	252
90	Sub-Total - Contractors			
	Income	-524	-529	-534
	Grants / Primary Authority / Food Training / Contaminated Land / Stray Dogs / Ad Hoc			
	Sub-Total - Income	-524	-529	-534
	Income			-112 da
	From partners for Technical Officers	-143	-110	-112
	Funding from Worcs City Council for Pest Control	-8	-8	<u>\alpha</u> 8−
	Funding from partners for Increase in Rent	-11	-11	-11
	Funding from partners for Increase in ICT	-8	-8	-8 O
	Funding from partners for Increase in Hosting Charges	-9	-9	-11 -8 -11

Sub-Total - Income	-177	-147	-151
Additional Income			
Income to be found due to unavoidable salary pressures	-82	-160	-235
Sub-Total - Income			
DISTRICT PARTNERSHIP BUDGET	3,494	3,494	3,495
20-21 Partner Percentages			
Bromsgrove District Council	14.52%		
Malvern Hills District Council	13.00%		
Redditch Borough Council	17.49%		
Worcester City Council	16.72%		
¬ Wychavon District Council	23.19%		
Wyre Forest District Council Total	15.08%		
^Φ _ω Total	100.00%		

Additional costs for posts for new or additional activities will be allocated using this formula unless the work is requested by either one partner or a group of partners, in which case the relevant partners will agree a formula for cost allocation.

The table below covers off the additional payments that are likely to flow from the current allocations of additional funding for the additional Technical Officer capacity required for several pieces of work and to cover the salary and pension pressures going forward.

	Budget	Contributi on Pest Control	Contributi on Technical Officers	Partner Contributi on	Contributi on Increase in Rent, ICT & Hosting Charges	Unavoidab le Salary Pressures	Total Partner Contributi on
	2023 / 2024	2023 / 2024	2023 / 2024	2023 / 2024	2023 / 2024	2023 / 2024	2023 / 2024
Budget 2023 / 24	£000's	£000's	£000's	£000's	£000's	£000's	£000's
Bromsgrove District Council	508		12	521	4	12	537
Malvern Hills District Council	455		18	473	3	11	487
Redditch Borough Council	613		8	621	5	14	640
Worcester City Council	578	8	75	660	4	14	678
Wychavon District	812		19	831	6	19	856
Wyre Forest District Council	528		11	539	4	12	555
Total	3,494	8	143	3,644	27	82	3,753
	Budget	Contributi on Pest Control	Contributi on Technical Officers	Partner Contributi on	Contributi on Increase in Rent, ICT & Hosting Charges	Unavoidab le Salary Pressures	Total Partner Contributi on
	2024 / 2025	2024 / 2025	2024 / 2025	2024 / 2025	2024 / 2025	2024 / 2025	2024 / 2025
Budget 2024 / 25	£000's	£000's	£000's	£000's	£000's	£000's	£000's
Bromsgrove District Council	508		13	521	4	23	548
Malvern Hills District Council	455		18	473	4	21	498

Redditch Borough Council	613		9	621	5	28	654
Worcester City Council	578	8	40	625	5	27	657
Wychavon District Council	812		20	832	7	37	876
Wyre Forest District Council	528		11	539	4	24	567
Total	3,494	8	110	3,611	29	160	3,800
	Budget	Contributi on Pest Control	Contributi on Technical Officers	Partner Contributi on	Contributi on Increase in Rent, ICT & Hosting Charges	Unavoidab le Salary Pressures	Total Partner Contributi on
	2025 / 2026	2025 / 2026	2025 / 2026	2025 / 2026	2025 / 2026	2025 / 2026	2025 / 2026
Budget 2025 / 26	£000's	£000's	£000's	£000's	£000's	£000's	£000's
Budget 2025 / 26 Bromsgrove District Council	508		13	521	5	34	560
Malvern Hills District Council	455		18	473	4	31	508
Redditch Borough Council	613		9	621	6	41	668
Worcester City Council	578	8	40	625	5	40	670
Wychavon District Council	812		20	832	7	54	894
Wyre Forest District Council	528		11	539	5	35	579
Total	3,494	8	112	3,613	31	235	3,879

Agenda Item 7

Appendix D: Performance Measures Relating to Outcomes

	Measure	Reporting Frequency	Background
1	% of service requests where resolution is achieved to customers satisfaction	Quarterly	Based on questionnaires send out to a significant number of members of the public who use the service.
2	% of service requests where resolution is achieved to business satisfaction	Quarterly	Based on questionnaires send out to a significant number of businesses inspected or otherwise contacted by the service.
3 Page 94	% businesses broadly compliant at first assessment/ inspection	Annually	Based on the proportion of businesses meeting the key purpose from a regulatory perspective i.e. food businesses produce safe food.
e 4	% of food businesses scoring 0,1 or 2 at 1st April each year	Annually	Based on proportion of businesses scoring 0 1 or 2 stars on a national Food Hygiene Rating Scheme assessment (2 stars and below is deemed to be at risk of not producing safe food.)
5	% of drivers licence renewal applications issued within 5 working days.	6-monthly	Based on the proportion of drivers' licence renewals issued within 5 working days of receipt of application. Note new applicants all require DBS checks and time frames for this fall outside of WRS control, hence they are not included.
6	% of vehicles found to be defective whilst in service	6-monthly	Percentage of vehicles either found defective on routine inspection or stopped during enforcement exercises, that are required to be removed from service for remedial work before being allowed to carry on operating.
7	% of service requests where customer indicates they feel better equipped to deal with issues themselves in future	Quarterly	Based on questionnaires send out to a significant number of members of the public and businesses who have used the service.

8	Review of register of complaints and compliments	Quarterly	Ratio of compliments received to complaints against service
9	Staff sickness absence at public sector average or better	Quarterly	Sickness recorded using host processes. The service will ask HR to provide details of the public sector average to compare against at year-end.
1	0 % of staff who enjoy working for WRS	Annually	Taken from the staff survey.
1	% of licensed businesses subject to allegations of not upholding the 4 licensing objectives	6-monthly	Indicator, linked to Crime & Disorder agenda, looking at performance of premises license holders and control on their activity.
1	2 Rate of noise complaint per 1000 head of population	6-monthly	Place indicator, potential link to quality of life and health and well-being.
Page 95	3 Total income	6-monthly	Expressed as a % of the base district contributions to the revenue budget for the year 2016/17 to provide comparison against base line but also % of the current base budget.
1	4 Cost of regulatory services per head of population	Annually	Will be total spend divided by the total population, based on the most recent mid-year estimate available at the time of publication. NB: Calculation will offset income against revenue budget to account for external income sources

Appendix E: Risk Register 2023/4

				Cur	rent Positio	n	
	Risk Description	Consequences	When is this likely to happen	Likelihood	Impact	Matrix RAG Status	Control measures
	Loss of Data through IT failures	Disruption to Service Provision. Inability to produce records and data.	On-going	Low	High	Green	Wyre Forest ICT has effective processes and business continuity plans in place. WFDC upgraded relevant systems including Windows. The service moved to Office 365 during 2021/22, which provides better access to a range of provisions including Microsoft Teams and Power BI.
Page 96	Issues with the WRS database system	Impact on work planning. Self-help may not enable savings required	On-going	Low	High	Amber	Current contract due to be re-negotiated in February 2023. Work has commenced on negotiating new contract. The cost of moving systems is prohibitive currently and, whilst the system has its faults, it provides the necessary functionality and will allow the enablement of data transfer from electronic forms.
0,	Effective and efficient Business Continuity arrangements in place	Disruption to service if e.g., Major Power failures or other reasons that access to Wyre Forest House is not possible.	On-going	Very Low	Medium	Amber	The pandemic has shown that we were well prepared for the need to maximise working from home and now all staff, including some previously regarded as office based can do this. Touchdown stations remain available in partner council locations. WRS Managers do need to redraft contingency plans in the event of a prolonged IT failure or cyber-attack that will allow services to be maintained.
	Maintain our capacity to achieve service delivery	Disruption to service e.g., Major staff sickness (e.g., flu pandemic) or Unable to recruit or retain suitably qualified staff.	On-going	Low	Medium	Amber	The pandemic response has shown that the service was well-placed to respond to what was required Consultants are available to provide short term cover and, whilst this worked well in peacetime to cover peak demand periods, the pandemic has revealed the limits to this type of capacity. These pressures will only be resolved in the longer term by local and central government investing in additional capacity

Page 97							and additional training to bring more people into the regulatory professions. Having taken on contracts with additional authorities the demand has increased, and neighbouring authorities have lost the ability to assist with some technical specialisms. This is the double-edged sword of effectively operating as a centre of excellence. Whilst we have good resource of our own, in event of an issue, there are limits to who we can ask for help. Regional and sub-regional groups are in place so can provide shared resources for local authorities if required. Effective training and development processes are in place to ensure recruitment and retention of staff. There is increased training budget pressure, reduced technical knowledge in neighbouring authorities and increased importance in maintaining heightened skills for contractual obligations and commercial edge. Regular inventory and maintenance of equipment is undertaken. In the future, budget for replace may be an issue but would be a relatively small amount for partners to share.
	Pest contractors cease operations.	Disruption to service. Negative media coverage. Increased public health risks	On-going	Low	High	Green	The Pest control framework contract has multiple pest control suppliers so the loss of one allows work to be moved to the others. This should limit or eliminate risk, although the unlikely loss of multiple companies might create capacity issues.
	Effective and efficient contract arrangement for dog control	Disruption to service if no kennels available. Negative media coverage. Increased public health risks	On-going	Low	High	Amber	The Out of Hours and Kennelling contracts were retendered to enhance the existing arrangements and provide resilience however there are increases in numbers of stray dogs, dog disease and contracts are restricted by geographical location. Retendering for additional kennels remains difficult and consideration may be given to creating our own capacity.
	Hosting support does not deliver	Efficiency of management reduced;	On-going	Low	High	Amber	Issues with the new BDC finance system have mainly
	necessary financial and HR	staffing issues remain unaddressed,					been resolved, however some workarounds remain in

	support to ensure efficient management	and performance suffers					place due to some unforeseen issues.
	One or more partners continue to be under great financial pressure and may consider alternatives to the partnership to deliver their service	Creates reputational issues for remaining partners and increases the need to manage overheads. Difficulties in delivering highly varied levels of service	On-going	Medium	High	Amber	New legal agreement limits variations in contribution before partners must move to contractual relationship but this is quite high before it kicks in (20%.) Leanness of organisation minimises overheads and focuses resource at the front line. Growth strategy should generate income to support partners in the future but there are limits to this without additional capacity being added to the system. Invest to save capacity has been committed by partners to see if this achieves the necessary outcomes but even this is now fully occupied.
Page 9	Robust arrangements in place in relation to obtaining legal advice and monitoring legislative changes.	Loss of cases is costly and damages reputation.	On-going	Low	Medium	Green	Continued close working with BDC legal team and other partners who don't use BDC for advocacy. Technical and legal training days for staff. Difficulty in keeping informed of Case Law developments. Membership and attendance of Officer Technical Groups outside the County does assist.
98	Service provision complies with Government requirements	Adverse comments following audits e.g., FSA Intervention by Government bodies i.e., FSA, whilst highly unlikely, is damaging to reputation.	On-going	Low	High	Amber	Limited detail of what is required for statutory minima can make decision making difficult around what is required in law as a minimum. The LGA is clearly aware of impact of budget reductions on regulation and has made it clear Government cannot expect what it had previously. Fewer interventions/ audits by government. The Service has developed systems that follow the principles of the requirements of bodies like FSA so can show some level of compliance, but service isn't operating to the letter of the current Code. The Code is however currently going through major changes and likely to move to a point where it is closer to the WRS model of operation. Environmental reporting for Local Air Quality

\triangleright
Ó
Θ
\supset
Q
Ø
=
(H)
$\tilde{\Box}$
_
- I

						Management, Pollution Prevention and Control and Private Water Supply Inspection reports to Defra and DWI have received positive responses with no issues of concern raised by these bodies.
Failure to deliver external contract work at the level expected by the business or local authority with whom we have the contract	Damage to reputation, loss of future income streams, financial impact of paying damages	On-going	Low	High	Green	Ensure contract negotiations are clear on performance criteria and these are clearly recorded in the final documentation. Monthly reviews against performance criteria. Select staff to ensure competence of those undertaking work outside Worcestershire. Maintain strong links with the customer's monitoring staff. Intervene early with corrective action

This page is intentionally left blank



WRS Board 29th June 2023

WORCESTERSHIRE REGULATORY SERVICES REVENUE MONITORING APRIL – MARCH 2023 & ANNUAL RETURN

Recommendation

It is recommended that the Board:

- 1.1 Note the final financial position for the period April March 2023
- 1.2 Approve the 2022/23 refund of £52k to the participating Councils.

Council	Refund from 2022/23 £'000
Bromsgrove District Council	7
Malvern Hills District Council	7
Redditch Borough Council	9
Worcester City Council	9
Wychavon District Council	12
Wyre Forest District Council	8
Total	52

1.3 Approve the creation of a reserve of £120k to address the additional impact of the likely pay award for 2023/4, and to add £10k to the reserve for replacement dog warden vans to address cost increases due to procurement delays.

Contribution to **Priorities**

The robust financial management arrangements ensure the priorities of the service can be delivered effectively.

Introduction/Summary

This report presents the final financial position for Worcestershire Regulatory Services for the period April – March 2023. In addition, a number of financial statements are appended to this report.

Background

During the financial year, quarterly financial reports are presented for consideration by the Partners and the Joint Board.

Report

The following reports are included for Joint Board's Attention:

- Revenue Monitoring Statement 2022/23 Appendix 1
- Annual Statement 2022/23 Appendix 2
- Annual Statement Analysis 2022/23 Appendix 3
- WRS Income Analysis 2022/23 Appendix 4
- Reserve Statement Appendix 5

Revenue Monitoring

The detailed revenue report is attached at Appendix 1. This shows a final outturn refund of £182k, this represents 5.2% of the actual budget and is mainly due to:

- The inability to recruit like for like numbers of employees to backfill capacity committed to grant funded or other income generated work.
- The outturn underspend is £151k greater than that forecasted at qtr 3. This is due to additional income of £90k, £45k additional income in relation to Planning Enforcement, £28k for AQ Monitoring Station funded by Wychavon and an additional £10k for bereavements.
- Any grant funded expenditure is shown separate to the core service costs as this is not funded by the participating Councils.
- As requested by the Board Appendix 1 details explanations relating to the variances.
- It is proposed that the £182k is allocated as follows:

Agenda Item 8

i. To transfer to WRS Reserves:
 £10k towards a stray dog van
 £120k to fund 23-24 pay award

In 2022/3, the service had to ask partners for additional funding to address the pay award (£1,925 on each spinal point,) as the 2% uplift originally budgeted for was not sufficient. In November, it was not anticipated that employers would make a similar offer in 2023/4, so the budget increase was 2% again.

The service has been trying to buy its replacement dog vans via a government procurement framework that offers better prices than buying direct from suppliers. However, delivery dates have been pushed back on multiple occasions and we have now reached a point where we can wait no longer, so some additional funding is required to purchase directly from suppliers.

i. The remaining £52k, is proposed to be refunded back to partners as per below:

Bromsgrove District Council	£7,562
Malvern Hills District Council	£6,772
Redditch Borough Council	£9,111
Worcester City Council	£8,597
Wychavon District Council	£12,079
Wyre Forest District Council	£7,853

The refund to partners takes into account the adjustment for the overspend on Pest Control and all other charges to partners.

All partners have been advised of all recharges and refunds for completion of their statement of accounts.

Financial Implications

None other than those stated in the report

Sustainability

None as a direct result of this report

Contact Points

Peter Carpenter – peter.carpenter@bromsgroveandredditch.gov.uk



	J	>
(\boldsymbol{C}	2
	a	
	Ξ	5
	\overline{C})
	$ar{arrho}$	<u> </u>
	Ξ	+
	a)
	=	2
	_	J
	C	0

Direct Expenditure Employees	£'000	£'000	£'000	
Salary	3,164	3,077	-87	Saving due to employees working of comf grant working work.
				Due to backfilling of staff working on grant funded work & other
Agency Staff	0	281	281	contractural work eg Food recovery programme, contaminated land. Ukrainian Work much of this is ofsett in the income line
Employee Insurance	25	4	-20	iand, Orialisan work much of this is disettin the income line
Sub-Total - Employees	3,189	3,363	174	
Premises				
Rent / Hire of Premise	67	66	-1	
Cleaning	1	0	-0	
Utilities	0	0	0	
Sub-Total - Premises	67	66	-1	
Tranद्मुort				
V incle Hire	21	8	-12	
hicle Fuel	8	7	-1	
Road Fund Tax	1	0	-1	
venicle Insurance	5	4	-1	
₩hicle Maintenance	3	1	-2	
Car Allowances	67	43	-24	Staff working patterns changed
Sub-Total - Transport	104	63	-42	31
Supplies and Services				
Furniture & Equipment	32	68	36	Essential calibrations / AQ monitoring station £28k recovered in income from Wychavon
Clothes, uniforms and laundry	2	1	-1	•
Printing & Photocopying	17	20	2	
Postage	11	11	0	
ICT	55	72	17	Additional office 365 licences for temp staff
Telephones	21	14	-7	
Training & Seminars	23	14	-8	
Insurance	20	3	-17	
Third Party Payments	177	178	0	£115k BDC hosting / £63k WFDC ICT hosting.
Sub-Total - Supplies & Service	357	381	24	

Variance

Full Year Budget 22-23 Committed Expenditure Apr - Mar 23

\triangleright
$\overline{\mathbb{O}}$
\supset
Q
\overline{a}
#
$\overline{\mathbf{\Phi}}$
\Rightarrow
_
∞

	Full Year Budget 22-23	Committed Expenditure Apr - Mar 23	Variance	
Contractors				
Dog Warden	121	114	-7	
Pest Control	103	103	0	
Taxi / Alcohol / & Other Licensing	70	57	-13	
Other contractors/consultants	3	10	8	
Water Safety	5	6	1	
Food Safety	1	0	-1	
Environmental Protection	12	55	43	Bereavement / Works in Default to be charged to relevant partners, offsett in Income
Grants / Subscriptions	13	18	5	
Advertising, Publicity and Promotion	6	9	4	
Sub-Total	332	371	39	
Income				
Tigining Courses / Bereavement / Works in Default / Sewer Baiting etc	-543	-919	-376	Additional contract for Planning Enforcement £149k and Ukrainian work £127k - See Append 4 for breakdown
Sub-Total	-543	-919	-376	
Service Dotal	3,507	3,325	-182	
Refund to Partners	0	52	52	
23-24 Pay Award Reserve	0	120	120	
Stray Dog Van Reserve	0	10	10	
Sub-Total	0	182	182	
Net Position	3,507	3,507	-0	

Append 2

Worcestershire Regulatory Services Annual Return For Year Ended 31st March 2023

Accounting Statement For Worcester Regulatory Services

		31st March 2022 £	31st March 2023 £
	1 Balances brought forward	322,673	505,272
Page 107	2 (+) Income from local taxation and / or levy	0	0
	3 (+) Total other receipts	5,608,663	4,707,737
	4 (-) Staff costs	4,325,174	3,827,726
	5 (-) Loan interest / capital repayments	0	0
	6 (-) All other payments	1,100,889	922,915
	7 (=) Balances carried forward	505,272	462,369

This page is intentionally left blank

Worcestershire Regulatory Services - Annual Return

Agenda, Item 8

Regulatory Services Income received 22-23

Regulatory derivides informe received 22 25	
Income from Partners	£
Budget	3,507,136
Refund of Savings	-181,974
Pension Backfunding	29,200
Bereavement/ Public Burials	38,913
Marlpool - Redditch	3,644
Pest Control Overspend - Bromsgrove, Wychavon & Redditch	14,252
Planning Enforcement - Bromsgrove & Redditch	150,019
Employee for Animal Activity	39,888
Employee for Income Generation Officer	33,577
Additional Gull Work - Worcs City	70,000
Air Quality Monitoring, Worcester Road - Wychavon	28,357
Ukrainian Support Work - Malvern, Wychavon, Bromsgrove & Redditch	126,524
	3,859,536
Grant Income	£
Worcestershire Works Well	10,000
Covid Grant - Track & Trace	95,136
Covid Grant - Covid Advisors	83,671
Covid Grant - WRS Loss to Follow Up	138,522
Covid Grant - Enforcement Team	81,674
Covid Grant - Comms Officer	15,643
Covid Grant - Events	36,619
FSA Funding Award Prioritisation	16,235
Severn Trent - Sewer Baiting	14,000
Govern Horit - Gower Bailing	491,501
Other Income	£
Stray Dog Income	54,457
County - Mgmt / Admin / Legal etc	53,200
County - Safety at Sport Grounds	20,000
Planning Support Work	40,353
Contaminated Land Work	50,636
PPC Work	5,099
Sale of Stray Dog Van	2,750
Primary Authority work	20,441
Training / Risk Assessments of Water Supplies / Burials etc	7,888
Vet Fee Inspection Costs Recovered	17,332
Pest Control	20,865
Food Training Courses / Certificates / Food Hygiene Rating / Hospitality Content Project	14,555
Licensing - Pre-App Advice	927
Support for Comf Grant Funded Work	38,234
Sale of Laptops / Taxi Database / Victorian Fayre	9,964
	356,700
Total Pay 2 Accounting Statement	4 707 727
Total Box 3 Accounting Statement	4,707,737
De mulatama Camida ao Espailancia a CO CO	
Regulatory Services Employees 22-23	
Box 4	£
Employees Related Costs	3,827,726
	3,827,726
Regulatory Services Other Costs 22-23	

Regulatory Services Other Costs 22-23

Box	6

Premise Related Cost Transport Related Cost Supplies & Service	Page 109	66,079 19,813 837.022
Supplies & Service	9	922,915



Agenda Item 4 Worcestershire Regulatory Services Income Received 22-23

Income from Partners	£
Budget	3,507,136
Refund of Savings	-181,974
Pension Backfunding	29,200
Bereavement/ Public Burials	38,913
Marlpool - Redditch	
Pest Control Overspend - Worcs City, Malvern, Wychavon & Redditch	3,644
	14,252
Planning Enforcement - Bromsgrove & Redditch	150,019
Employee for Animal Activity	39,888
Employee for Income Generation Officer	33,577
Additional Gull Work - Worcs City	70,000
Air Quality Monitoring, Worcester Road - Wychavon	28,357
Ukrainian Support Work - Malvern, Wychavon, Bromsgrove & Redditch	126,524
=	3,859,536
Grant Income	C
Severn Trent - Sewer Baiting	£ 14,000
FSA Funding Award Prioritisation	16,235
FSA Fulluling Award Filontisation -	30,235
-	30,233
Other Income	£
Stray Dog Income	54,457
County - Mgmt / Admin / Legal etc	53,200
County - Safety at Sport Grounds	20,000
Planning Support Work	40,353
Contaminated Land Work	50,636
PPC Work	5,099
Primary Authority work	20,441
Training / Risk Assessments of Water Supplies / Burials etc	7,888
Vet Fee Inspection Costs Recovered	17,332
Pest Control	20,865
Food Training Courses / Certificates / Food Hygiene Rating / Hospitality Content Project	14,555
Licensing - Pre-App Advice	927
Support for Comf Grant Funded Work	38,234
Sale of Laptops / Taxi Database / Victorian Fayre	9,964
	353,950
Total Income	4,243,721
2022/23 Base Budget from Partners	-3,325,162

Total Income Excluding Budget

918,559



Worcestershire Regulatory Services 22-23

Earmarked Reserve	Balance 1st April	Transfers Out	Transfers In 2022/23	Balance 31st March
	2022	2022/23		2023
	£	£	£	£
Worcs Works Well	57,660	-3,592	10,000	64,068
LEP	10,297	-1,000		9,297
WRS General Reserve	130,647			130,647
Better Business For All	2,859			2,859
Stray Dog Van	70,000		2,750	72,750
Brexit	40,000			40,000
Licensing	15,000			15,000
Food Inspections	25,000			25,000
Make it Worcestershire	3,808	-2,000		1,808
IT Ę ŋhancement Project	150,000	-49,060		100,940
Togal	505,271	EE 650	12,750	462,369
	505,271	-55,652	12,750	462,369
 Conditional Reserve	4,627			4,627
Total Earmark Reserve & Conditional Reserve	509,898	-55,652	12,750	466,996

This page is intentionally left blank

Worcestershire Regulatory Services

Supporting and protecting you

WRS Board

Date: 29th June 2023

Title: Worcestershire Regulatory Services Annual Report 2022/3

Recommendation

That the Board note the Annual Report for 2022/3 and agree that a copy be forwarded to each Chief Executive of the 6 partner authorities and to the wider elected member base in their areas.

Contribution to Priorities

Not applicable

Summary

Under the Worcestershire Shared Services Partnership Service Level Agreement, the Head of Worcestershire Regulatory Services and the Lead Finance Officer for the host authority, Bromsgrove District Council, are required to submit to the Joint Board an annual report that covers the performance of the shared service and provides a summary of the finances. This report covers the period from 1st April 2022 to 31 March 2023. If endorsed by the Board, a copy will be forwarded to each Chief Executive of each member authority and the authors would request that members use their usual channels within their authorities to distribute the report to the wider elected member cohort.

Report

Under Clause 11 of Part 1 of the Shared Services Partnership Agreement, the Joint Board is required to receive a report at its annual meeting which will be held no later than 30 June. The report covers the period from 1 April 2022 to 31 March 2023. The annual report is co-signed by the Head of Worcestershire Regulatory Services and the Lead Financial Officer for the Host Authority as required by the legal agreement.

The report covers the performance of the service for that period, both in terms of KPIs and highlights of activity, a short summary activity report appearing at Appendix 5, which we limit due to the detail that Board members will see in the Activity Data Report. Some detail of the performance indicators has also been covered by the Activity data.

Last year saw the winding down of the formal response to the global Covid 19 pandemic, which required some resources to be committed

WRS Board: June 2023

Page No.

but to a limited extent, and many of the dedicated staff who served during the pandemic moved on. Where possible, the service did make staff aware of other job opportunities with the partners as we felt that, given the difficulties recruiting staff, it was important that we tried to keep good people in the local authority family if they were willing and there were suitable opportunities.

The service took on several new work-streams during the year, utilising some of the staff we recruited during the pandemic. The planning enforcement pilot for Redditch and Bromsgrove, and the Homes 4 Ukraine support for Redditch, Bromsgrove, Malvern Hills and Wychavon, has been delivered in this way, with support from experienced WRS managers.

Despite these additional commitments, performance has remained good in most areas. Food business compliance rates remain high. Taxi license renewals have been dealt with in a reasonable time in the main. The taxi fleet appears to be generally in good order, although the number of vehicles that failed either when submitted to a garage for interim test or, to a lesser extent, whilst in-service has increased again, with one partner area standing out. This is almost certainly a result of the financial pressure on members of the trade due to the current cost of living pressures.

As with previous years, complaints against the service are significantly exceeded by compliments. The main issues for complainants related to people:

- Unhappy with our response to their complaint about nuisance,
- Having issues with one of our pest controllers
- Having to pay to recover a stray dog.

Nuisance complaints were numerous last summer and this, combined with the drive to complete the Food Recovery programme as required by the Food Standards Agency, meant that resources last summer were spread very thin. This led to a fall in non-business customer satisfaction to only 59.2%. Managers will continue to work to address this. The nature of the service is such that we will never be able to make everyone happy because a significant proportion of nuisance complaints will not amount to a statutory nuisance, but we know that we can improve our performance in this area.

The indicators for licensed premises and noise complaints have been in place long enough now for us to establish good baselines. We have said previously that the former of these indicators, linked to the Crime & Disorder agenda, demonstrated that, post pandemic lockdowns where hospitality premises were closed for long periods, the general tolerance of noise and similar activities from this type of premise had reduced. This appears to be slightly less prevalent for the last year, with our more urban districts, returning figures around average and our

WRS Board: June 2023
Page 116

more rural districts returning figures at average or slightly higher. It still shows that 90% plus of premises across the County are still well run and controlled by their operators, and we know from interactions with Police colleagues that concerns tend to be limited to smaller numbers of premises.

The figures can now be used, along with intelligence, to focus enforcement resources proactively, to tackle any individual problem premises, although these are relatively few and most complaints relate to nuisance issues or anti-social behaviour, which is a police matter.

Looking at last year's figures for noise complaints against population, the rate for Malvern Hills is low compared to previous years and numbers for other areas appear around average to slightly below average. Domestic noise represents more than half of complaints and, as we have illuded to in Activity Data Reports this year, noise from dogs and from audio devices remain key drivers of this. With commercial premises it tends to be a small number of these that certain residents have concerns about, and things like a change of DPS in a pub and the business looking at more diverse ways of bringing in revenue can lead to friction with the local community. Overall, it still suggests however, that the environment for Worcestershire residents is good.

The Annual Report also gives a summary of the financial position, the key achievements and covers issues relating to human resources. There are also sections on risk management and equalities. The Report will be published on the WRS website and will be shared with other partners e.g., Worcestershire LEP. A press release will be sent out to accompany the publishing of the report. Putting the report into the public domain meets the requirement in the Regulators Code, made under the Regulatory Enforcement and Sanctions Act 2008, which requires local authorities to publish summary information about their regulatory activities each year.

Financial Implications

The financial implications are contained within the Annual Report.

Contact Points

Simon Wilkes, Head of Worcestershire Regulatory Services

Tel: 01562-738088,

email: simon.wilkes@worcsregservices.gov.uk

Background Papers

WRS Annual Report 2022/3

WRS Board: June 2023			
	_	Page No.	



Page 119

Worcestershire Regulatory Services

Supporting and protecting you

ANNUAL REPORT

2022/23

Making Worcestershire a healthy, safe and a fair place to live where businesses can thrive

		Page
	Introduction	3
	Key Achievements & Performance	5
	Performance Management & Audit	10
	Service Delivery Highlights	12
	Financial Management	25
	Workforce Planning and Human Resources Management	25
	Accommodation	26
U	Business Transformation	27
Page	Risk Management	28
120	Equality and Diversity	28
	Next Steps	29
	Appendix 1: Structure (1st April 2022) Appendix 2: Risk Log Appendix 3: Revenue Out-turn 2017/18 Appendix 4: Agreed WRS Budget 20117/18-2020/21 Appendix 5: Activity summary by individual partners	30 21 35 38 41

Page 121

INTRODUCTION

This Annual Report has been produced for the Joint Board in accordance with clause 11.1 of Part 1 of the Worcestershire Shared Services Partnership Agreement. The report covers the progress and performance of Worcestershire Regulatory Services (WRS) for the period 1st of April 2022 up to the 31st of March 2023 and reports operational activity by the relevant service elements for the financial year. The report summarises key performance data for WRS and provides a summary of the financial position. The report also meets the requirement of the Regulators Code, which requires local authorities to publish a summary of their regulatory activities on an annual basis.

At the beginning of the year, we felt that 2022/3 was likely to be the first truly post-pandemic year, but there were still tinges of response like the continuation of the Local Response Team, which meant that Covid 19 was still in the background. We managed to continue to find roles for some of those staff who had joined us in roles like Covid Advisor and local Contact Tracer, supporting several partners with the Homes for Ukraine initiative and our pilot on taking on Planning enforcement activity for Redditch BC and Bromsgrove DC. More on the success of these projects will be found within the body of the report. As well as this activities continued to be delivered, with work on the food recovery plan going forward and the usual high levels of nuisance complaints. In other areas, we managed to keep all of our new customers for our income generation programme, and we continued to look at opportunities for more.

Looking forward, whilst our key strategic priorities remain the same, at a tactical level we will look to shape our work slightly differently to address the key cross cutting issues identified in the strategic assessment. Following the service plan, these are:

- Supporting a safe and vibrant night-time economy
- Promoting the responsible sale, breeding, and ownership of dogs
- Promoting safe and clean communities

As we continue to support legitimate businesses and residents, particularly the vulnerable, where we are able and at the same time, we will tackle those who break the law, ignore best practice, or adversely impact the environment. Central to this approach remains the availability of accurate data and intelligence sharing. Our intelligence unit coordinates, and analyses intelligence obtained by WRS officers and external agencies, helping managers to target WRS resources more effectively and to forge links with other enforcement agencies and partners to share intelligence and target enforcement action. This is becoming more and more embedded at the heart of what we do.

Simon Wilkes
Peter Carpenter
Lead of Regulatory Services
Lead Financial Officer

KEY ACHIEVEMENTS FOR WRS IN 2021/22:

These are covered in the sections below.

PERFORMANCE

Our ability to report performance remains underpinned by the IDOX UNIform management information system, providing Joint Board members with a clear picture of the work being undertaken by WRS. Our key performance measures continue to focus on customer satisfaction and the positive compliance of businesses. Previous results appear in brackets in the relevant box providing a comparative view of performance over time. Members will note that this was the last transitional year for some systems like food interventions post-pandemic, so figures are not comparable with earlier years. Our original feeling at the beginning of the year was that this would be the first truly post-pandemic year, but Covid 19 has cast a long shadow and we continued to have some, albeit limited involvement. However, as of 1st April 2023 all support funding ends, so this coming year will truly be our first post-Covid year.

		Measure	Figure	Commentary
<u>.</u>	1	% of service requests where resolution is achieved to non- business customers satisfaction	59.2 %, (61.6, 74, 69.5, 63.0. 75.4, 78.9, 78.2, 77.4)	Based on an average score for 6 questions relating to the interaction of the service with non-business customers. 63.5% found their contact with WRS helpful, down from
20				69.5% last year. 72% found the information and advice provided easy to use, down from 77.4% last year. 57.7% felt that the length of time to address their problem was
)				satisfactory, up from 54.5% last year, and 65.1% (4.5% points better than last year,) felt that the speed of initial response from WRS was satisfactory. Last Summer was
				busy but officers were only able to resolve the issues for around 40% of those who responded to the survey, which will always lead to worse figures. Also, the service had
				another go at digitising our customer satisfaction approach and yet again response numbers plummeted, so this is based on only 138 responses. It seems we have little
				option but to continue to use paper feedback forms. Managers will look at how to improve performance in a number of these areas and continue to try to manage
				public expectations around what is achievable with nuisance issues as many of these will never be resolved
L				to the satisfaction of the complainant.

	2	% of service requests where resolution is achieved to business customers satisfaction	98.1 %, (98.2 98.4, 97.4, 97.2, 97.7, 97.1 97.9, 97)	Based on an average score for 9 questions relating to the interaction of the service with business customers. This year fewer than previous numbers (352) of businesses replied to our questionnaires. Of those who responded, 98.3% (97.7% last year,) felt that their business had been treated fairly and 98.6% (98.5% last year,) of customers felt staff were polite in their dealings with them and informative. Some 98.3% (98.7% last year,) of customers found the information and advice we provided easy to understand and 97.9% (98.1% last year,) found their interaction with us helpful. 96.% (96.7% last year,) were happy with the speed of our responses and, of those who made enquiries rather than being visited,
Page 123	3	% Food businesses broadly compliant at first assessment/inspection	Bromsgrove 99.3% (99.3, 98.4, 97.1, 97.2, 98.7 99.1,) Malvern Hills 97.8% (98.4, 98.6, 98.1, 97.2, 97.0, 97.7,) Redditch 97.1% (97.5, 97.6, 95.6, 96.0, 96.7, 97.6,) Worcester City 99.0% (98.4, 98.4, 97.5, 98.0, 98.0, 98.6,) Wychavon 97.6%	96.3% (97.3% last year,) were satisfied with the response. As you can imagine, as a regulator we cannot always tell businesses what they want to hear. The Service has been following the Food Standards Agency roadmap to normal processes following the moratorium on the normal food inspection programme. This ended on 31st March 2023. Originally, it was anticipated that, at this point, of Practice on Local Authority Food Law enforcement would come into play, however, this has been delayed for 12-months. The figures are, strictly speaking, bot fully comparable with previous years as the Roadmap to
			(98.2, 99.2, 98.0, 97.4, 97.8, 98,) Wyre Forest 98.5% (98.6, 98.2, 98.1, 97.7, 97.2, 98.1,) Worcestershire 98.3% (98.5, 98.5, 97.5, 97.3, 97.6, 98.2,)	recovery was not structured in the same way as a normal intervention programme, however, we continue to highlight the high level of compliance amongst our local food businesses.
	4	% of food businesses scoring 0,1 or 2 at 1st April each year	Bromsgrove 0.7% (0.7, 1.4, 2.9, 3.6, 1.3, 0.9, 2.9,) Malvern Hills 2.2% (1.6, 1.6, 1.9, 2.8, 3.0, 2.3, 3, 2.4) Redditch 2.9% (2.5, 2.4, 4.4, 5.1, 3.3, 2.4, 4.9,)	Food premises scoring 2 or below on the Food Hygiene Rating System are deemed to be at risk of not producing safe food and are subject to further intervention until such time as they meet requirements or face formal action. As mentioned above, because of the roadmap and the suspension of the normal processes, these figures are not

Page 124

			performance overall on non-business customer
			satisfaction.
8	Review of register of complaints and compliments	28 complaints (25, 42, 44, 27, 25, 31, 17, 24, 47, 70)	This is our longest running performance indicator in this This e like previous years. The majority of complaints related to issues with responses to nuisance
		116 compliments (134, 161, 163, 128, 138, 103, 51, 57, 36, 24)	problems. A further small number related to dog warden services and then odd ones from other service areas.
9	Staff sickness absence at public sector average or better	2.93 days per FTE (5.2, 1.9, 4.4, 4.12, 12.45, 5.95, 2.3, 3.9, 7.7, 9.5)	A pretty good year for sickness in the team, well below last last (3.71 days/FTE.) As we said, last year several staff had surgery during Q4, put back following the pandemic so this pushed our figures above the average. None of workforce, it will happen from time to time.
10	% of staff who are satisfied with working for WRS	92% 97.5%, 93.5%, 98%, 88%, (NB: Annual figures for 2017/18 and before, 80%, 85%, 77%, 82%)	Our staff cohort has shrunk back down post-pandemic, although we still have additional people in place for some of our projects. 48 responses were received from the slightly more than 80 staff. As ever, some did not respond to all the questions. This score for this measure is based on those who scored 5/10 or better for the question in the staff survey which asked, are you satisfied with working with WRS (score is from 0 to 10.) 66% (31/47,) scored this question at 8/10 or higher. Due to current time constraints, we have yet to do more detailed analysis of broader staff comments, but it is good to know that many are happy working for the service.
11	% of licensed businesses subject to allegations of not upholding the 4 licensing objectives	Bromsgrove 7.2% (5.9, 5.4, 6.8, 8.7, 6.73, 3.8, 7.9) Malvern Hills 4.1% (5.1, 3.5, 5.7, 4.8, 4.94, 3.6, 3,) Redditch 8.1% (9.5, 8.3, 8.5, 7.1 8.65, 2.7, 8.1,) Worcester City 8.5% (10.0, 5.7, 8.8, 8.1, 8.19, 5.8, 9.4,) Wychavon 8.2%	Linked to the Crime & Disorder agenda and introduced following discussions with elected members, this measure is now in its eighth year. We previously explained to members that, after pandemic lockdowns where hospitality premises were closed for long periods, the general tolerance of noise and similar activities from this type of premise seemed to have reduced, so as these businesses sought other activities and uses of their outside spaces to increase revenue, this made residents living in the vicinity

		(6.3, 3.7, 4.2, 4.0, 4.97, 4.0, 5.5,) VWre Forest 9.4 % (9.1, 5.1, 8.5, 7.0, 8.29, 5.8, 9.4,) Worcestershire 7.6 % (7.5, 5.0, 6.8, 6.4, 6.78, 4.4, 6.9,)	unhappy. This appears to be slightly less prevalent for last year, with our more urban districts, returning figures around average with our more rural districts returning figures at average or slightly higher. It still shows that 90% plus of premises across the County are still well run and controlled by their operators, and we know from interactions with Police colleagues that concerns tend to be limited to smaller numbers of premises.
12	Rate of noise complaint per 1000 head of population	Bromsgrove 2.26 (2.25, 2.56, 1.96, 2.7, 2.82, 3.0, 2.7, 3.1) Malvern Hills 1.93 (2.29, 2.45, 2.07, 2.2, 2.39, 3.0, 2.3, 3.9) Redditch 3.09 (3.61, 3.67, 2.97, 3.2, 3.61, 4.1, 3.7, 3.5) Worcester City 3.40 (3.47, 3.1, 2.78, 3.2, 3.13, 4.2, 4.0, 2.9) Wychavon 2.07 (2.45, 2.08, 2.01, 2.1, 2.46, 2.7, 2.6, 2.5) Wyre Forest 2.75 (2.65, 2.71, 2.37, 2.6, 3.23, 3.4, 3.0, 3.0) Worcestershire 2.57 (2.9, 2.74, 2.35, 2.7, 2.93, 3.4, 3.1, 3.8)	The rate for Malvern Hills is low compared to previous years and numbers for other areas appear around average to slightly below average. Domestic noise represents more than half of complaints and, as we have illuded to in Activity Data Reports, noise from dogs and from audio devices remain key drivers of this. With commercial premises it tends to be a small number of these that certain residents have concerns about, and things like a change of DPS in a pub and the business looking at more diverse ways of bringing in revenue can lead to friction with the local community. 1,535 noise cases were received during 2022/23 (266 fewer than the previous year), with 1,014 (or 66%) relating to noise from domestic properties.
13	Total Income	12.73% Note: £384,185 as a % of previous budget of £3.017M Using the current net budget figure (3.325M,) the figure yielded is 11.6%	This figure does not include the income for work derived from partners like the Homes 4 Ukraine work or the pilot work on planning enforcement. This is purely money raised from outside of the partners.

14	Cost of regulatory services per head of population.	Based on outrun cost of £3.325M	This is the amount spent by the partners following the off-
		against the current population	setting of cost with income, then divided by the mid-year
		estimate of 603,000 the service	estimate we currently use for other work. It is difficult to
		cost is:	benchmark this figure with other authorities as WRS
			functions are not all of those reported in the relevant part
		£5.51 per head	of the RO return to DLUHC.

PERFORMANCE MANAGEMENT

Strong management of performance is vital for the success of this service, ensuring that customers are satisfied, and partners are reassured by the cost-effective delivery of the service on their behalf. Whilst everyone must accept responsibility for managing performance, the WRS management team is committed to driving performance forward so that a high standard of service delivery can be maintained. As can be seen from the figures above, the main challenge for the service is to improve the perception of non-business customers have of our performance, so this will be a key task for managers in 2023/4 and beyond.

Management team meetings are used to review performance against the service plan and to highlight any issues of concern. Principal Officers (first line managers) attend these wider management meetings to ensure a two-way flow of information between management and staff. This has been supplemented throughout the pandemic with a weekly informal meeting of the Head of Service and Team Managers to ensure everything is kept under review, which has continued. Teams have their own detailed plans that sit below the service plan signed off by Joint Board. Progress against this is monitored by Team Managers and Principal Officers.

The Management team also looks to the strategic direction of the service and ensures that the operational and financial resources available to partners are used in the most efficient manner to achieve both their individual strategic aims together with WRS priorities.

Continued refinement of our IT platform ensures our ability to report to Joint Board on our performance measures and that this remains accurate. The Uniform system operates well across all functions, but it is somewhat antiquated. Consideration was given to replacement but in the current financial dimate this is co-prohibitive when we have a system in place that does the job, albeit is a little dunky at times. The service also subscribes to the national IDB intelligence database, enabling it to share intelligence with other local authorities in the region and nationally so that common issues and individuals can be identified and work to deal with them co-ordinated. DLUHC is looking to encourage the broader use of the system, especially at district council level, and has continued to fund access for district council Housing Standards teams to help them better engage with colleagues in Trading Standards services where enforcement responsibility for estate agency, tenant fees and energy efficiency of buildings sits.

There are a wide range of bodies to which the service must report data (e.g., Food Standards Agency, Department of the Environment, Food and Rural Affairs, Health and Safety Executive, Department for Business, Innovation and Skills, Gambling Commission etc.). All statutory reports are submitted to ensure that WRS continues to

except for the Health and Safety Executive continue to require individual returns for each partner. WRS provides these as necessary.

A short summary of activity data is included at Appendix 5 to avoid duplication with the wider and more detailed set of activity data that is provided in the final Activity Data Report for 2020/21, which members will receive at the same meeting where this Annual Report is presented.

Internal Audits

There was one audit for Licensing that was carried out in accordance with the Worcestershire Internal Audit Shared Service Audit Plan for Bromsgrove District Council for 2022/3. The audit was a critical friend review of how the licensing service deals with the animal licensing regime. As members will be aware, Government modernised a range of business activities involving animals including breeding, boarding and sales, creating a whole new regulatory framework using regulations made under the Animal Welfare Act 2006. The Animal Welfare (Licensing of Activities Involving Animals) (England) Regulat the heart of business operations for things like dog breeding and boarding, catteries, and pet shops. The regulations also cover more specialised premises like riding establishments and replaced several separate regulatory regimes created in the 1950s and 1960s.

mbers can be reassured that the Audit team

were very positive and very supportive and there were no major adverse comments needing significant intervention. They were happy that the processes developed were good and found some positive suggestions for improvement.

SERVICE DELIVERY HIGHLIGHTS

There have been many highlights throughout the year that showcase the work of our teams and illustrate the breadth of their responsibilities. We also feature the other work-streams taken on, including elements of pandemic control work.

Community Environmental Health Team

The Community Environmental Health Team were kept incredibly busy throughout the year across the whole range of environmental health work.

Food Safety

Page 128

One impact of Covid was all Local Authorities having a long list of overdue inspections. Whilst many of the businesses were closed for a period, many continued to provide takeaway services. The FSA advised that routine inspection programmes were to be suspended. Post pandemic the FSA implemented a two-year FSA Inspection Recovery programme (April 21-March 23).

We have had to provide quarterly progress reports to FSA which will continue going forward in coming year.

The total of overdue interventions across the county at start of 2022-23 financial year was over 3,500 existing registered businesses. During any year we also expect to deal with 700-900 new business registrations. As we have always had a high level of FHRS compliance, the numbers with A/B (low FHRS) scores were <5% of our total. Officers were, therefore, able to conduct a wide range of visits across all FHRS ratings.

Covid brought major challenges to food businesses, although many were able to diversify and survive. Now businesses face an economic crisis with staff shortages, increased fuel costs and inflationary food costs of up to 20%, all in a declining market. Premises are adapting by reducing opening hours, changing from restaurant to takeaway, revising menus and suppliers. There are signs of increasing closures of businesses although currently the numbers are being matched by new premises registrations.

We no longer base our food intervention programmes solely on inspection dates set in the national Food Law Code of Practice which are automatically generated by our IT system. We also record and consider intel through Tactical Assessment programmes. This opens up many options including sectoral approaches (e.g., geographical, new premises, ethnics, bakeries, small retail), specific projects (e.g., sampling, FHRS sticker checks, arising from complaints). The FSA is now considering a similar model as part of its ABC Review and in November they visited WRS to see how our system worked.

Between April 2022 and end March 2023 WRS completed 2058 inspections. This figure includes both site visits and assessments of low-risk premises done by remote monitoring, e.g., questionnaires. Whilst the data below indicates we continue to have high levels of compliance officers report they are finding more premises with major non-compliances, particularly in the independent sector.

30 Food Notices were served to bring businesses into compliance, with 668 New Food Registrations being received.

Exports

We continued to provide an export certificate service throughout the year, an essential function which enables Worcestershire businesses to trade overseas. Eight officers have now undergone training and been re-certified by APHA to sign certificates for fish and egg related exports.

Local Outbreak Response Team

We retained a commitment to the team of officer time to be drawn down as required by the team. Officers were asked to engage on one or two activities, but input was limited for the period.

Nuisance

The surge in nuisance demand continued throughout the summer of 2022, with high numbers of complaints about noise from licensed premises remaining a notable feature. This resulted in an unprecedented backlog of cases. Abatement Notices were served for issues including noise nuisances from amplified music on licensed premises, barking dogs, accumulations, and insufficient drainage arrangements.

o able to provide expertise in advising

a local business in preventing light nuisance to residents where a film company was using their premises to film at night. We continued to receive a significant number of complaints concerning pubs having live music events in their gardens, often where they were fundamentally unsuitable for such events due to the proximity of neighbouring residential premises. We adopted a proactive intelligence-led approach to monitoring various large-scale events planned through the summer and served abatement notices in respect of noise from fans in Evesham, a cockerel crowing at a café in Bromsgrove, noise from barking at kennels and odour nuisance in here we had been able to intervene

and resolve the case.

A landowner in Worcester was served with a notice in respect of controlling rats and a Simple Caution was issued in respect of a long-running nuisance case involving barking dogs in Worcester. We also dealt with disturbance from a warehouse rave, carried out a BS4142 noise assessment on an industrial company in Evesham and investigated smoke nuisance from a business directed to burn tomato plants by The Animal and Plant Health Authority in Throckmorton.

Several complaints were received in year concerning smoke/odour from newly installed log burners at domestic premises around the county. It is believed that these may be driven by the rise in fuel costs, and the situation is being monitored to establish if this is going to become an increasing problem.

Health and Safety at Work

The team were faced with some very complex and challenging health and safety accident investigations throughout 2022/3, some of which have involved fatalities and of these can be shared once they have progressed through the legal process.

WRS officers were also instrumental in the process of ensuring that the sadly now defunct professional Worcester Warriors Premiership rugby team could fulfil their home fixtures by working with the safety officer at the club to maintain the General Safety Certificate for Sixways as the club unfortunately passed into Administration. This Safety at Sports Grounds work is carried out on a contract basis by WRS on behalf of Worcestershire County Council who have the legal responsibility for issuing safety certificates. Our ongoing work secures events being held safely at Sixways Stadium.

Events and Safety at Sports Grounds

The team continue to monitor events, working with organisers to ensure that they are properly managed, meet legal requirements and run smoothly, safely and without causing unnecessary disturbance. These have included numerous music festivals across the county, a Passion Play in Worcester which included checking the risk assessment for a mock crudifixion and events planned for the Three Counties Showground. Your Officers also provide the Safety at Sports Grounds function for Worcestershire County Council which has included working with Worcester Warriors Rugby Club, Bromsgrove Sporting and Kidderminster Harriers Football clubs (the latter during their FA Cup run and televised match at home to a Premier League club) and Worcester Racecourse.

Primary Authority

age

We continue with our successful Primary Authority Partnerships (PAPs) in the food sector. Existing PAPs include Alimenti, Aspens, My EChef, Servest, Venture Events Catering, Mindful Chef (online healthy meals), Kelsius (international company offering temperature control equipment) and NeoKare (processing of baby milk). Some of these are multiple site operators, others are SIME with less than 10 employees, demonstrating the range of businesses to which WRS can offer support. Our Principal Officer (Food) is also part of a national network of PA authorities and will be chairing this panel going forward.

After forming a Primary Authority Partnership with Halfords, officers continue to offer assured advice to the company in helping them to comply with health and safety requirements at a national level.

Working in partnership with the business community

WRS have been instrumental in working with businesses and partners to provide information and advice to assist them in compliance and in getting them back on to a business-as-usual footing post Covid restrictions. Your officers have been both sympathetic and supportive in ensuring that Worcestershire businesses can respond quickly as economic opportunities presented themselves post Covid.

It is worth noting that all the work described in the section above is carried out by a single multi-disciplinary Community Environmental Health team, with professional officers supported by their line managers balancing all of these competing demands across an extensive and challenging range of subject areas.

Technical Services Team

Environmental Permitting

The technical services team successfully completed our inspection programme for 2022-23 in January and all subsistence instructions were supplied to the partners by the agreed dates of mid-Warch. DEFRA have also determined that there would be no increase in subsistence fees again for 2023-24.

Officers have successfully identified a number of businesses in breach of the Environmental Permitting regulations. One received a formal caution and a second was prosecuted for operation of a polluting process without the required permit in place. Both of these were in Wychavon District. A third, in Malvern Hills District is being pursued through enforcement action following a pollution incident.

Alongside the environmental permitting for petrol stations the petroleum licensing function of the County Council was delivered to maximise efficiency, minimise enforcement costs and deliver improved customer service.

Local Air Quality Management

Officers have been working to complete the installation of a permanent air quality monitoring station in Wychbold following borderline air quality levels being identified over successive years. This system will provide important information on PM10 pollution and greatly enhance our understanding of air quality impact around the village. It will also provide us with real-time information when poor air quality episodes take place allowing us to provide the public with local air quality information in real-time. It is anticipated that the installation will be completed early 2023/24 with monitoring commencing immediately.

Completion of the source apportionment work (identification of pollution sources) in Worcester City has meant action planning was commenced to identify actions that can lead to reductions in those vehicle fleets that are of most significance in each area of poor air quality in the city. An Air Quality Steering Group has been set up to assist with drafting of an Action Plan to resolve the air quality issues. Whilst this work continues in Worcester with support from County, District and Public Health colleagues amongst others, we have begun traffic surveys in the other districts to enable source apportionment to be completed there.

The team were successful with a bid to Defra in funding an enhanced air quality monitoring programme in the county to support behavioural change. A grant of over £240,000 was awarded to WRS with agreement for 10% match funding by the districts. A significant amount of work went into the bid preparation during the autumn with the proposal to deliver 24 monitoring stations across the county with the ability to monitor nitrogen dioxide, particulate matter and other pollutants accurately in real time. The data collected will be reported and published in real time and enable behavioural change to be encouraged. The aim is to influence those who are vulnerable to air pollutants to protect themselves when required but also to influence those who may consider whether to contribute to pollutant release (drive a polluting vehicle) on any particular day.

Planning support on technical issues

Officers continued to support the development control process has continued throughout the year with this being the largest or second largest draws on demand of all WRS service areas from September onwards through to the end of the financial year. Alongside the reactive work, the team have continued to work with partner colleagues in production of a supplementary planning document on Air Quality for South Worcestershire and provided updates to guidance available to consultants supporting developers when tackling environmental health issues with development.

Dog Warden Service

It has been a very troublesome time for dog wardens. The previously reported annual fall in dog numbers has plateaued with a slight increase of over one hundred stray dogs reported during 2022, at 582 dogs when compared with last year. What has made this more significant is that the percentage of owners not claiming their dogs has increased to 32% which means longer stays in our kennels for the statutory 7 days. Unlike through the COVID pandemic, the rate of new dog ownership has fallen sharply and many are giving up their dogs voluntarily. The availability of kennel space for our strays has been a concern as most of our providers are animal charity organisations which help with rehoming unwanted animals. As a result, they have had capacity issues and it has been a real challenge to rehome our dogs. As has been a consistent issue, a significant proportion of those that are seized as strays were not microchipped and often had welfare concerns, which made the process of reunification where an owner has come forward, more complex due to proof of ownership issues and potential enforcement situations. We also provide Dog Warden Services for Birmingham City Council out of hours, Cheltenham Borough, Gloucester City and Tewkesbury Borough Council under contracts delivered this year.

Subsidised Pest Control & Worcester City Gull Control

Subsidised cal authorities as reported

required addition funds to cover the cost of treatment in their areas. As well as the domestic service, sewer baiting was undertaken in areas where issues had been reported by residents, pest controllers or Severn Trent Water.

Additional funding was approved by the City Council to enhance the gull control management this year which allowed an extensive programme of nest, egg and chick removal in the city centre, supported by deterrent hawking, disturbance tactics and gull proofing measures. All work was carried out in accordance with any conditions of the licences provided by Natural England where appropriate. The work was successful in bringing about significant local change such that some locations were gull free for the first time in a while. We continue to support Bath and North East Somerset under contract with their gull control work following the successes had in Worcester.

Homes for Ukraine & Planning Enforcement support

Support has continued to be provided to Bromsgrove, Malvern Hills, Redditch and Wychavon with the provision of the Homes for Ukraine scheme. This has involved host and guest checks, support and guidance as well as facilitating appropriate payments. This has been completed utilising staff formerly employed as COVID Advisors. In Bromsgrove and Redditch, former Contact Tracing and Enforcement staff have been utilised to support planning colleagues in tackling a backlog of planning enforcement issues. Most of these cases are live and going through the enforcement process.

Licensing

This year saw an increase in proactive enforcement and inspection regimes in all Districts across the County encompassing all areas of licensing including taxis, gambling premises, animal licensing businesses and caravans. Joint visits were also conducted throughout the year with partner agencies including West Mercia Police, Trading Standards, CIEH colleagues and parking enforcement teams. Focus on proactive enforcement by the Licensing team has continued with officers engaging with partners, businesses, licence holders and external agencies including Worcester Bid to tackle issues in the Night Time Economy, taxi enforcement and street trading.

The first ever Licensing Districts Chairs meeting was also held this year allowing the Licensing Chairs to discuss issues that were prevalent in all of their district areas and to look to see if any similar discussions can be had in their own Licensing meetings. The focus was on discussing areas of licensing where there were similar discussions already being had at meetings so to allow greater consistency when discussing policy matters. The introduction of the Taxi Standards and Animal Licensing are two recent exemplar consultations that show that this can be done well and provides advantages to both the Council and licence holders.

Another key milestone was the agreement by members to fund the implementation of automation of data entry for customers, thus enabling a range of services to be addressed by the client entering data in forms on the WRS website, which can then upload directly into the IDOX Uniform back-office system. This includes the automation of payments for Licensing, so Bromsgrove District Council as the host authority can collect fees for the 6 partners and pass money back to the other 5.

Hackney Carriage and Private Hire

The long-awaited Statutory Taxi and Private Hire Vehicles Standards published on the 21st July 2020 were implemented across all six districts completing the cycle of working through policy development and committee stages. This has allowed all six districts to now allow the standardisation of Taxi Standards across the County. The Statutory Standards set-out a range of robust measures to protect taxi and private hire vehicle passengers, particularly those most vulnerable. Government advice is that licensing authorities must work together to ensure that, above all else, the taxi and private hire vehicle services the public use are safe. The Licensing team have been working with the County Council to ensure thorough training provision of both a theory and practical test for all new drivers is undertaken.

The Department for Transport (DfT) has issued best practice guidance on taxi and private hire vehicle (PHV) licensing since 2006 to assist local authorities that have responsibility for the regulation of this sector. This has recently been updated to take into account stakeholder views and changes in the way the sector operates after consultation with the public, licensing authorities and the taxi and private hire industry. WRS are now awaiting the final outcome of these consultations which is believed to be imminent.

Page 13

Agenda Item 9

Net Zero and Electric Vehicles

The team have continued to work with District Councils to implement methods for the introduction of electric vehicles as part of their wider council carbon neutral agenda and we will continue to look at the best approach for their fleet taking into account the make-up of their current fleet and the age criteria policy of each council. Some of these options have included discussions around changing the age criteria of the fleet of vehicles licensed alongside implementing incentives for drivers to move to electric vehicles.

The government has confirmed its ambition to see at least half of new cars to be ultra-The desire is to reduce emissions from the vehicl better environment and a strong clean economy.

I petrol and diesel cars and vans by 2040 so we will continue to work with each district and members to incorporate a plan that meets these objectives but not foregoing the challenges that this will involve including the trade and the infrastructure that is required to make this viable both financially and economically.

Non - surgical cosmetic procedures licensing regime

In February 2022, the Government announced its intention to introduce a licensing regime for non-surgical cosmetic procedures to ensure those that were responsible for carrying out the procedures were adequately trained and competent practitioners. Principal officers have been working closely with the Institute of Licensing as part of a working group to look at how and what this will look like in the future.

Alcohol, Entertainment and Gambling

Partnership working has influenced a lot of the teams work across the districts this year with teams carrying out joint enforcement work across all six districts with partner authorities, West Mercia Police and County Council Trading Standards colleagues.

There has been more resource directed towards working in the Night Time Economy (NTE) as this was identified as a priority area for the service following recommendations in the 2022 Strategic Assessment and officers have undertaken a number of operations led by intelligence and data from partner agencies. The team have continued to be proactive in looking at suspended licenses to ensure sales have not taken place where licenses have been suspended and have liaised with both trading standards colleagues and CEH colleagues where appropriate if a visit is to be undertaken.

s a comprehensive plan was rolled out to undertake Gambling inspections across all six districts. Work has commenced on the Local Area Gambling Profile Refresh which is coming up to 5 years old so this will

be available to see in the next financial year. The majority of the premises inspected by officers (betting shops, adult gaming centre and Bingo premises) were very well managed and compliant with licence conditions, staff were well informed and the required safer gambling measures all in place. The premises inspected were on the whole part of national chains so lots of internal measures and management were set out by the company/head office.

Animal Licenses

WRS continue to be well represented in this area of work as we sit on both the Licensing and Animal Welfare Group and the Canine, Feline Sector Group. Both of which have strong links with DEFRA and policy change. Unfortunately, this sector was hard hit hard during the pandemic with more people working from home and choosing not to go away many businesses struggled. WRS saw this turn around slightly for a short period however the rise in costs has once again see more and more businesses closing down and more complaints being received for non-compliance.

As mentioned earlier the Animal Licensing Process from the point of receiving an application through to carrying out an inspection or carrying out enforcement has had a critical friend audit carried out and this highlighted the number of staff that the team required to be qualified needed to increase. It was a requirement made by DEFRA after implementation of the new licensing regime in 2008 that all officers inspecting any animal licensed premises must hold a suitable Level 3 qualification. As a response to this, 3 members of the team have undertaken the training required.

The team are now looking to implement the streamlined processes that are in place to save time for both officers and the licence holder for some elements of the application and inspection process.

Caravans

Page

The Mobile Homes (Requirement for Manager of a site to be a fit and proper person) Regulations 2020 guidance was published last year so officers implemented a new application process and fee structure so applicants could submit applications for determination by WRS. All applications were assessed and determined in the required timescales set. Alongside this work WRS officers completed a three-phase inspection programme to inspect caravan sites in both Wychavon and Worcester as per the partner officer requirements. This required some follow up with planning colleagues across both districts and further inspections will take place next year.

FINANCIAL MANAGEMENT

Budget 2022/23

Quarterly financial monitoring reports are provided to managers and finances are regularly considered by officers from the partners ahead of each Joint Board meeting. Bromsgrove DC operates a robust ordering and authorisation process to ensure the transparency and accuracy of costing. This year saw a surplus at year end of just under £182,000. This resulted from excellent income results and sensible spending. More would have been done using agency staff to address areas like the food recovery but the numbers in the agency pool remain low. Teams had to carry the burden and were very stretched because of this, especially during the Summer.

The draft outrun budget for 2022/23 is included as Appendix 3, along with the proposed budget for 2023/24 onwards at Appendix 4. The outrun position is subject to final audit, although the budget has now reduced so far that this is no longer a statutory requirement for specific audit of the WRS accounts. Hence, this will be done as

Until 2020/21, the operating assumption was a cash standstill budget, with increasing income targets set to balance the budget each year. For that year and beyond, partners

Members recognised that the income generation progress could not deliver the increases expected, especially in the current dimate with financial uncertainty and the level of inflation. This situation is unlikely to change in the immediate future

areas with alarming rapidity.

s to buffer some financial impacts were the financial model for the service to

become difficult to maintain, allowing partners time to determine the way forward for the delivery of these functions.

WORKFORCE PLANNIG AND HUMAN RESOURCES MANAGEMENT

The WRS structure has now been in place since October 2015 with Simon Wilkes as the Head of Service with a team of four Manager posts looking after different areas of the service. David Mellors as Community Environmental Health and Trading Standards Manager covering all the responsibilities of his Community Environmental Health team, (Food Safety, Health and Safety and Statutory Nuisance, with some other minor areas,) and the Trading Standards remit (Weights and Measures, Food and Agricultural Standards, Product Safety, Fair Trading, Animal Health)

2016. Mark Cox continues to head up the Technical Services Team covering Technical Pollution (managing Planning, IPPC, Contaminated Land, Air Quality), Dog Wardens, Pest Control, Information Management & Database administration and more recently the first contact team of Duty Officers. Kiran Lahel heads up the Licensing and Support Services Team, leaving her previous post of Business and Relationship Manager vacant. We have looked at how best to re-deploy this funding r functions and are in the process of

moving this forward. However, we will retain the 4th post on the establishment in event of an improving or changing picture in the future.

Staff turnover remains low, although several long-standing and well-regarded members of staff did decide to move onto pastures new during 2022/3. All of these were to better paid roles with national public bodies, in roles that amounted to promotions for those individuals. Whilst we have felt the loss of old friends, the fact is that WRS continues to provide a solid platform for professional development as we need the best to keep up our reputation for excellence. These changes have also allowed us to recruit new but experienced staff either from other backgrounds to suit our income generation work or from other local authorities. All the newcomers have begun adding value to what is being delivered.

At the 1st April 2023, the core permanent staff establishment was around 69 FTE, although some of this capacity is on fixed term contract and some supernumerary roles remain in place providing the Homes for Ukraine and Planning Enforcement capacity, all of which is funded directly by the relevant partners.

Maintaining competence will remain central to our ability to deliver income and, helpful more training is now being delivered in bite-sized chunks via Teams, making it easier and cheaper to hold onto relevance competencies. However, there will always be a need to undertake some face-to-face training, particularly where a course we will look to use our usual PDR approach this year with a

main one and a 6-month review to help identify what individuals need.

Staff Survey

48 of our staff cohort responded to the survey. Most have returned to normal duties over the year, but a few additional staff are retained for work on projects like Homes 4 Ukraine and the planning enforcement pilot. As ever, some did not respond to all the questions. The satisfaction score is based on those who scored 5/10 or better for the question in the staff survey which asked, are you satisfied with working with WRS (score is from 0 to 10.) The figure obtained, of 92% is slightly lower than last year but remains excellent. Around two-thirds of staff who responded scored working for WRS at 8 or better out of 10, which is good news. Due to current time constraints, we have yet to do more detailed analysis of broader staff comments, but it is good to know that many are happy working for the service.

One area that sprang out was our WRS teams working together. Whilst the majority still felt it was ok, with 42/48 scoring 5 or higher, only 16/48 scored it 8 or above, suggesting that we have lost some of that cross-team engagement as we have come out of being very focused on pandemic response. We hope that the themed, cross-team priorities will help bring people together and improve understanding across our diverse teams. Despite the impacts of the pandemic, it was good to see that 46/48 respondents scored 5 or more in relation to receiving sufficient support from their line managers and the same number felt they received sufficient support from their colleagues. Hopefully, this will leave us well placed as we move fully to business-as-usual activity.

Staff Sickness

During 2022/23 staff sickness reached only 2.93 days per FTE

including last (3.71 days/FTE.) As we

said, last year several staff had surgery during Q4 of last year, put back following the pandemic, so this pushed our figures above the average in 2021/22. None of that ging workforce, it will happen from time to time. Whilst an aging service is likely to have a slightly higher rate of sickness

due to natural causes, managers will continue to work to maintain the figures in the normal range of 3-6 days.

ACCOMMODATION

WRS remains located at Wyre Forest House, Finepoint Way, Kidderminster. The use of flexible and mobile working is generally now the norm, and has been expanded further during the pandemic, with staff frequently using home as their start and finish point for work in the field. Office based activity will remain important for team performance, identity, and morale so officers will continue to operate to a flexible pattern that facilitates this and provides face to face liaison with managers and colleagues or for meetings. The touch down points retained in each of the councils have provided an excellent venue for licensing appointments and these will be maintained on an appointment only basis, providing a useful balance between availability for the trade and efficiency of service delivery. Taxi drivers/ operators can be

told what they will need over the telephone, ensuring that officer face-to-face time can be used more effectively to ensure complete applications are made and that paperwork has been completed correctly.

These work patterns enable staff to strike a better work/life balance which is essential for good morale, whilst maintaining the team ethos, having an organisation with which the staff identify and belong to, and giving the opportunity to share ideas and issues with other team members. Despite what those who evangelise about the benefits of virtual contact say, it does not build the kinds of trusting, working relationships necessary for the work that we do, so whilst we will be making more use of systems like Teams, it will not wholly replace face to face interaction between staff members.

BUSINESS TRANSFORMATION (SERVICE DELIVERY)

The Intelligence Operating Model is now the way we deliver our activities. The model of a Strategic Assessment for longer term priorities and Tactical Assessments for adjusting resource allocation to address emergent threats has long been the operating model in core policing and other law enforcement organisations, not only nationally but internationally too. WRS continues to lead in the wider regulatory environment, using what we learnt with our Trading Standards colleagues on how this model can support our activities.

The current Strategic Assessment recommends that the focus of activity should be around the following tactical priorities, which will remain in place for 2023/4:

- Supporting a safe and vibrant night-time economy
- Promoting the responsible sale, breeding, and ownership of dogs.
- Promoting safe and clean communities
- Supporting commercial businesses to operate safely and responsibly
- Supporting industry to operate safely and responsibly

Tactical assessments will review our data and intelligence against these, to support Team Managers and Principal Officers in determining activities to respond to the intelligence picture current at that time. The top three are cross cutting aspects of our work and a Team Manager will take responsibility for each one, ensuring that work is done across the three teams that can contribute to the priority.

RISK MANAGEMENT

WRS recognises that the development of policy, delivery of service priorities and the management of its services for six partners attract risk. In reviewing its service risks and the effects of management strategies and policies WRS seeks to:

- Identify, assess, and manage risk
- Safeguard the services assets and equipment
- Focus on the delivery of its service to its customers

The Service aims to ensure that Risk Management becomes a natural component of its management process and that when and where appropriate; risks are avoided, reduced, transferred, or retained. As part of these arrangements, a WRS risk register has been developed that can be integrated with the partners individual risk registers. This register will be maintained and reviewed periodically to assess current risks and identify forthcoming priorities.

The current risk register at Appendix 2 has been reviewed for the new service plan. Many of the generic risks and mitigation have served us well during the pandemic and remain relevant. Flexible work patterns can create their own risks around feelings of isolation, lack of team identity and loss of belonging to the organisation and basic things like risk of muscular-skeletal injury because people spend long hours working at desks that are not ideal. So, whilst the service will continue to make more use of virtual meetings, they will never fully replace face to face interaction, nor will they lead to the abandonment of a physical location for the service.

Last year saw us address the final period of the F -map, although the introduction of the revised version of their Local Authority Code of Practice for Food Law Enforcement has been delayed for 12-months while the Agency finalises a number of flexibilities required to make the model more intelligence based. There remain concerns going forward around public expectation around what is deliverable in law, particularly in relation to nuisance issues but the service will look to improve its performance in the eyes of our non-business customers.

EQUALITY & DIVERSITY

Page

WRS is committed to equality of opportunity and respect for diversity. The service links in with the host A s adopted Equality Standard for Local Government as a framework to help embed equality and diversity into everyday aspects of its work. Equality issues have come to the fore in recent years with the Black Lives Matter movement highlighting racial inequalities but clearly there is a wider agenda for public services to address. The professional bodies for regulators are looking at how to twe will take on board at WRS and do our best to

move forward in an inclusive way.

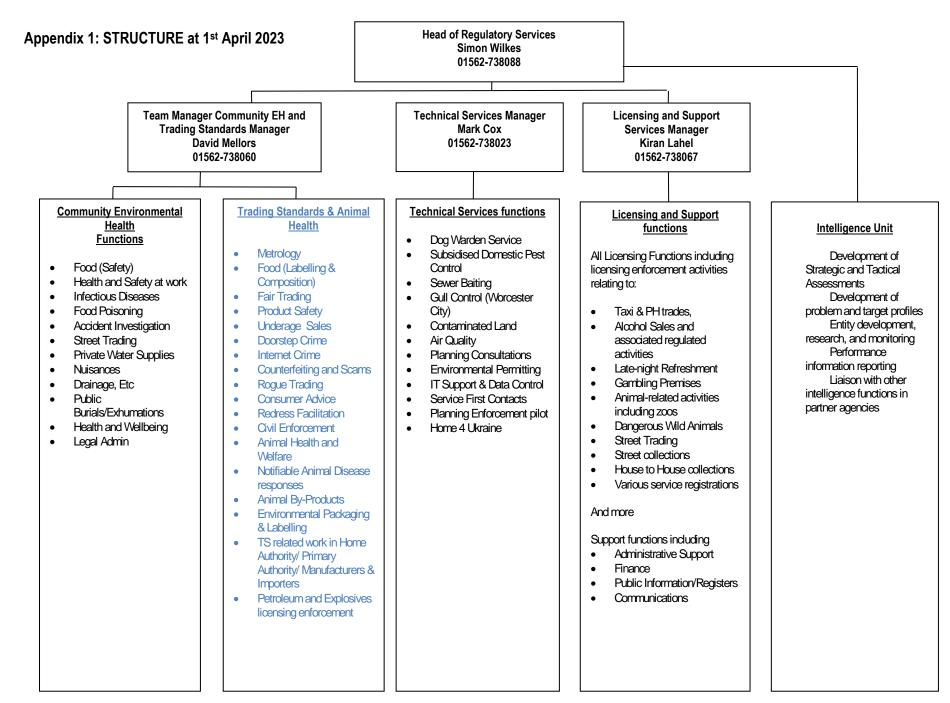
THE NEXT STEPS

We are now properly moving back onto a business-as-usual footing, restoring our approach to engaging with issues where these had to change due to covid risks or resourcing issues due to pandemic response. We will:

- Continue to deliver the WRS Business Plan and our annual operational service plans

- Maintain existing income streams and looking at other ways of generating income for the service,
- Following our philosophy of continuous improvement, continue to review operations to improve marginal efficiencies,
- Continue the process of cha -help, do transactions on-line and monitor progress of work.
- Continue to work closely with County Council Trading Standards colleagues and other partner agencies by maintaining links that help to support both WRS and other services to the benefit of local people.
- Continue to engage with partners to see if any other services could sit well on the WRS platform.

On this last point, our pilot work with some of the districts in north Worcestershire will hopefully lead to developments during 2023/4 around planning and potentially more widely. Having secured both petroleum licensing and safety at sportsgrounds work from the County Council, we will look at what other functions we might discharge for them too. There are likely to be further proposed changes to the legislative framework in the coming year as Government continues to assess the need to move away from the current post-EU-Exit framework. We will respond to consultations on behalf of the partners and, where we can, work with other colleagues in the region to help amplify the thinking of local authority officers across our area.



	Risk Description	Consequences	When is this likely to happen	Current Position			
				Likelihood	Impact	Matrix RAG Status	Control measures
	Loss of Data through IT failures	Disruption to Service Provision. Inability to produce records and data.	On-going	Low	High	Green	Wyre Forest ICT has effective processes and business continuity plans in place. WFDC upgraded relevant systems including Windows. The service moved to Office 365 during 2021/22, which provides better access to a range of provisions including Microsoft Teams and Power BI.
	Issues with the WRS database system	Impact on work planning. Self-help may not enable savings required	On-going	Low	High	Amber	Current contract due to be re-negotiated in February 2023. Work has commenced on negotiating new contract. The cost of moving systems is prohibitive currently and, whilst the system has its faults, it provides the necessary functionality and will allow the enablement of data transfer from electronic forms.
	Effective and efficient Business Continuity arrangements in place	Disruption to service if e.g., Major Power failures or other reasons that access to Wyre Forest House is not possible.	On-going	Very Low	Medium	Amber	The pandemic has shown that we were well prepared for the need to maximise working from home and now all staff, including some previously regarded as office based can do this. Touchdown stations remain available in partner council locations. WRS Managers do need to redraft contingency plans in the event of a prolonged IT failure or cyber-attack that will allow services to be maintained.
	Maintain our capacity to achieve service delivery	Disruption to service e.g., Major staff sickness (e.g., flu pandemic) or Unable to recruit or retain suitably qualified staff.	On-going	Low	Medium	Amber	The pandemic response has shown that the service was well-placed to respond to what was required Consultants are available to provide short term cover and, whilst this worked well in peacetime to cover peak demand periods, the pandemic has revealed the limits to this type of capacity. These pressures will only be resolved in the longer term by local and central government investing in additional capacity

Post contractors coace	Distriction to conico	On oning	Low	Link	Gran	and additional training to bring more people into the regulatory professions. Having taken on contracts with additional authorities the demand has increased, and neighbouring authorities have lost the ability to assist with some technical specialisms. This is the double-edged sword of effectively operating as a centre of excellence. Whilst we have good resource of our own, in event of an issue, there are limits to who we can ask for help. Regional and sub-regional groups are in place so can provide shared resources for local authorities if required. Effective training and development processes are in place to ensure recruitment and retention of staff. There is increased training budget pressure, reduced technical knowledge in neighbouring authorities and increased importance in maintaining heightened skills for contractual obligations and commercial edge. Regular inventory and maintenance of equipment is undertaken. In the future, budget for replace may be an issue but would be a relatively small amount for partners to share.
Pest contractors cease operations.	Disruption to service. Negative media coverage. Increased public health risks	On-going	Low	High	Green	The Pest control framework contract has multiple pest control suppliers so the loss of one allows work to be moved to the others. This should limit or eliminate risk, although the unlikely loss of multiple companies might create capacity issues.
Effective and efficient contract arrangement for dog control	Disruption to service if no kennels available. Negative media coverage. Increased public health risks	On-going	Low	High	Amber	The Out of Hours and Kennelling contracts were retendered to enhance the existing arrangements and provide resilience however there are increases in numbers of stray dogs, dog disease and contracts are restricted by geographical location. Retendering for additional kennels remains difficult and consideration may be given to creating our own capacity.

Hosting support does not deliver necessary financial and HR support to ensure efficient management	Efficiency of management reduced; staffing issues remain unaddressed, and performance suffers	On-going	Low	High	Amber	Issues with the new BDC finance system have mainly been resolved, however some workarounds remain in place due to some unforeseen issues.
One or more partners continue to be under great financial pressure and may consider alternatives to the partnership to deliver their service	Creates reputational issues for remaining partners and increases the need to manage overheads. Difficulties in delivering highly varied levels of service	On-going	Medium	High	Amber	New legal agreement limits variations in contribution before partners must move to contractual relationship but this is quite high before it kicks in (20%) Leanness of organisation minimises overheads and focuses resource at the front line. Growth strategy should generate income to support partners in the future but there are limits to this without additional capacity being added to the system. Invest to save capacity has been committed by partners to see if this achieves the necessary outcomes but even this is now fully occupied.
Robust arrangements in place in relation to obtaining legal advice and monitoring legislative changes.	Loss of cases is costly and damages reputation.	On-going	Low	Medium	Green	Continued close working with BDC legal team and Technical and legal training days for staff. Difficulty in keeping informed of Case Law developments. Membership and attendance of Officer Technical Groups outside the County does assist.
Service provision complies with Government requirements	Adverse comments following audits e.g., FSA Intervention by Government bodies i.e., FSA, whilst highly unlikely, is damaging to reputation.	On-going	Low	High	Amber	Limited detail of what is required for statutory minima can make decision making difficult around what is required in law as a minimum. The LGA is clearly aware of impact of budget reductions on regulation and has made it clear Government cannot expect what it had previously. Fewer interventions/ audits by government. The Service has developed systems that follow the principles of the requirements of bodies like FSA so can show some level of compliance, operating to the letter of the current Code. The Code is however currently going through major changes and

\triangleright
Ó
Q
d
Ø
lte
Ť
3)

						likely to move to a point where it is closer to the WRS model of operation. Environmental reporting for Local Air Quality Management, Pollution Prevention and Control and Private Water Supply Inspection reports to Defra and DWI have received positive responses with no issues of concern raised by these bodies.
Failure to deliver external contract work at the level expected by the business or local authority with whom we have the contract	Damage to reputation, loss of future income streams, financial impact of paying damages	On-going	Low	High	Green	Ensure contract negotiations are clear on performance criteria and these are clearly recorded in the final documentation. Monthly reviews against performance criteria. Select staff to ensure competence of those undertaking work outside Worcestershire. Maintain strong links with the corrective action

Appendix 3: Detailed out-turn for Regulatory Services 2022/23

	Full Year Budget 22-23	Committed Expenditure Apr - Mar 23	Variance
Direct Expenditure Employees	£'000	£'000	£'000
Salary	3,164	3,077	-87
Agency Staff	0	281	281
Employee Insurance	25	4	-20
Sub-Total - Employees	3,189	3,363	174
Premises			
Rent / Hire of Premise	67	66	-1
Cleaning	1	0	-0
Utilities	0	0	0
Sub-Total - Premises	67	66	-1
Transport			
Vehicle Hire	21	8	-12
Vehicle Fuel	8	7	-1
Road Fund Tax	1	0	-1
Vehicle Insurance	5	4	-1
Vehicle Maintenance	3	1	-2

Car Allowances	67	43	-24
Sub-Total - Transport	104	63	-42
Supplies and Services			
Furniture & Equipment	32	68	36
Clothes, uniforms and laundry	2	1	-1
Printing & Photocopying	17	20	2
Postage	11	11	0
ICT	55	72	17
Telephones	21	14	-7
Training & Seminars	23	14	-8
Insurance	20	3	-17
Third Party Payments	177	178	0
Sub-Total - Supplies & Service	357	381	24
Contractors			
Dog Warden	121	114	-7
Pest Control	103	103	0
Taxi / Alcohol / & Other Licensing	70	57	-13
Other contractors/consultants	3	10	8
Water Safety	5	6	1
Food Safety	1	0	-1
Environmental Protection	12	55	43
Grants / Subscriptions	13	18	5
Advertising, Publicity and Promotion	6	9	4

\triangleright
Ó
Θ
\supset
$\frac{2}{2}$
മ
<u></u>
<u>Ф</u>
\exists
9

Sub-Total	332	371	39
Income			
Training Courses / Bereavement / Works in Default / Sewer Baiting etc	-543	-919	-376
Sub-Total	-543	-919	-376
Service Total	3,507	3,325	-182

Appendix 4: 3-year budgets 2023/24 to 2025/26

Account description	Budget	Budget	Budget
	2023 / 2024	2024 / 2025	2025 / 2026
	£000's	£000's	£000's
Employees			
Monthly salaries	3,364	3,449	3,531
Training for professional qualifications	0	0	0
Medical fees (employees')	2	2	2
Employers' liability insurance	25	25	25
Employees' professional subscriptions	2	2	2
Sub-Total - Employees	3,393	3,478	3,560
Premises			
ບ Rents	70	70	70
Rents Room hire	2	2	2
ਜੋ Trade Waste	1	1	1
Sub-Total - Premises	73	73	73
Transport			
Vehicle repairs/maint'ce	3	3	3
Diesel fuel	8	8	8 _
Licences	1	1	1 🕽
Contract hire of vehicles	4	4	4 🕊
Vehicle insurances	5	5	₅ <u>a</u>
Van Lease	9	9	9
Fares & Car Parking	5	5	9 5 5 2
Car allowances	58	58	58
Sub-Total - Transport	93	93	93

Supplies & Service			
Equipment - purchase/maintenance/rental	30	30	30
Materials	9	9	9
Clothing, uniforms & laundry	2	2	2
Training fees	23	23	23
General insurances	19	19	19
Printing and stationery	17	17	17
Books and publications	2	2	2
Postage/packaging	11	11	11
ICT	67	67	67
Telephones	21	21	21
Taxi Tests	22	22	22
CRB Checks (taxi)	26	26	26
Support service recharges	118	121	123
Support service recharges - ICT	67_	67	67
¬Sub-Total - Supplies & Service	433	435	438
୍ଦ୍ର GContractors			
→ Consultants / Contractors' fees/charges/SLA's	269	234	234
م Advertising (general)	5	5	5
Grants and subscriptions	13	13	13
Marketing/promotion/publicity	287	252	252
Sub-Total - Contractors			
Cub Total Contractors			
Income	-524	-529	-534
Grants / Primary Authority / Food Training / Contaminated			Ó
Land / Stray Dogs / Ad Hoc			$\underline{\mathbf{\Phi}}$
Sub-Total - Income	-524	-529	-534 O
			<u> </u>
Income			
From partners for Technical Officers	-143	-110	-112
•			-112 E
			3
			9
	33		

Funding from Worcs City Council for Pest Control	-8	-8	-8
Funding from partners for Increase in Rent	-11	-11	-11
Funding from partners for Increase in ICT	-8	-8	-8
Funding from partners for Increase in Hosting Charges	-9	-9	-11
Sub-Total - Income	-177	-147	-151
Additional Income			
Income to be found due to unavoidable salary pressures Sub-Total - Income	<u>-82</u>	<u>-160</u>	-235
DISTRICT PARTNERSHIP BUDGET	3,494	3,494	3,495
ບ ຜິດ © 20-21 Partner Percentages			
Φ20-21 Partner Percentages			
Bromsgrove District Council	14.52%		
Malvern Hills District Council	13.00%		
Redditch Borough Council	17.49%		
Worcester City Council	16.72%		
Wychavon District Council	23.19%		
Wyre Forest District Council	15.08%		
Total	100.00%		Ö

Additional costs for posts for new or additional activities will be allocated using this formula unless the work is requested by either one partner or a group of partners, in which case the relevant partners will agree a formula for cost allocation.

The table below covers off the additional payments that are likely to flow from the current allocations of additional funding for the additional Technical Officer capacity required for several pieces of work and to cover the salary and pension pressures going forward.

	Budget	Contribution Pest Control	Contribution Technical Officers	Partner Contribution	Contributio n Increase in Rent, ICT & Hosting Charges	Unavoidable Salary Pressures	Total Partner Contribution
	2023 / 2024	2023 / 2024	2023 / 2024	2023 / 2024	2023 / 2024	2023 / 2024	2023 / 2024
Budget 2023 / 24	£000's	£000's	£000's	£000's	£000's	£000's	£000's
Bromsgrove District Council	508		12	521	4	12	537
Malvern Hills District Council	455		18	473	3	11	487
Redditch Borough Council	613		8	621	5	14	640
Worcester City Council	578	8	75	660	4	14	678
Wychavon District Council	812		19	831	6	19	856
Wyre Forest District Council	528		11	539	4	12	555
Total	3,494	8	143	3,644	27	82	3,753
Page 153	Budget	Contribution Pest Control	Contribution Technical Officers	Partner Contribution	Contributio n Increase in Rent, ICT & Hosting Charges	Unavoidable Salary Pressures	Total Partner Contribution
	2024 / 2025	2024 / 2025	2024 / 2025	2024 / 2025	2024 / 2025	2024 / 2025	2024 / 2025
Budget 2024 / 25	£000's	£000's	£000's	£000's	£000's	£000's	£000's
Bromsgrove District Council	508		13	521	4	23	548
Malvern Hills District Council	455		18	473	4	21	498
Redditch Borough Council	613		9	621	5	28	654
Worcester City Council	578	8	40	625	5	27	657
Wychavon District Council	812		20	832	7	37	876
Wyre Forest District Council	528		11	539	4	24	567
Total	3,494	8	110	3,611	29	160	3,800

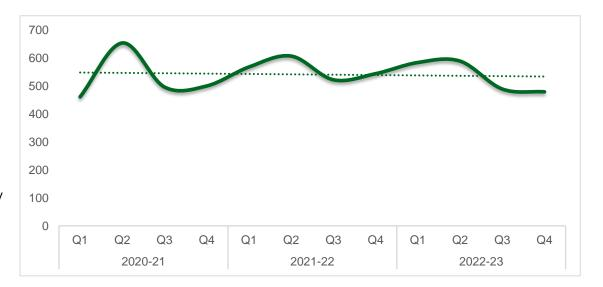
	D	>
(
	\odot	
	\supset	
	Q	•
	മ	
	7	
	$\overline{\mathbb{O}}$	
	\Rightarrow	
	_	
	C)

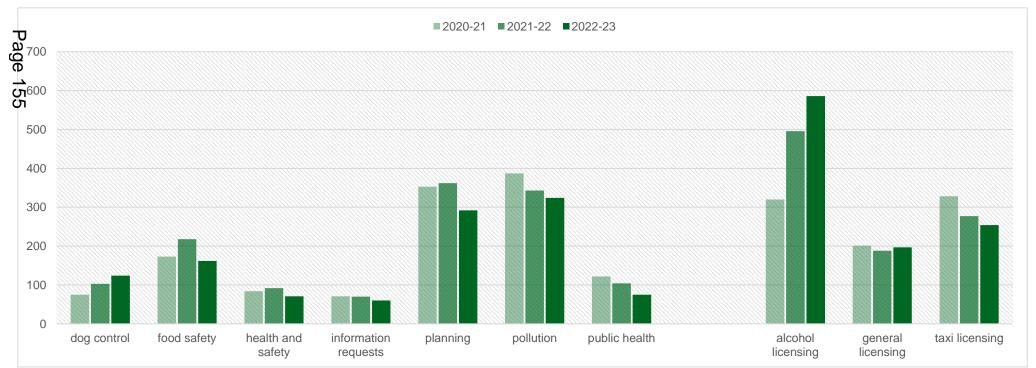
	Budget	Contribution Pest Control	Contribution Technical	Partner Contribution	Contributio n Increase	Unavoidable Salary	Total Partner
			Officers		in Rent, ICT & Hosting Charges	Pressures	Contribution
	2025 / 2026	2025 / 2026	2025 / 2026	2025 / 2026	2025 / 2026	2025 / 2026	2025 / 2026
Budget 2025 / 26	£000's	£000's	£000's	£000's	£000's	£000's	£000's
Bromsgrove District Council	508		13	521	5	34	560
Malvern Hills District Council	455		18	473	4	31	508
Redditch Borough Council	613		9	621	6	41	668
Worcester City Council	578	8	40	625	5	40	670
Wychavon District Council	812		20	832	7	54	894
Wyre Forest District Council	528		11	539	5	35	579
Total	3,494	8	112	3,613	31	235	3,879
 							

Appendix 5: District Council Summaries

Bromsgrove District Council

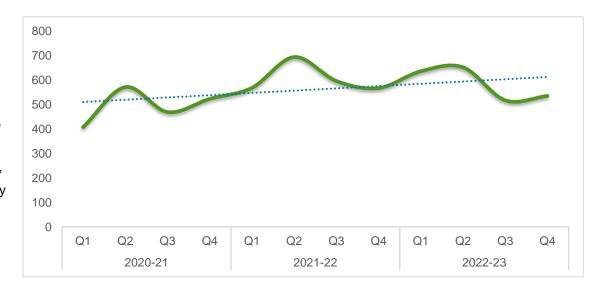
The data on this page relates to Environmental Health and Licensing cases (complaints, enquiries, applications, and notifications) where the subject and/or enquirer was located within the Bromsgrove district. The chart (right) shows the number of cases per quarter, whilst the chart (below) shows the number of cases recorded against each of the primary functions undertaken by WRS.

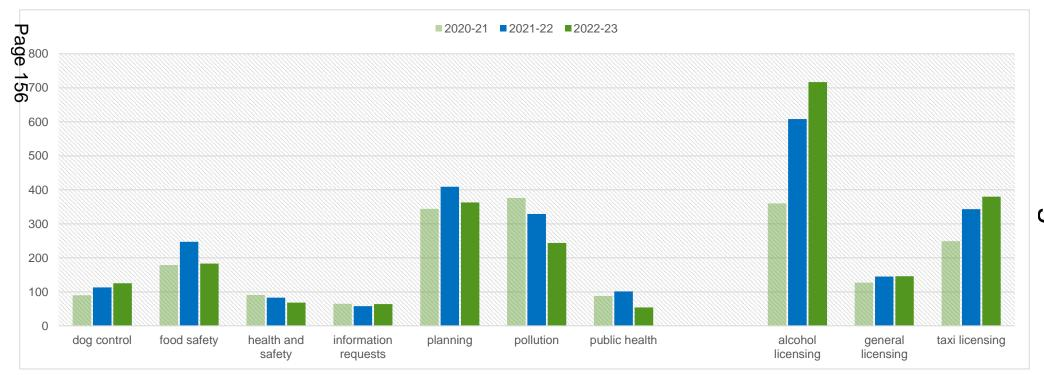




Malvern Hills District Council

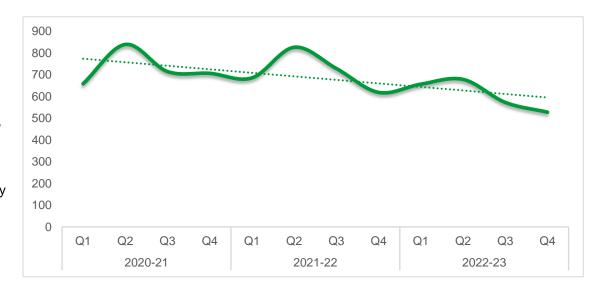
The data on this page relates to Environmental Health and Licensing cases (complaints, enquiries, applications, and notifications) where the subject and/or enquirer was located within the Malvern Hills district. The chart (right) shows the number of cases per quarter, whilst the chart (below) shows the number of cases recorded against each of the primary functions undertaken by WRS.

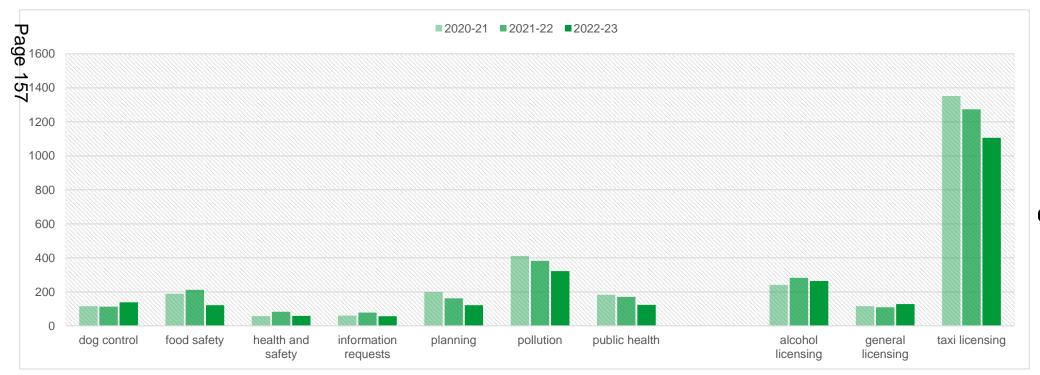




Redditch Borough Council

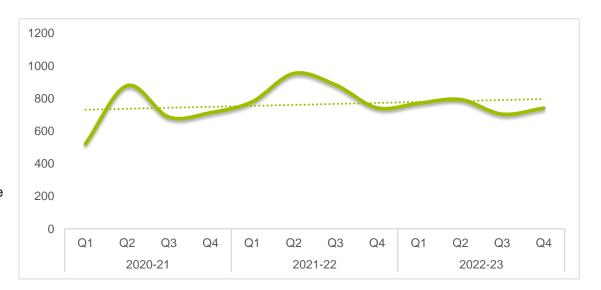
The data on this page relates to Environmental Health and Licensing cases (complaints, enquiries, applications, and notifications) where the subject and/or enquirer was located within the Redditch district. The chart (right) shows the number of cases per quarter, whilst the chart (below) shows the number of cases recorded against each of the primary functions undertaken by WRS.

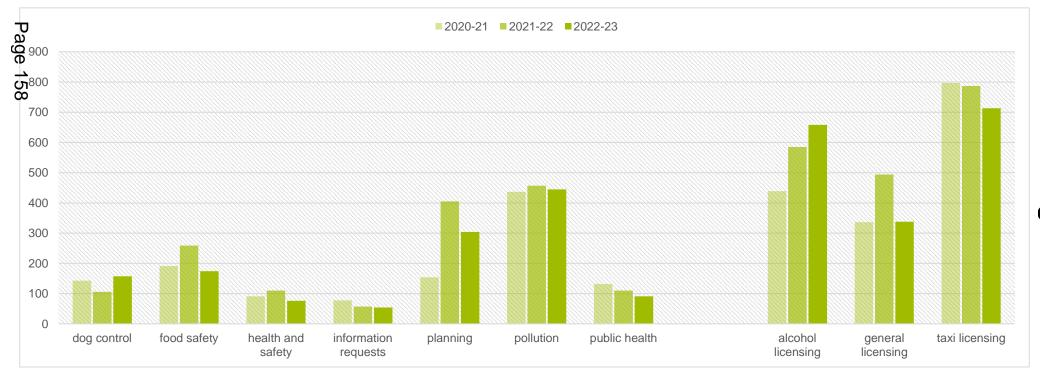




Worcester City Council

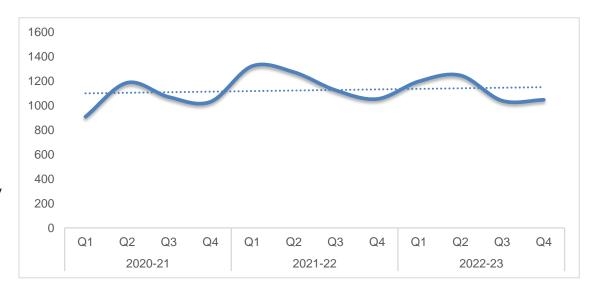
The data on this page relates to Environmental Health and Licensing cases (complaints, enquiries, applications, and notifications) where the subject and/or enquirer was located within the Worcester City district. The chart (right) shows the number of cases per quarter, whilst the chart (below) shows the number of cases recorded against each of the primary functions undertaken by WRS.

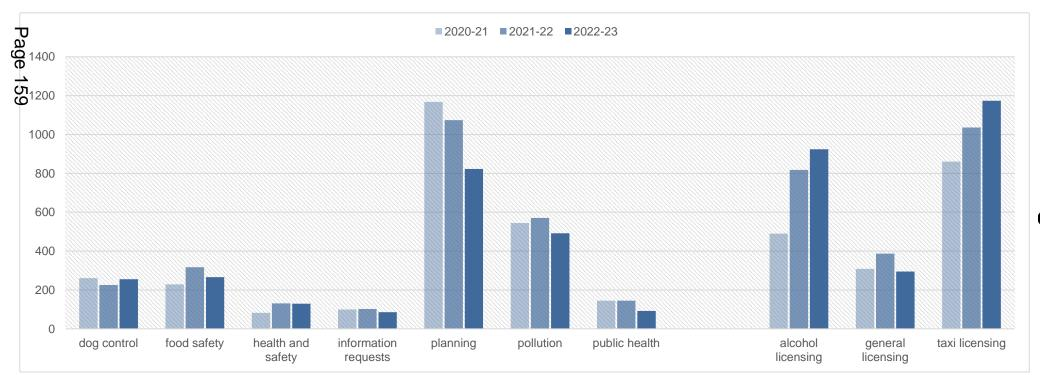




Wychavon District Council

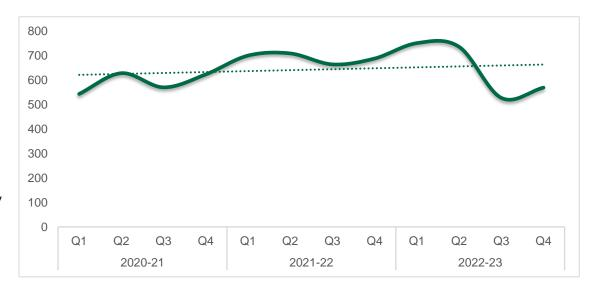
The data on this page relates to Environmental Health and Licensing cases (complaints, enquiries, applications, and notifications) where the subject and/or enquirer was located within the Wychavon district. The chart (right) shows the number of cases per quarter, whilst the chart (below) shows the number of cases recorded against each of the primary functions undertaken by WRS.

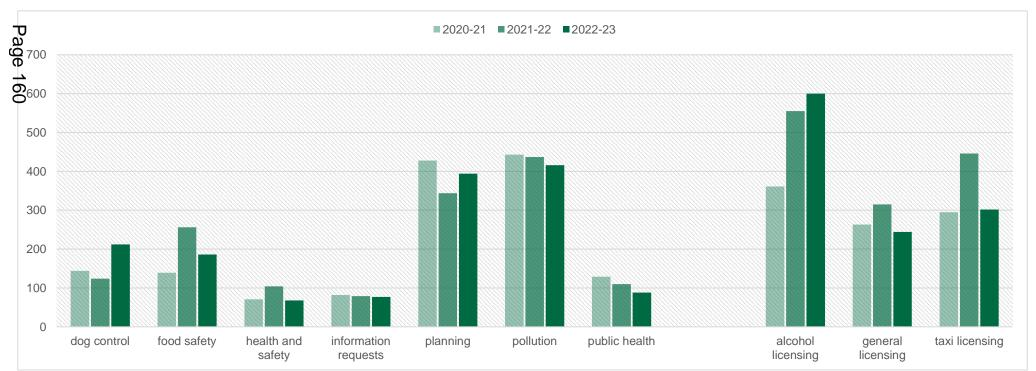




Wyre Forest District Council

The data on this page relates to Environmental Health and Licensing cases (complaints, enquiries, applications, and notifications) where the subject and/or enquirer was located within the Wyre Forest district. The chart (right) shows the number of cases per quarter, whilst the chart (below) shows the number of cases recorded against each of the primary functions undertaken by WRS.





Worcestershire Regulatory Services

Supporting and protecting you

WRS Board

Date: 29th June 2023

Title: Activity and Performance Data Quarters 1, 2 3 and 4 2022/23

Recommendation

That the Board notes the Report and that members use the contents of the activity data in their own reporting back to fellow members of the partner authorities.

Background

The detail of the report focuses on the final quarter of 2022/2023, but the actual data allows comparison with previous quarters and previous years.

Contribution to Priorities

Board members have asked the service to provide data on activity levels to help reassure local members that WRS continues to address a range of issues in each partner area and more broadly across the county.

Report

Activity Data

The service moved into the final quarter of 2022/3 knowing that this would be the last period where Covid grant funding would have any influence on activities. With Government support ending on 31st March, our final vestiges of input into the Local Outbreak Response Team would cease and full normality would be restored. There remained, however, several workstreams where covid staff had been redeployed to deliver successful support to the partners.

The service has continued to address the Food Standards Agency's (FSA) recovery plan as part of its activity this year. A creditable 1,657 interventions were completed across the year. Of those businesses included in the Food Hygiene Rating Scheme (FHRS), 69 were rated as non-compliant (0, 1 or 2) with most of these ratings issued to takeaways, restaurants, and small retailers.

As members will see, food safety cases have been running below the trend line for virtually all this year. This represents a reduction of 28% compared to 2021-22, and a reduction of 2% compared to 2020-21. In general terms, a higher proportion of food safety cases are enquiries such as requests for

WRS Board: June 2023

Page No.

business advice or export health certificates. Of the 473 food complaints recorded, 74% have related to issues with products purchased from food businesses, whilst 26% have related to poor hygiene standards and practices. The team has continued to work closely with the Trading Standards team throughout the year due to the split of responsibilities between county and districts for food standards and food hygiene.

Both complaint numbers for health and safety and reported accidents, fell from Q3 to Q4. Overall numbers this year show a reduction of 21% compared to 2021-22 but are consistent with 2020-21. Approximately 39% of cases relate to accidents, with 49% of these involving injuries where a worker was incapacitated for more than seven days. Some 32% related to injuries to members of the public. The remaining cases were either accidents where major injuries were sustained, including several fatalities, or dangerous occurrences. Slips, trips, and falls continues to be the most prominent cause of accidents.

Q4 saw the continued slightly downward trend in stray dog numbers following the trend we had seen earlier this year. Numbers in relation to dog related complaints and enquiries, however, did increase from Q3 through Q4. Overall, the number of stray or lost dogs recorded by WRS during the year still represents an increase of 25% compared to 2021-22, but an increase of 26% compared to 2020-21. Approximately 62% of stray cases related to 'contained' stray dogs, which means that a dog was found and held by, for example, a member of the public. Overall, 63% of contained strays were reunited with their owners, however, figures vary significantly between local authorities.

With complaints, WRS receives a relatively low number related to dog control. Of the 91 complaints recorded, 57 have related to fouling and persistent straying, 19 have related to dangerous dogs, and 15 have related to welfare concerns.

There was a slight uptick in Licensing complaints and enquiries during Q4, but the number of applications was down. This is typically seasonal as the post-Christmas period tends to be slightly quieter for the various trades and generally Q1 of each year sees an increase in workload. Overall, the number of licensing cases recorded during the year represents a reduction of 2% compared to 2021-22, but an increase of 21% compared to 2020-21. It should be noted, however, that there were significantly fewer licensing applications recorded two years ago due to COVID restrictions and the closure of many hospitality premises. Approximately 68% of cases have been applications and registrations; with 28% relating to private hire or hackney carriage vehicles, 26% relating to temporary events, and 16% relating to driver licences.

WRS continues to receive a higher number of enquiries about licensing matters rather than complaints about licensed or unlicensed activity. Based on the 532 complaints recorded, 40% have related to taxi licensing, 23% to alcohol licensing, and 22% to animal licensing.

Quarter 3 into 4 saw the continued slow increase in requests for support on planning applications that began after Q1, following the drop off in numbers

WRS Board:June 2023		Page No.
	Page 162	

last year. Hopefully, this is a continued sign of development moving back to normality too, although numbers do remain lower than in previous years. Overall, the number of planning support enquiries completed by WRS during the year represents a reduction of 24% compared to 2021-22, but a reduction of 19% compared to 2020-21. Approximately 89% of enquiries have been requests for support with planning consultations, whilst 52% have related to contaminated land. Around 16% of enquiries have been completed, on a contractual basis, on behalf of other local authorities.

Nuisance complaints have followed their long-established seasonal pattern, so following the drop from the summer peak through Q3, Q4 saw an increase in numbers despite it being Winter. The good weather during February may account for some of this increase as people were tempted outside earlier than they may have otherwise. Overall, the number of pollution cases recorded during the year represents a reduction of 11% compared to 2021-22, but a reduction of 14% compared to 2020-21. It should be noted, however, that the increased number of cases two years ago coincides with COVID-19 restrictions and a greater number of residents being at home. Approximately 70% of nuisance cases related to noise nuisances, with noise from domestic properties such as noise from dog barking or audio-visual equipment being the most prominent sources. A further 12% of nuisance cases related to smoke nuisances and issues such as the burning of domestic or commercial waste.

This year saw the gradual withdrawal of Covid support funding, to the point where, in Q4, only a limited commitment to the Local Outbreak Response Team remained. However, several additional workstreams came into being during the year, supported by some of our former covid staff, redeployed to continue to provide successful service to the partners

Homes for Ukraine

Support continued to be provided to Bromsgrove, Malvern Hills, Redditch and Wychavon through quarters 3 and 4 with the provision of the Homes for Ukraine scheme. This has involved host and guest checks, support and guidance as well as facilitating appropriate payments. This was completed utilising staff formerly employed as COVID Advisors. At the end of quarter 4, this work ceased for Wychavon and Malvern but continued for the other two partners.

Planning Enforcement

In Bromsgrove and Redditch, former Contact Tracing and Enforcement staff have been utilised to support planning colleagues in tackling a backlog of planning enforcement issues. Most of these cases are live and going through the enforcement process. The work has, so far, been well received.

Performance

The year was mixed again from a customer satisfaction perspective with the business customers level continuing to be high at 98.1%, but the non-business customer measure at 59.2%. This is a small fall compared to the end of last year (61.6%,) and below the previous three (74, 69.5%, 63%.) This is again related to how stretched the service was during the

WRS Board: June 2023		
	Page 163	Page No.

Summer where there was limited capacity available to respond to nuisance complaints with the continued draw on resources to meet Food Standards Agency road-map requirements for visits with the limited capacity in the system to back-fill with agency staff. A more detailed review of scores is provided in the Annual Report, but we can say that using our Regulatory Support Officers enabled us to improve our initial response score but in other aspects like usefulness of the contact and providing final resolutions to problems, scores were less positive than in previous years. This year's figures were also not helped as we attempted again to shift people from our paper satisfactions forms to electronic responses. AS in previous years, this resulted in a significant fall in the number of responses, so this year's figures are only based on comments from 138. I better scoring years we would expect 200-250 responses. Clearer communication and officers maintaining agreed contact intervals with complainants may improve this situation. Whilst we will never achieve 100% satisfaction because of the nature of our work, we know we can do better than this. People who felt better equipped to deal with issues ended the year at 57%, slightly below the 58.5% and 58.1% of two of the previous three years, but well below the 68.2%, of 2-years ago.

The figures for licensing processing are good again, with the year ending at 97.5% of taxi driver renewals completed within 5 working days. Numbers of vehicles suspended is, however significantly higher than previous years. As members will see from the detail, much of this increase is driven by a single fleet, although all districts had slightly more vehicles being either taken off the road during stop-checks or, being failed by local garages when vehicles are presented for their routine tests. This is likely to be a reflection the current economic climate, with cost-of-living pressures continuing to impact on members of the trade. However, members should remember that the safety of the travelling public is paramount in their role as the licensing authority.

Numbers of compliments and complaints are down on the previous 2 years, but the ratio remains good at around 4:1. As has been mentioned elsewhere, we tried a digital approach to getting customer feedback this year, which resulted in fewer responses, so fewer compliments.

Staff sickness is down at 2.93 days per FTE. This includes all staff on our books during the year and is a significant improvement on last year (5.2 days,) and below the 5-year average including 22/3 (3.71 days.)

Staff satisfaction was at 92%, slightly lower than last year but still an excellent result given the pressures 48 of our staff cohort responded, which was a little disappointing, but two-thirds of staff who responded scoring the service as 8/10 or better to work for, which shows the majority of staff do like working in the environment we provide. Further work will be done during the year to look at more detailed feedback.

48 of our staff cohort responded to the survey. Most have returned to normal duties over the year, but a few additional staff are retained for work on projects like Homes 4 Ukraine and the planning enforcement pilot. As ever, some did not respond to all the questions. The satisfaction

WRS Board:June 2023				
		F	Page No.	
	_			

score is based on those who scored 5/10 or better for the question in the staff survey which asked, are you satisfied with working with WRS (score is from 0 to 10.) The figure obtained, of 92% is slightly lower than last year but remains excellent. Around two-thirds of staff who responded scored working for WRS at 8 or better out of 10, which is good news.

The proportion of businesses licensed under the 2003 Act (alcohol and entertainment,) allegedly not uphold the 4 licensing objectives presents a slightly mixed picture this year. We previously explained to members that, after pandemic lockdowns where hospitality premises were closed for long periods, the general tolerance of noise and similar activities from this type of premise seemed to have reduced, so as these businesses sought other activities and uses of their outside spaces to increase revenue, this made residents living in the vicinity unhappy. This appears to be slightly less prevalent for last year, with our more urban districts, returning figures around average and our more rural districts returning figures at average or slightly higher. It still shows that 90% plus of premises across the County are still well run and controlled by their operators, and we know from interactions with Police colleagues that concerns tend to be limited to smaller numbers of premises.

Looking at figures for the rate of noise complaint per 1000 head of population, the rate for Malvern Hills is low compared to previous years and numbers for other areas appear around average to slightly below average. Domestic noise represents more than half of complaints and, as we have illuded to in Activity Data Reports, noise from dogs and from audio devices remain key drivers of this. With commercial premises it tends to be a small number of these that certain residents have concerns about, and things like a change of DPS in a pub and the business looking at more diverse ways of bringing in revenue can lead to friction with the local community. Overall, it still suggests however, that the environment for Worcestershire residents is good.

Overall income was good and income from non-partner sources was over £384,000. This represents 12.73% of the budget from 2016/17, which we have used for comparison over the years.

The increases in both salaries and hosting costs incurred, plus some modest some investments in areas like additional funds for gull control in the City and the continuous analyser purchased for Wychavon at Wychbold, have pushed up the overall spend by the partners. Therefore, the cost per head of population is up this year at £5.51 per head of population. As we have said previously, it is difficult to compare our costs with others because of the way the service is delivered, however we are sure this spend is comparable or modest compared to similar areas for the functions discharged.

Contact Points

Mark Cox, Technical Services Manager 01562 738023
Mark.Cox@worcsregservices.gov

Background Papers

Appendix A: Activity Report (separate document)
Appendix B: Performance indicators Table

WRS Board: June 2023
Page 165
Page No.

<u>Appendix B: Performance indicator table</u> **Table of Pls 2022/3**

Indicator	Reporting period	Q1	Q2	Q3	Q4/ Outrun	
1. % of service requests where resolution is achieved to customers satisfaction	Quarterly NB: fig is cumulative	55.6	54.1	57.9	59.2	
2. % of service requests where resolution is achieved to business satisfaction	Quarterly NB: fig is cumulative	98.7	98.6	98.2	98.1	
3. % businesses broadly compliant at first assessment/inspection	s Annually	98.4	Bromsgrove 99.2% Malvern Hills 97.9% Redditch 97.0% Worcester City 98.9% Wychavon 97.6% Wyre Forest 98.4% Worcestershire 98.2%	98.2	Bromsgrove 99.3% Malvern Hills 97.8% Redditch 97.1% Worcester City 99.0% Wychavon 97.6% Wyre Forest 98.5% Worcestershire 98.3%	
4. % of food businesses scoring 0,1 o 2 at 1st April each year	Annually	1.6	Bromsgrove 0.8% Malvern Hills 2.1% Redditch 3.0% Worcester City 1.1% Wychavon 2.4% Wyre Forest 1.6% Worcestershire 1.8%	1.8	Bromsgrove 0.7% Malvern Hills 2.2% Redditch 2.9% Worcester City 1.0% Wychavon 2.4% Wyre Forest 1.5% Worcestershire 1.7%	
5 % of drivers licence renewal applications issued within 5 working days of receipt of a complete application	6-monthly	NA	98%	NA	97.5%	
6 % of vehicles found to be defective whilst in service Number of	6-monthly	NA	37 = 2.37% of 1562 vehicles on the road county-wide	NA	84 = 5.4% of 1546 vehicles on the road county-wide	
vehicles found to be defective by district and the percentage this represents of the			BDC 3 MHDC 1 RBC 25 WC 2 WDC 1 WFDC 4		BDC 5 MHDC 4 RBC 47 WC 11 WDC 7 WFDC 10	

WRS Board:June 2023
Page No.

fle	et county-wide					
7	% of service requests where customer indicates they feel better equipped to deal with issues themselves in future	Quarterly NB: fig is cumulative	46.7	45.9	54.9	57.0
8	Review of register of complaints/ compliments	Quarterly NB: fig is cumulative	8/23	19/37	24/72	28/116
9	Annual staff sickness absence at public sector average or better	Quarterly NB: figure is cumulative	0.90 days per FTE	1.79 date per FTE	2.44 days per FTE	2.93 days per FTE
10	% of staff who enjoy working for WRS	Annually	NA	NA	NA	92%
11	% of licensed businesses subject to allegations of not upholding the 4 licensing objectives	6-monthly	NA	Bromsgrove 2.2% Malvern Hills 1.3% Redditch 1.3% Worcester City 2.8% Wychavon 3.8% Wyre Forest 3.5% Worcestershire 2.7%	NA	Bromsgrove 7.2% Malvern Hills 4.1% Redditch 8.1% Worcester City 8.5% Wychavon 8.2% Wyre Forest 9.5% Worcestershire 7.6%
12	Rate of noise complaint per 1000 head of population	6-monthly	NA	Bromsgrove 0.97 Malvern Hills 0.76 Redditch 0.91 Worcester City 1.14 Wychavon 0.69 Wyre Forest 1.04 Worcestershire 0.91	NA	Bromsgrove 2.26 Malvern Hills 1.93 Redditch 3.09 Worcester City 3.40 Wychavon 2.07 Wyre Forest 2.75 Worcestershire 2.57
13	Total income expressed as a % of district base revenue budget	6-monthly	NA	£232,520, which is 7.7% as a proportion of the 2016/17 revenue budget figure (£3,017,000)	NA	£384,185 which is 12.73% as a proportion of the 2016/17 revenue budget figure (£3,017,000)

WRS Board: June 2023
Page 167
Page No.

(16/17)					
14 Cost of regulatory services per head of population (Calculation will offset income against revenue budget)	Annually	NA	NA	NA	£5.51

WRS Board:June 2023
Page No.

Activity Report | 2022-23

Bromsgrove

District Council

www.bromsgrove.gov.uk

Malvern Hills District Council www.malvernhills.gov.uk



Worcestershire

Regulatory Services

Supporting and protecting you







Page 169

Foreword

Welcome to the final activity report for 2022/3. It follows the format you will all now be familiar with and covers the period 1st January to 31st March 2022, but the graphs and tables allow comparison with the data in previous quarters and years.

Stray dog numbers fell slightly during quarter 4, but remained at high levels. Complaints increased in the same period.

Progress continued with the FSA's Food Recovery programme with a significant number of interventions in Q4, lower than the same period last year but still significantly contributing to the recovery programme. Food complaints appeared to plateau. Activity on Health and Safety at Work fell slightly but we continue to have a number of on-going investigations into fatalities on the service's books.

Licensing work remained on an even keel through the quarter, at levels close to what would be anticipated. Information requests were up, possibly reflecting the increased levels of demand for planning responses, to which that area is often linked.

Pollution and nuisance complaints followed their usual seasonal upward trend from their low point at the end of Q3. The size of the increase this quarter may be linked to the relatively good weather in the earlier part of the quarter.

hope the report demonstrates the volume of work staff are undertaking and that some of the stories behind the numbers highlight the difficulties staff sometimes face. If you have further queries, please feel free to contact myself and the Team Managers.

Head of Regulatory Services

Community Environmental Health

Quarter One

The Community Environmental Health Team were kept incredibly busy throughout quarter one across the whole range of environmental health work.

Tragically we received a report in respect of a fatality at a white-collar boxing event which we are investigating in close collaboration with the Coroner's Office. Additional ongoing health and safety investigations include an accident involving a vehicle hitting an employee on private land in Kinver, whereby we had to detain the vehicle for examination, and a prosecution file has been submitted to Legal Services in respect of a serious forklift truck incident at a major retailer.

Your Officers resolved a significant private water supply issue in Timberhonger, providing support to the UK Security Health Authority in providing notices to residents on elevated Arsenic levels. Officers worked hard with landlord to resolve the issue, getting the water tested and implementing a regime for regular testing.

The Team attended, and in some cases chaired, Safety Advisory Groups throughout the period to ensure public safety including those convened for the Commonwealth Games Queens Baton Relay throughout the County.

Dispulsance work, WRS worked with a car wash in Pershore in meeting it's undertaking in respect of woks to resolve a noise problem. We were also able to provide expertise in advising a local business in preventing light nuisance to residents where a film company was using their premises to film at night. We continued to receive a significant neighbor of complaints concerning pubs having live music events in their gardens, often where they were fundamentally unsuitable for such events due to the proximity of neighbouring residential premises. We adopted a proactive intelligence-led approach to monitoring various large-scale events planned through the summer and served abatement notices in respect of noise from fans in Evesham, a cockerel crowing at a café in Bromsgrove, noise from barking at kennels and odour nuisance in Ombersley linked with a Planning enforcement notice. Another cockerel case made the national press, appearing in "The Sun", where we had been able to intervene and resolve the case.

A landowner in Worcester was served with a notice in respect of controlling rats and a Simple Caution was issued in respect of a long-running nuisance case involving barking dogs in Worcester. We also dealt with disturbance from a warehouse rave, carried out a BS4142 noise assessment on an industrial company in Evesham and investigated smoke nuisance from a business directed to burn tomato plants by The Animal and Plant Health Authority in Throckmorton.

A sad case involved the case of a deceased gentleman who had been resting with a Worcestershire Funeral Director for several months. We were contacted as conditions were getting very difficult for the staff and, for the dignity of the deceased, a funeral was needed. The situation was that money could not be released from the Estate and the daughter was abroad and unable to act. Your Officer intervened under the Public Health (Control of Diseases) Act 1984, and we were able to make the appropriate arrangements.

In food safety work, we were able to deliver 729 Inspections of which 185 were "first time" as we continued to focus on the Food Standards Agency Post Pandemic Recovery Programme which commenced in August 2021 and runs to March 2023.

Private Water Supplies and Drainage

Our private water supplies specialist, who holds Drinking Water Inspectorate accreditation for water sampling, is currently undertaking sampling for a neighbouring local authority as part of our income generation work. Your Officers have been liaising with Seven Trent Water regarding several problems with odour from sewage pumping stations, including some which are yet to be adopted as part of major new housing developments. We are also in the process of obtaining a warrant to access premises in Redditch where it is suspected that sewage is leaking from their system into a neighbouring basement, where the occupier has refused us access.

Infection Control

The team continue to liaise with Public Health to ensure preparedness for any Covid-19 seasonal surge which may increase demand on the service to deal with outbreaks and potentially public health funerals.

Nuisance

The team is currently dealing with appeal against a noise abatement notice served on premises in Wyre Forest relating to noise from dogs barking at a kennels. The hearing, in the Magistrates Court, will be heard in December. We are also working with licensing colleagues to investigate whether there is breach of a Noise Abatement Notice served for essive barking from kennels located in Wychavon, which resulted in a residents meeting being arranged to explore the issues involved.

Notice under the Prevention of Damage by Pests Act has been served on premises at Rose Hill, Worcester, in relation to a rat infestation. Should action not be taken by the owner to put things right, then remedial works can be carried out by the service in default.

Several complaints have been received concerning smoke/odour from newly installed log burners at domestic premises around the county. It is believed that these may be driven by the rise in fuel costs, and the situation is being monitored to establish if this is going to become an increasing problem.

Food Safety

184 new food registrations were received between July and September and the sector remains very volatile, with 390 premises having closed over the same period. Your officers made a total of 535 food safety interventions during the period and two Appeals were received challenging the Food Hygiene Rating Score (FHRS) awarded, one of which was upheld by your Food Lead. In income generation work, 21 Food Export Certificates were issued and 9 FHRS re-rating requests were received.

Two Hygiene Emergency Prohibition Orders were served during the quarter and ratified by magistrates, one on a food producer in Bromsgrove for production in an unsuitable and hidden food room and one on a business in Malvern for generally dirty conditions and another hidden food preparation room. Prosecution files are in preparation for these cases. Two other enforcement files for serious non-compliances are being prepared, relating to businesses in Malvern Hills and Redditch districts.

Quarter Two (Continued)

Page |

Your officers are spending considerable time in supporting businesses with allergen compliance, particularly in respect of cross contamination risks in kitchens, which continues to present challenges to many food businesses across the county and falls to Environmental Health to deal as a food safety matter. There is also joint activity with Trading Standards on wider aspects of allergen controls.

The ongoing financial crisis is impacting on businesses and where they receive a poor FHRS score, there are signs of an increase in requests for re-rating visits. If a food premises gets a FHRS Level 0 (the lowest) they are automatically removed from platforms such as "Just Eat".

Businesses scoring Level 0 to Level 2 continue to attract press interest as they are published on the national website. Reports of officer visits are also releasable under the Brand Standard and do not require a Freedom of Information request. These two factors are assisting us in ensuring that improvements are made as poor ratings affect trade. The Food Lead can refuse to re-rate premises with serious contraventions for up to three months during which time they must demonstrate that they are able to comply over a reasonable period. For other businesses the average revisit is made within two weeks.

WRS continues to play an active role in national activities related to food safety. Your Food Lead is now Chair of the Primary Authority Expert Panel for the Hospitality sector which is supported by BEIS. The Food Standards Agency is also beginning to reach out to local authorities about a review of The Food Law Code of Practice into how interventions are done, but it is unlikely there will be major changes to the current ways of working until 2024. WRS continues to blaze the trail in respect of the use of integligence to drive its intervention programmes.

Health and Safety

The team is being kept very busy with some complex and challenging health and safety accident investigations, some of which have involved fatalities and close liaison with West Mercia Police. More details of these can be shared once they have progressed through the legal process.

WRS officers have also been instrumental in the process of ensuring that the professional Worcester Warriors Premiership rugby team could fulfil their home fixtures by working with the safety officer at the club to maintain the General Safety Certificate for Sixways as the club unfortunately passed into Administration. This Safety at Sports Grounds work is carried out on a contract basis by WRS on behalf of Worcestershire County Council who have the legal responsibility for issuing safety certificates. Our ongoing work secures events being held safely at Sixways Stadium.

It is worth noting that all the work described in this section is carried out by a single multi-disciplinary Community Environmental Health team, with professional officers supported by their line managers balancing all of these competing demands across an extensive and challenging range of subject areas.

ag

In Quarter 3 we have chosen to highlight some of the intelligence-led health and safety investigations that we are currently conducting on your behalf. These are often complex and very resource intensive. Partners have not funded a health and safety programme of inspections for some years, but the intelligence-led approach adopted by WRS provides for a robust and efficient targeting of resources and interventions to ensure that Partners continue to meet their statutory obligations.

During the reporting period WRS received a report of a work- related accident from the management of a local warehouse. The injured employee was closing an electrically powered roller shutter door. As the door descended it came into contact with a roll of industrial cling film which had inadvertently been propped up in the door channel by another member of staff. This caused a loop of cable to come out of its housing which became entangled around the arm of the door operator who simultaneously pressed the upward travel door control. This caused the cable loop to tighten, lifting the operator from the floor. He consequently sustained an arm injury. The company were subsequently served with three Improvement Notices under the Health and Safety at Work etc Act, which were complied with within the set timescales. More rigorous and frequent safety checks were introduced, and key employees were provided with refresher health and safety training.

A further tragic incident gave rise to the death of a nine-year-old boy at a four-by-four off roading centre which came to the attention of WRS inspectors following notification from the local police. On this occasion the father of the boy was attempting to drive his Land Rover up a steep hill when its engine is believed to have stalled. The car, which contained two adults in the front and three children in the rear then began to slide down the incline. As it did so it became unstable, apparently hitting a tree and rolling several times. It is believed that the boy was thrown from the vehicle sustaining fatal injuries. The accident is currently being investigated by the police (who retain primacy) with support from WRS Officers.

Your Officers continue to work with the Coroner's Office and West Mercia Police in respect of a fatality during a white-collar boxing event. Informations have been laid for the prosecution of a well-known retail chain in respect of a nasty injury involving a forklift truck in collision with a member of the public, and investigations continue into a serious accident involving an escalator at a popular county shopping centre.

In other work, the service was subject to an appeal in respect of a noise abatement notice served on the operators of Northwood Farm. A full day trial took place with the appellants employing a barrister. This was a challenging case, but WRS were successful, the notice being upheld by the Court.

Officers have noted an unusually high volume of service requests in respect of nuisance for the time of year, with spikes before and after Christmas. A high proportion of these relate to barking dog complaints, including several from kennels/boarding establishments. Notice has also been served in relation to motocross events being held at land near Feckenham. Breaches of the Notice are being investigated with a view to further formal action being taken.

With regards to our events work, WRS Officers presented the Safety at Sports Ground Annual Review to October's Worcestershire County Council Planning and Regulatory Committee. Officers have issued a Special Safety Certificate for Six Ways' Firework Display and conducted checks of the food vendors attending Worcester's Victorian Fayre. WRS facilitated Safety Advisory Groups for Bromsgrove Sporting Football Club and The Three Counties Agricultural Showground and Officers have attended counter terrorism training.

In the seemingly less glamorous but equally important world of public health, your Officers dealt with a bed bug problem at rented premises in Worcester, the tenant inadvertently importing them within second-hand furniture that he was re-selling. The pests subsequently made their way into the neighbouring private house, believed to be through the party wall through a vent in the chimney flue. The team has seen an upturn in requests for public health funerals, the number of rodent complaints being received is increasing, and Officers have received several service requests in respect of septic tanks.

Together with the Food Safety Information Report accompanying this briefing, Members will appreciate the breadth of work currently being carried out by your Community Environmental Health Team.

Your team continued its food recovery programme with 229 food hygiene interventions being undertaken in Q4, with 97% resulting in a compliant or better rating being issued.

However, where unsatisfactory standards were found, swift remedial action was taken. A Bakery trading from Callow Hill House, Callow Hill, Rock, DY149XD was issued a level 0 food hygiene rating on 24/01/2023 due to an inadequate food safety management system, poor standards of cleaning, a lack of staff training, inadequate food storage and pest control issues. Notices were subsequently served to secure the required improvement.

Food hygiene Notices were served on premises in Wychavon where the takeaway was found to have an inadequate food safety management system and on a coffee house found to have an inadequate food safety management system and lack of staff training.

Premises in Stourport received formal Notices due to a lack of staff training, inadequate hot water supply, pest control issues and lack of electrical and gas certificates.

Officers have an ongoing investigation into premises in Redditch which prepared a meal for an employee who subsequently suffered an anaphylactic shock, and also investigated an accident in Redditch where two members of the public fell down an escalator and sustained minor injuries. Remedial action has subsequently been taken by the business.

Kannels trading in Wychavon breached a noise abatement notice by failing to prevent noise from barking dogs at the premises. The business is moving to new premises and is providing regular updates on the relocation process.

Abatement notices were served in respect of noise from an illegal motorcycle track in Redditch and barking dogs in Bromsgrove and Wyre Forest. Notices were also served in respect of drainage issues in Redditch and Wychavon and pest issues in Worcester City.

Improvement Notices were served on a leisure centre in Wychavon following complaints and an investigation into poor swimming pool conditions.

Licensing

Ouarter One

The first quarter of every year always sees a steady increase in applications and this quarter has been no different with an increase in TENs applications leading the way as usual this time of year closely followed by taxi licensing.

The team are out doing more visits than ever before in all areas of licensing and this has illustrated where more resource have been allocated and more so in certain areas rather than others. These compliance visits will continue throughout the remainder of the year. Caravan licensing inspections have reached the second phase of the project with the majority of less contentious sites across Wychavon and Worcester City now being visited. There have been scheduled Taxi checks undertaken across the County and some in partnership with the County Council and officers are still finding problems with vehicles. The team will be looking to do more communication activities with the trade on the back of this. Animal licensing inspections have also peaked with officers now looking at the interim inspections that are required to be undertaken within the duration of a licence.

Within Taxi Licensing the Taxi Standards work has continued and the team are working with various suppliers to agree a provider for the 'Competency Certificate' whereby naw drivers will undertake a suite of training as required under the new guidance.

Lensing officers have also commenced their annual training sessions for Members across all districts with more training to be provided later in the once the Taxi Standards have been implemented.

Ouarter Two

The increase in summer events have seen the licensing team dealing with an increase in TENs applications and therefore we have increased capacity in the team to deal with these and cover the teams annual leave over the summer. You will see all other applications have started to slowly dip as they have done so in previous years around this time and this usually starts to increase again around the end of Quarter 3.

The Licensing team successfully implemented the Taxi Standards across all six districts with all new drivers from the 1st September 2022 now undertaking the new competency certificate delivered by Worcestershire County Council. There were mop up sessions held for applicants that were already in the system and had not completed the various elements required by each district prior to this date.

Phase 3 of the Caravan project commenced and these are the more problematic sites where officers have not had a lot of historic contact with the site owners so they will be visited by officers to ensure compliance. The project has flagged some very well run sites across the two districts but also some very contentious ones where planning colleagues have required involvement. The long term aim is to have all officers trained in doing inspections so any issues can be dealt with quickly and efficiently.

Animal Licensing inspections continue with an increase in unregulated activity and complaints taking up more officer time. With the regulations now being in implementation since 2018 there is a lot of work being undertaken by managers across the Country in liaison with external stakeholders to re-look at the legislation, guidance and the wider ramifications of its introductions with a view to making changes. With this in mind the focus of the team has now been on how officers can streamline the process. There centinues to be intelligence led project work on Illegal dog breeding and work with the intelligence team has continued to develop this since the spike during covid. The team also had their first appeal lodged at the First-Tier Tribunal against a refusal of an Animal Activity Licence.

Quarter 2 saw an increase in the number of sub committees being held with officers preparing reports and information with a very unusual high number of 11 sub committees in the number of the number of the number of complex and contentious premises reviews in the north and officers have been preparing reports and information for committee members to consider.

Licensing applications continue on an upward trajectory this quarter compared to the same time pre-covid levels so the team remain busy especially processing TEN applications and answering queries around the Licensing Act and Taxi applications. Alongside the processing of applications the team have been working on numerous projects outlined below, Committee work and enforcement activity across the County.

The caravan project that commenced earlier this year has now come to an end with all three phases now complete. All sites that required inspections across Worcester City and Wychavon have now been inspected and any advice provided will be followed up by officers. Overall site owners have been very co-operative and engaged well with the team.

As part of the teams licensing review strategy there has been a full review of the Animal Licensing Process and a project group will be set up next year to look at how improvements can be made to incorporate all the lessons learnt from Operation Lisbon which looked at illegal dog breeding cases but also taking into account that the current animal licensing legislation and guidance implemented in 2018 is being reviewed nationally therefore the team would like to be at the forefront of those conversations sharing learning and advising on best practice.

Once again officers supported the Victoria Fayre with both environmental health and Worcester city colleagues which involved the team carrying out licensing and enforcement related activity over the whole three days and supporting the event organisers as and where the teams skillset was required.

Forcement activity has continued across the County using a combination of both complaint and intelligence data to deploy resource accordingly. This has included joint taxi enforcement with West Mercia in both Redditch and Worcester City looking at both driver etiquette and vehicle checks. Officers have also worked with civil enforcement officers in Worcester City in the night time economy carrying out taxi enforcement.

As part of the WRS strategic priorities workstreams the Night Time Economy (NTE) project has commenced and the team are assessing the work areas that have fallen out of a NTE priorities workshop and these will be looked at in more detail next quarter.

The Licensing team have seen a small decrease in applications towards the end of this quarter however queries and complaints remain consistent with some being more complex and taking longer for officers to investigate.

There has been an increased level of proactive inspections and compliance checks across the County this quarter with officers undertaking a range of operations including vehicle checks, Night Time Economy Visits to ensure compliance of taxis and licensed premises, inspections of gambling premises and more work around vehicle checks at the Council's identified garages. Some of this work has been undertaken by many of our partner agencies including West Mercia Police, trading standards colleagues, Worcester Bid and colleagues at Crossgates Garage.

The team have continued to work with all District Councils to implement methods for the introduction of electric vehicles as part of their wider council carbon neutral agenda and we will continue to look at the best approach for their fleet taking into account the make-up of their current fleet and the age criteria policy of each council. Some of these options have included discussions around changing the age criteria of the fleet of vehicles licensed alongside implementing incentives for drivers to move to electric vehicles.

Each Council's Gambling Statement of Principles were reviewed and approved by each district last year and following this a comprehensive plan was rolled out to undertake Gambling inspections across all six districts. Work has commenced on the Local Area Gambling Profile Refresh which is coming up to 5 years old so this will be available to see in the next financial year. The majority of the premises inspected by officers (betting shops, adult gaming centre and Bingo premises) were very well managed and cempliant with licence conditions, staff were well informed and the required safer gambling measures all in place. The premises inspected were on the whole part of national characteristics and management were set out by the company/head office.

Technical Services

Ouarter One

Information Management

Quarter one is particularly busy for our Information Management and Database Administration team with the preparation and submission of most of the service's government returns. Much of the day to day activity has been focused on increasing security and resilience of our systems. This has included include regular updates and patches to our main back office system, facilitating the recall of all laptops and mobiles for security updates, and promotion of cyber security awareness for all staff. In addition the team continues to help to support the income generation target of the service by delivering paid for services to Bromsgrove and Redditch Council's Planning Department, Worcestershire County Council Trading Standards and Tewkesbury Borough Council's Environmental Health & Licensing teams.

COVID Advisors

With no COVID restrictions in place the work of supporting the public and businesses with COVID recovery was continued through the first quarter of this year. This supporting Environmental Health colleagues providing advice and guidance to businesses through low level food hygiene inspections where compliance had been adversely pacted by the pandemic and to residents affected by nuisance where businesses had sought to change their operating methods to comply with restrictions or adapt to public demands post COVID. On the 20th April COVID advisors assisted with the Vaccine pop up clinic in Worcester where there was an uptake of 90 vaccinations, and at further clinics in Worcester on the 7th May with an uptake of 71 Vaccinations and 28th May with an uptake of 12 vaccinations.

With COVID funding due to come to an end, a process of diversification was undertaken to enable the team to utilise their skills in engagement and contribute towards the service's income generation targets by providing meaningful assistance to our Partner authorities with the Homes for Ukraine scheme. Advisors, have been carrying out safeguarding checks for the guests arriving from Ukraine for Bromsgrove and Redditch during this period.

Enforcement Team

During quarter one of this year, we have been utilising former contact tracing staff with enforcement skills and knowledge to complement our existing service provision and enable us to widen it by assisting Bromsgrove, Malvern Hills, Redditch, and Wychavon Planning Enforcement teams. For Bromsgrove and Redditch, we have been delivering the vast majority of the service delivery deploying a range of investigative and enforcement tools to assist with COVID-backlogs and skills, knowledge and experience shortages. The work is exceptionally varied, ranging from unauthorised changes of use to breaches of permitted development rights and for Redditch and Bromsgrove areas will continue for the rest of the year.

Information Management and Database Administration

In addition to our normal workload, we worked with Wyre Forest IT to plan and then re-equip our office in keeping with our agile working approach. Most desks now have a simplified and more efficient docking system for laptops, which just requires single cable to connect. This move to mainly using laptops will reduce the duplication of devices and licences we use to reduce costs. We have continued to support the WRS budget with providing support services to Bromsgrove and Redditch Development Control, Worcestershire Trading Standards and Tewkesbury Borough Council's Environmental Health and Licensing teams.

The WRS website is continually developed to support our self-service options and has included accessibility checks. During this last quarter we have been running our annual website review, where our webpage content is reviewed and updated where necessary. This is a key component of our ability to enable self-service and provide appropriate advice and resources with the aim of reducing customer demand on our phone line and email traffic. As you would expect, over the quarter we have taken part in various activities designed to increase the security and resilience of the computer system we use and activity reduce our vulnerability to cyber attacks. These activities include regular updates and patches to our main back office system, record retention and deletion, and cyber security awareness for all staff.

Former COVID Advisors

From the 6th July the remainder of the COVID Advisors joined in the efforts to help assist with the Homes for Ukraine Scheme and support our Partner Authority colleagues. The ee part time Advisors assisted with Safeguarding and welfare checks for the scheme in Redditch and Bromsgrove areas and two full time Advisors assisted with property checks for the scheme in Wychavon and Malvern Hills areas. With currently 75 hosts in Bromsgrove, 46 in Redditch, 180 in Wychavon and 140 in Malvern (and with more band added each week) our District colleagues have been under pressure and on a cost recovery basis we have been supporting the work to ensure the impact on wider service delivery has been minimised. The team have enjoyed being able to support the scheme but there have been some complex and challenging cases, which is understandable given the on going situation in Ukraine and the uncertainties for both hosts and visitors.

Dog Warden Service

During the last quarter, the dog warden service has sadly seen more strays being picked up in poor condition and needing more veterinary care. It is likely the cost of living crisis is already having an impact on the ability of the wider public to care for their dogs, as evidenced in the dogs we are seizing. We have picked up numerous welfare dogs, some with broken legs, open wounds, sores, sarcoptic mange, infected ears and eyes and an awful lot with matted fur. It is assumed that the increased cost of veterinary and grooming care with reductions in disposable income means dog owners are struggling financially and can no longer afford to get them the care needed. Wider impacts of the cost of living crisis may also be being seen with an increase in requests for assistance in rehoming/handing over dogs that are no longer wanted due to domestic violence, hardship and owners needing to rehome their dogs in emergency situations where they are having to seek refuge and cannot take their pets with them.

Quarter Three Page | 15

Information Technology

As well as our day to day work, we have been involved in additional work and testing with our host IT as we prepare to upgrade most of our servers we use for our back office systems, with the intention to increase the resilience and efficiency of these systems which are used to support all aspects of the work our service undertakes. This work is due to be completed in the next quarter.

We have continued to provide Uniform support functions and development for other local authorities. We currently do this for Bromsgrove and Redditch Council's Planning department, and for Tewkesbury Borough Council's Environmental Health and Licensing departments. This contributes towards income supporting the WRS budget, together with the work we do on behalf of Worcestershire County Council's Trading Standards.

Over the quarter we have taken part in various activities designed to increase the security and resilience of the computer system we use. These activities include regular updates and patches to our main back office system, record retention and deletion, and cyber security awareness for all staff.

We have been working with our host IT, as they prepare to move to a new web-based telephone system. This is due to be implemented in the next quarter.

Planning Enforcement

RS between July and September. Officers have encountered a range of issues from unlawful advertisements to buildings without planning permission. We work closely with our partners across the two Councils and have investigated referrals made by the Housing Team, Councillors and members of the public.

The planning enforcement team have been busy investigating suspected breaches of planning control throughout Redditch and Bromsgrove, 65 cases were referred to planning and believed to planning planning permission. We work closely without planning permission. We work closely without planning permission. We work closely planning and transparent across the two Councils and have investigated referrals made by the Housing Team, Councillors and members of the public.

The planning enforcement to buildings without planning permission. We work closely across the two Councils and have investigated referrals made by the Housing Team, Councillors and members of the public.

The planning enforcement so buildings without planning permission. We work closely across the two Councils and have investigated referrals made by the Housing Team, Councillors and members of the public.

The planning enforcement so buildings without planning permission. We work closely across the public interest to buildings without planning permission. We work closely across the public interest to buildings without planning permission. We work closely a

Former COVID Advisors (now support for Homes for Ukraine work)

The remaining Officers continue to support Bromsgrove, Malvern Hills, Redditch and Wychavon with the Homes for Ukraine work. The officers continue to support with the safeguarding and welfare checks, helping with the rematching/rehoming process where some host and guest pairings are coming to the end of their sponsorship or in the event of relationship breakdown. The Officers assisting in Bromsgrove and Redditch are also providing a lot of aftercare when the guests become independent moving into a private rental accommodation such as helping set up bills and finding local schools etc. With the large number of hosts across the four authorities with more being added each week, the workload is considerable but rewarding.

On 22nd December DLUHC announced that the £350 "thank you" payments will be extended from 12 months to 2 years, which means our officers through the partner authorities will be able to continue to support guests who are not yet ready to move into independent accommodation, enabling them to stay in sponsorship longer with an existing host or a new host. The current support arrangements for Bromsgrove and Redditch has now been extended till April 2024 with the Malvern and Wychavon arrangements due to end with this financial year.

Quarter Four Page | 16

Planning Enforcement

The planning enforcement team continue to be very busy dealing with suspected breaches of planning control in the Redditch and Bromsgrove areas. 104 cases were referred for WRS officers to investigate through the January to March period. The work load is varied and the team have dealing with several partner agencies including MATES (Multi Agency Targeted Enforcement Group), Police, housing Associations, Councillors, Planning Officers and members of the public. Cases range from windows replaced incorrectly in conservation areas to issuing enforcement notices for persons stationing and residing in caravans in the greenbelt. Our officers have a wide range of knowledge and experience with enforcement tools which is assisting with the investigation and enforcement of breaches of planning control identified. The team are also assisting Bromsgrove and Redditch Councils in reviewing and updating their Planning Enforcement policy, so the public and businesses are aware of the processes and procedures followed in our day to day conduct and what they can expect.

COVID Advisors (Homes for Ukraine Support Workers)

This quarter the former COVID Advisors continued to assist with the Homes for Ukraine scheme in Malvern Hills, Wychavon, Bromsgrove and Redditch districts. The work remains largely that of safeguarding and welfare checks, helping with the rematching/rehoming process. There are a significant number of hosts in all districts and the work of the former COVID Advisors is greatly assisting the teams in these districts to manage with the additional work the service brings. The assistance in Malvern Hills and Wychavon Districts ceased on 31st March 2023 with that in Bromsgrove and Redditch Districts continuing until at least March 2024.

ag Gall Control

Whercester City is the only Partner Authority where Gull Control activity is delivered, but significant preparations have been underway to ensure all contracts are in place ahead of the gull breeding season. Contracts for nest and egg removal, gull proofing and hawking were all signed this quarter. As the two species of gull of concern (Herring Gull and Lesser Black-backed Gulls) are protected species, any control has to be performed under licence. WRS have been fortunate to be granted a Organisational licence for the last couple of years representing a recognition of the robust processes and procedures that we have in place to ensure adherence to the legal requirements and our emphasis on non-lethal controls and comprehensive strategy of control. This has meant a significant amount of resource is required at this time of year to prepare evidence of harm and set our the detail of the measures making up our strategy of control in support of the licence application covering the coming year. Further information on gull control is available on the WRS website, or for a full review of the previous year's work and proposals for the following years which are presented to the Environment Committee each autumn, please see the Worcester City Council website (Committee meeting minutes section). Due to the experience and knowledge that WRS has developed in this specialism other local authorities have sought advice and under contract we deliver the gull control work and prepare the organisational licence on behalf of Bath and North East Somerset Council.

Dog Control

We are seeing increased numbers of older, poorly and welfare cases. There have been cases of Parvo (a highly contagious, serious disease which can be fatal to dogs) and we have sadly seen more dogs have to be put to sleep due to temperament and type. This is a decision we only take when the dog is deemed dangerously out of control and not suitable for rehoming into the public domain. The cost of living crisis is having a significant impact on animal charities and rescue shelters which has caused challenges in rehoming dogs swiftly after the statutory period and therefore reduces kennel availability.

Air Quality

On the 9th February, we were successful in our competitive bid to DEFRA and were awarded £248,400. Our project will look at enhancing our air quality monitoring across Worcester to provide real time data that can be used to drive local air quality policy, disseminate public health information and alerts about poor air quality episodes, and advise the public on interventions to reduce pollution and exposure levels. A specialist lead officer role was appointed for this area of work in March 2023 to lead this area of work to assist our ongoing work towards a Worcester City Air Quality Action Plan. Preparatory work also commenced on the sighting of a new Automatic Air Quality Analyser near Whycbold. We alo continued our NO2 tube replacement work and replaced a number of tubes across the County.

Contaminated Land

No update available for quarter four.

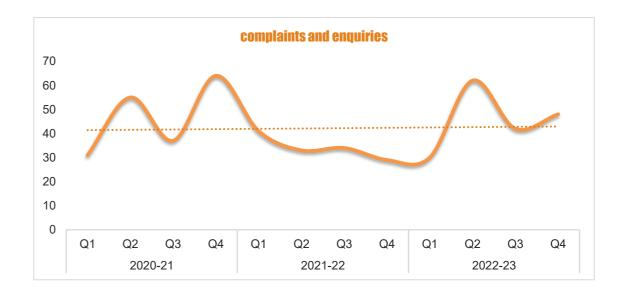
Dog Control

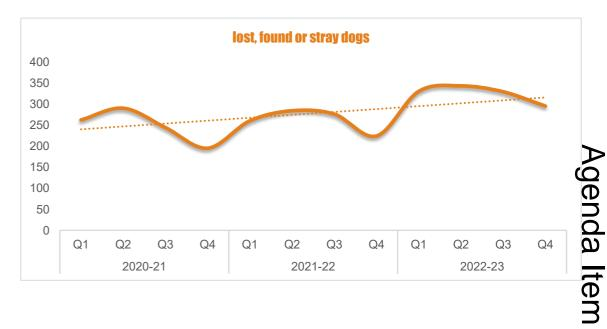
187

The chart (top right) shows the number of complaints and enquiries recorded by WRS over a three year period relating to dog control. Types of cases recorded under this category include fouling and persistent straying, dangerous dogs and welfare. The chart (bottom right) shows the number of dogs recorded by WRS as lost, found or seen straying.

The number of stray or lost dogs recorded by WRS during the year to is an increase of 25% compared to 2021-22, but an increase of 26% compared to 2020-21. Approximately 62% of cases related to 'contained' stray dogs; which means that a dog was found and held by, for example, a member of the public. Overall, 63% of contained strays were reunited with their owners, however, figures vary signifiacntly between local authorities.

In general terms, WRS receives a relatively low number of dog control emplaints. Based on the 91 complaints recorded, 57 have related to fouling and persistent straying, 19 have related to dangerous dogs, and 15 have related to welfare concerns.





Environmental Permitting

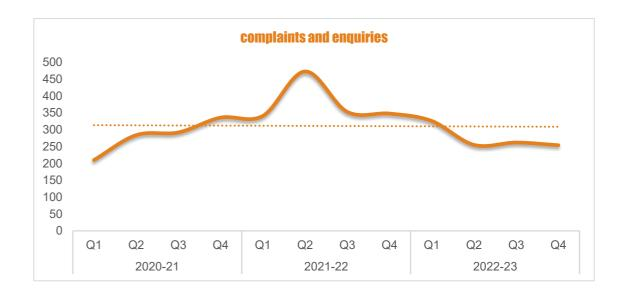
No update available for quarter four.

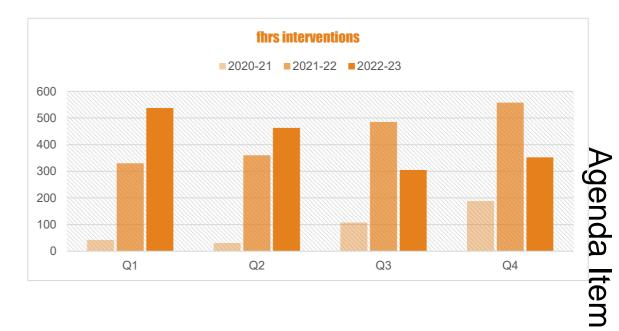
Food Safety

The chart (top right) shows the number of complaints and enquiries recorded by WRS over a three year period relating to food safety. Types of cases recorded under this category include complaints about food products, hygiene of premises complaints and requests for business advice. The chart (bottom right) shows the number of interventions conducted by WRS at premises included in the Food Hygiene Rating Scheme, commonly known as FHRS.

The number of food safety cases recorded by WRS during the year is a reduction of 28% compared to 2021-22, and a reduction of 2% compared to 2020-21. In general terms, a higher proportion of food safety cases are enquries such as requests for business advice or export health certificates. Based on the 473 complaints recorded, 74% have related to issues with products purchased from food businesses, whilst 26% have related to poor bygiene standards and practices.

The 1,657 interventions conducted at businesses included in the Food Hygiene Rating Scheme (FHRS), 69 were rated as non-compliant (0, 1 or 2) the most of these ratings issued to takeaways, restaurants, and small retailers.



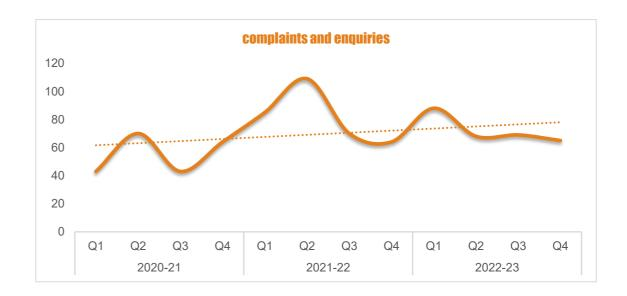


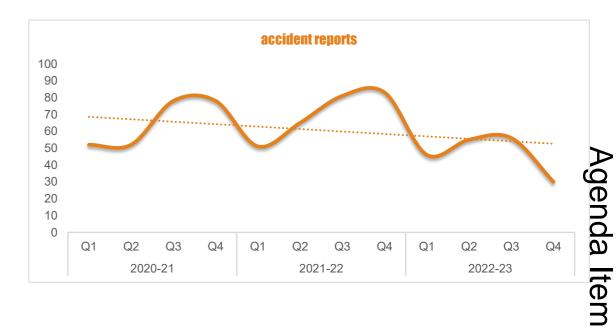
Health and Safety

The chart (top right) shows the number of complaints and enquiries recorded by WRS over a three year period relating to health and safety at work. This includes requests for business advice. The chart (bottom right) shows the number of notifications received by WRS relating to accidents.

The number of health and safety cases recorded by WRS during the is a reduction of 21% compared to 2021-22, but conistent with 2020-21. Approximately 39% of cases have been reports of accidents, with 49% relating to injuries where a worker was incapacitated for more than severn days and 32% relating to injuries to members of the public. The remaining cases were either accidents where major injuries were sustained, danergous occurances, and two fatalities. Slips, trips, and falls continues to be the promient cause of accidents.

Page 190

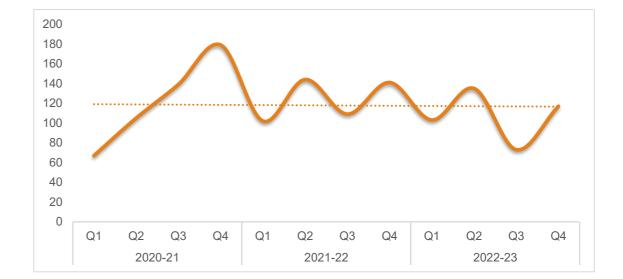




Information Requests

The chart (right) shows the number of information requests recorded by WRS over a three year period. Information requests can relate to either the following;

- Evironmental Information Requests
- Freedom of Information Requests
- Requests for information under the Data Protection Act 2018 and General Data Protection Regulation (GDPR)



Licensing

The chart (top right) shows the number complaints and enquiries recorded by WRS over a three year period relating to licensing. The chart (bottom right) shows the number of licensing applications.

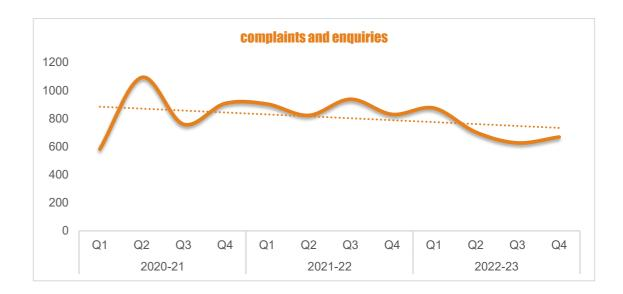
Licensing complaints, enquiries and applications relate to the following;

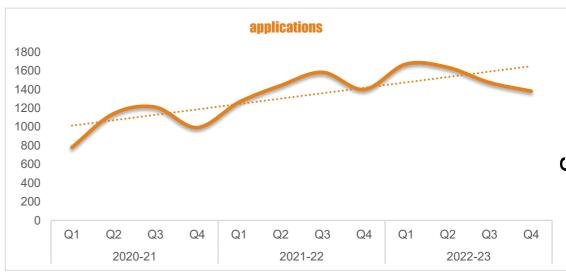
- Alcohol and entertainment (including gambling)
- Animals
- Caravans
- Scrap metal
- Sex establishments
- Skin piercing
- Street trading

Taxis

Re number of licensing cases recorded by WRS during the year is a reduction of 2% compared to 2021-22, but an increase of 21% compared to 2020-21. It should be noted, however, that there were significantly fewer licensing applications recorded two years ago due to COVID restrictions and the closure of many hospitality premises. Approximately 68% of cases have been applications and registrations; with 28% relating to private hire or hackney carriage vehicles, 26% relating to temporary events, and 16% relating to driver licences.

In general terms, WRS receives a higher number of enquiries about licensing matters than complaints about licensed or unlicensed activity. Based on the 532 complaints recorded, 40% have related to taxi licensing, 23% to alcohol licensing, and 22% to animal licensing.





Agenda Item 10

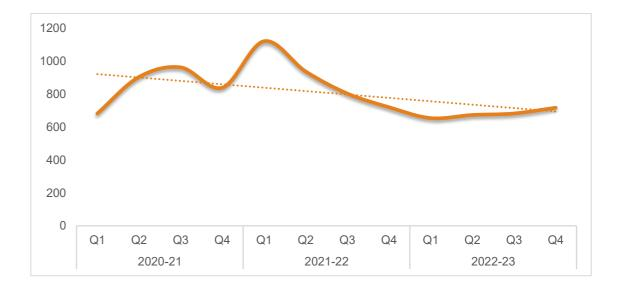
Planning

The chart (right) shows the number of planning enquiries completed by WRS over a three year period. The majority of these requests are consultations but can also include requests to discharge conditions.

Planning requests relate to the following;

- Air Quality
- Contaminated Land
- Environmental Permitting
- Food
- Health and Safety
- Nuisance / Noise
- Private Water Supplies

The number of planning enquiries completed by WRS during the year is a Conduction of 24% compared to 2021-22, but a reduction of 19% compared to 2020-21. Approximately 89% of enquiries have been consultations, whilst 52% the verelated to contaminated land. Around 16% of enquiries have been completed, on a contractual basis, on behalf of other local authorities.

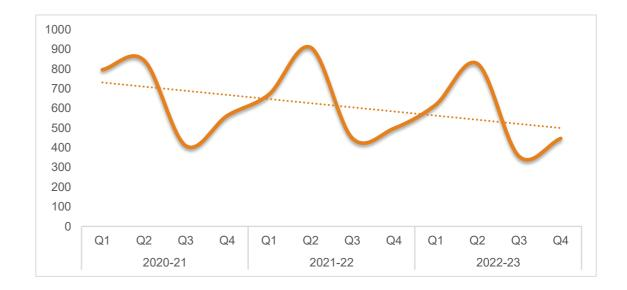


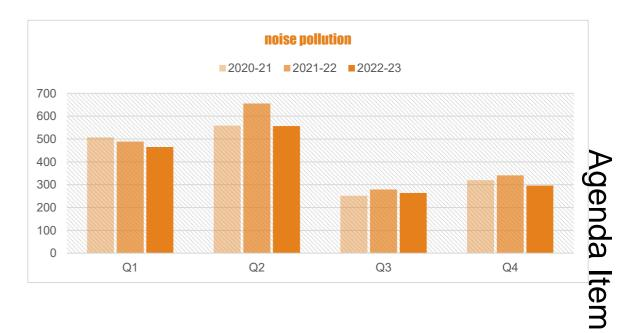
Pollution

The chart (right) shows the number of complaints and enquiries recorded by WRS over a three year period relating to pollution. Types of cases recorded under this category include contamination incidents, air pollution (smoke, fumes and gases), light pollution and noise pollution. The chart (bottom right) shows the number of complaints and enquiries relating to noise pollution.

The number of pollution cases recorded by WRS during the year is a reduction of 11% compared to 2021-22, but a reduction of 14% compared to 2020-21. It should be noted, however, that the increased number of cases two years ago coincides with COVID-19 restrictions and a greater number of residents being at home. It also should be noted that totals are in line with seasonal variations. Approxaimtely 70% of cases related to noise nuisances, with noise from domestic properties (such as from dog barking or noise from audio-visual equipment) the most promient sources. A further 12% of cases related to specificate.



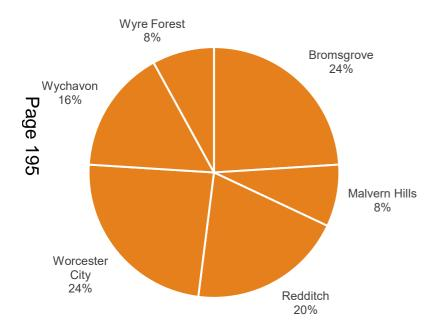




Noise

The table (right) shows the top 25 wards in Worcestershire with the highest case rate for noise pollution cases. It also shows the relative population and the number of cases recorded. The chart (below) shows the top 25 wards by district.

Note: Data shown on this page represents the 'year to date' and will continue to increase each quarter until the end of year report is published.

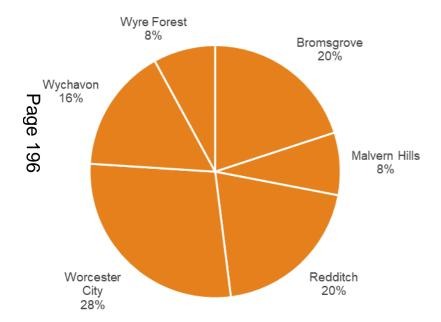


Ward	Total	Population	Rate
Marlbrook	16	2,878	5.56
Lickhill	11	2,409	4.57
Arboretum	24	6,130	3.92
Warndon	22	5,661	3.89
Headless Cross And Oakenshaw	32	8,282	3.86
Perryfields	6	1,557	3.85
Rainbow Hill	20	5,418	3.69
Cathedral	43	11,760	3.66
Teme Valley	7	2,059	3.40
Greenlands	32	9,462	3.38
Church Hill	27	7,991	3.38
Ombersley	8	2,459	3.25
Honeybourne And Pebworth	9	2,844	3.16
Lowes Hill	9	2,854	3.15
Gorse Hill	18	5,764	3.12
Evesham South	16	5,429	2.95
Foley Park And Hoobrook	31	10,689	2.90
Abbey	19	6,719	2.83
Nunnery	23	8,193	2.81
Droitwich South West	14	4,994	2.80
Batchley And Brockhill	25	8,930	2.80
Priory	12	4,384	2.74
Charford	10	3,677	2.72
Barnt Green And Hopwood	8	2,951	2.71
Rock Hill	8	2,970	2.69

Noise (2021-22)

The table (right) shows the top 25 wards in Worcestershire with the highest case rate for noise pollution cases. It also shows the relative population and the number of cases recorded. The chart (below) shows the top 25 wards by district.

Note: Data shown on this page represents the 'year to date' and will continue to increase each quarter until the end of year report is published.



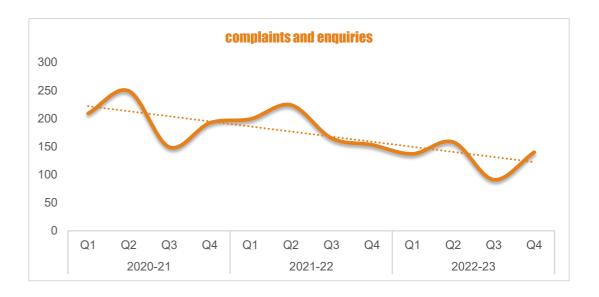
Ward	Total	Population	Rate
Eckington	22	2,669	8.24
Sanders Park	22	3,651	6.03
Norton	20	3,707	5.40
Marlbrook	14	2,890	4.84
Bedwardine	36	8,167	4.41
Harvington And Norton	12	2,756	4.35
Pinvin	13	3,105	4.19
Arboretum	25	6,233	4.01
Batchley And Brockhill	34	8,783	3.87
Rainbow Hill	21	5,511	3.81
Cathedral	43	11,763	3.66
Greenlands	33	9,329	3.54
Headless Cross And Oakenshaw	28	8,295	3.38
Perryfields	5	1,501	3.33
Winyates	27	8,184	3.30
Claines	26	8,076	3.22
Warndon	18	5,669	3.18
Link	20	6,438	3.11
Drakes Broughton	8	2,577	3.10
Church Hill	25	8,062	3.10
Avoncroft	10	3,300	3.03
Mitton	30	10,047	2.99
Gorse Hill	17	5,839	2.91
Wyre Forest Rural	26	9,106	2.86
Priory	13	4,636	2.80

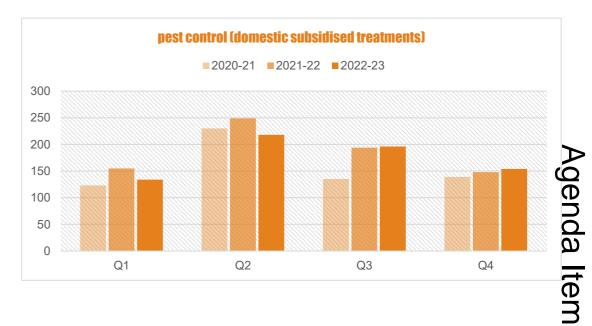
Public Health

The chart (top right) shows the number of complaints and enquiries recorded by WRS over a three year period relating to public health. Types of cases recorded under this cateogry include accumulations, public burials and pest control. The chart (bottom right) shows the number of subsidised pest control treatments have been carried out by contractors at domestic properties in four Worcestershire Districts (Bromsgrove, Malvern Hills, Redditch and Wychavon). Worcester City and Wyre Forest do not offer a subsidised pest control service.

The number off public health cases recorded by WRS during the year is a reduction of 29% compared to 2021-22, but a reduction of 34% compared to 2020-21. Approximately 63% of cases have related to pest control; whether enquiries about domestic treatments and sewer baiting, or complaints about pest control issues caused by the activity of neighbouring residents or businesses. A further 23% of cases have been complaints relating to cumulations at domestic properties which can also include pest control seves.

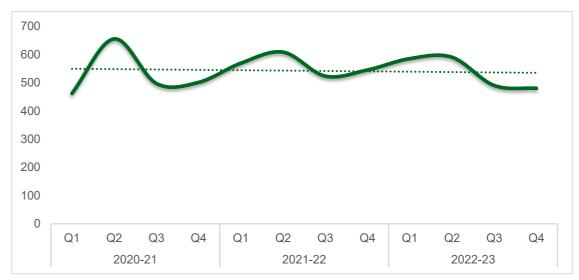
the 703 domestic treatments undertaken, approximately 60% have been due to issues with rats, 14% have been due to issues with wasps, and 34% have been due to pests at properties within the Wychavon district...





Bromsgrove

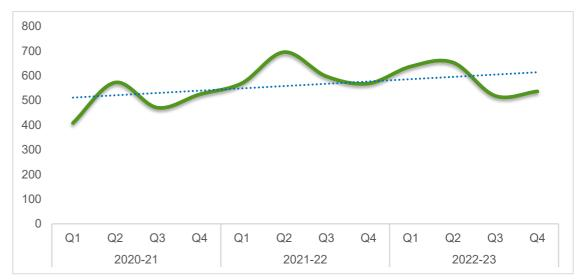
The data on this page relates to Environmental Health and Licensing cases (complaints, enquiries, applications and notifications) where the subject and/or enquirer were located within the Bromsgrove district.

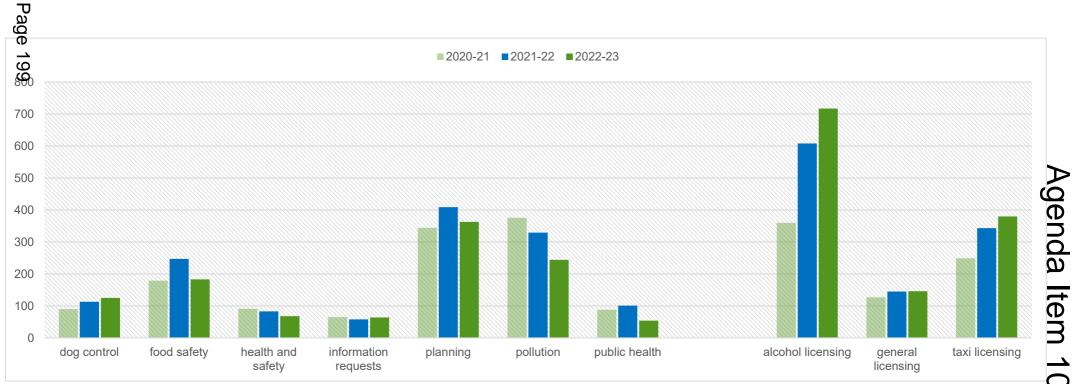




Malvern Hills

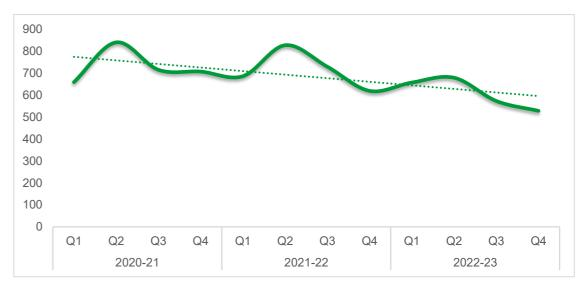
The data on this page relates to Environmental Health and Licensing cases (complaints, enquiries, applications and notifications) where the subject and/or enquirer were located within the Malvern Hills district.

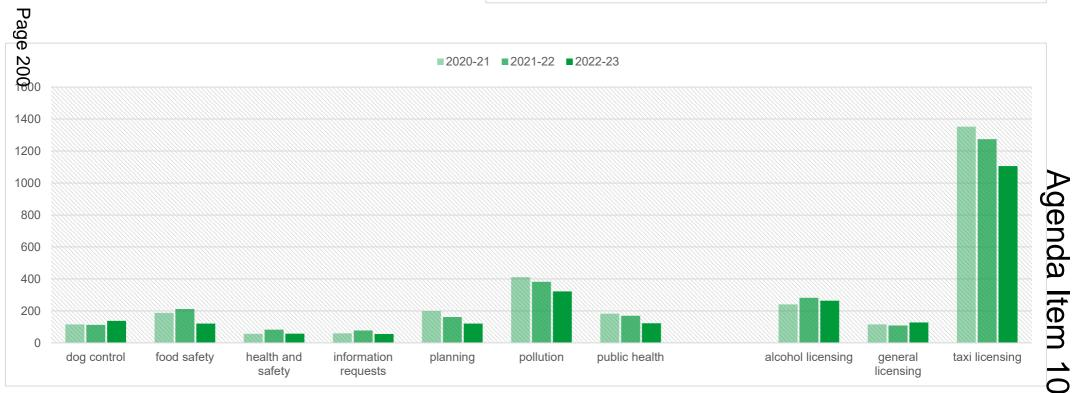




Redditch

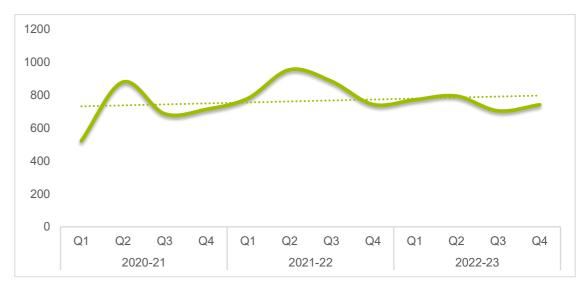
The data on this page relates to Environmental Health and Licensing cases (complaints, enquiries, applications and notifications) where the subject and/or enquirer were located within the Redditch district.





Worcester City

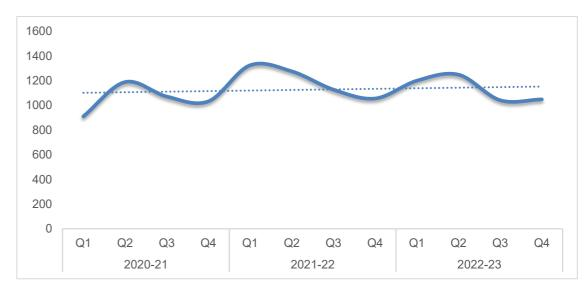
The data on this page relates to Environmental Health and Licensing cases (complaints, enquiries, applications and notifications) where the subject and/or enquirer were located within the Worcester City district.

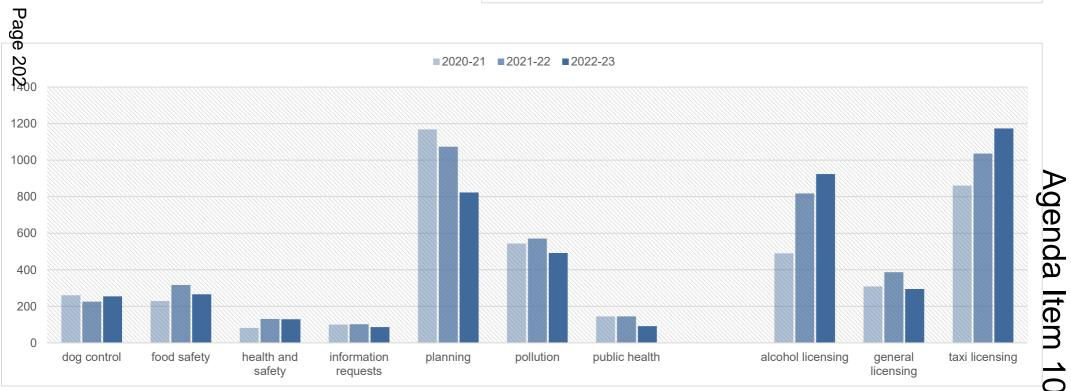




Wychavon

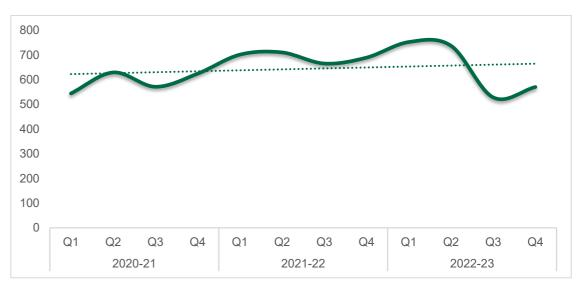
The data on this page relates to Environmental Health and Licensing cases (complaints, enquiries, applications and notifications) where the subject and/or enquirer were located within the Wychavon district.

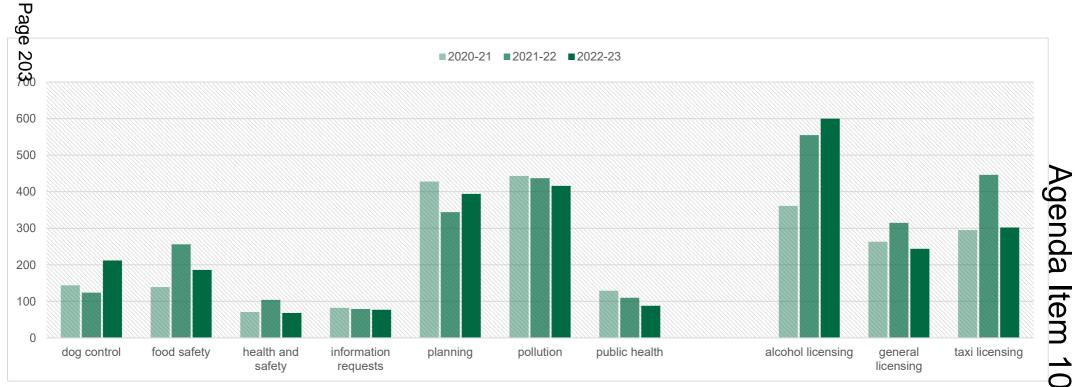




Wyre Forest

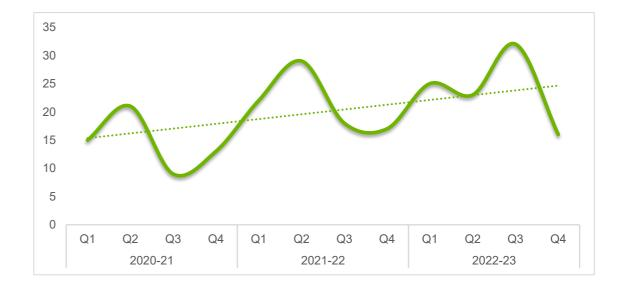
The data on this page relates to Environmental Health and Licensing cases (complaints, enquiries, applications and notifications) where the subject and/or enquirer were located within the Wyre Forest district.





Cheltenham

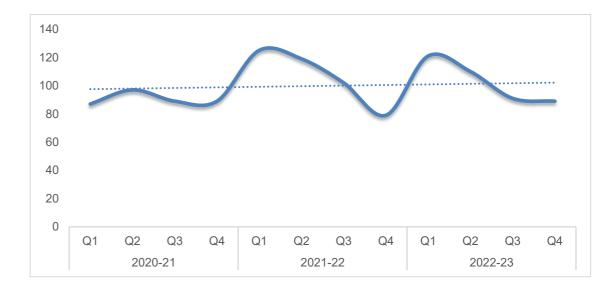
The dog control work undertaken for Cheltenham Borough Council is part of a contract with two other Gloucestershire authorities to deliver the collection, kennelling, returning of dogs to owners and rehoming of stray dog functions. The contract was recently renewed and has been highly successful in reducing stray dog numbers for Cheltenham Borough Council as well as utilising existing WRS resource and expertise. Such arrangements enable economies of scale to be realised and the continued retention of valuable assets to the benefit of Partner Authorities. As with other Gloucestershire and Worcestershire authorities, the numbers of stray dogs are reducing annually, however, this is being closely monitored as there have been recent increases in the number of abandoned strays due to the cost of living crisis and post-COVID behaviour changes.

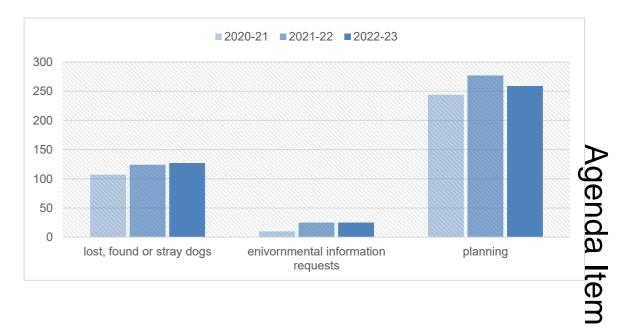


Gloucester City

The dog control work undertaken for Gloucester City Council is part of a contract with two other Gloucestershire authorities to deliver the collection, kennelling, returning of dogs to owners and rehoming of stray dog functions. The contract was recently renewed and has been highly successful in reducing stray dog numbers for Gloucester City Council as well as utilising existing WRS resource and expertise. Such arrangements enable economies of scale to be realised and the continued retention of valuable assets to the benefit of Partner Authorities. As with other Gloucestershire and Worcestershire authorities, the numbers of stray dogs are reducing annually, however, this is being closely monitored as there have been recent increases in the number of abandoned strays due to the cost of living crisis and post-COVID behaviour changes.

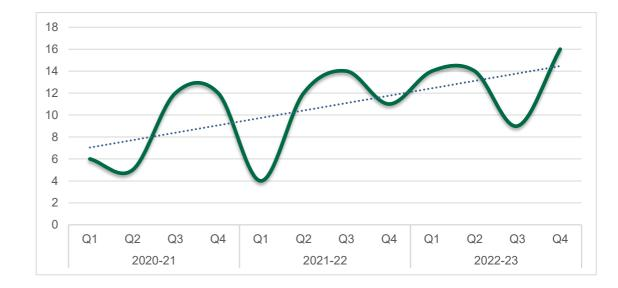
addition to dog control activity, the service continutes to deal with vironmental information requests and planning enquiries.





South Gloucestershire

South Gloucestershire, being located on the outskirts of Bristol, was subject to significant contaminative industries and activities historically. Pressures on brownfield development recently have presented the authority with a large volume of planning applications on significantly contaminated and complex sites. For a number of years now WRS has been asked to assist with this work focusing on the complex sites, so whilst numbers of referrals remain low, when presented they tend to be time consuming and complex. Work demand is dependant on resource availability at South Gloucestershire Council and, as a consequence, WRS is retained to undertake repeat work for them when this becomes an issue.

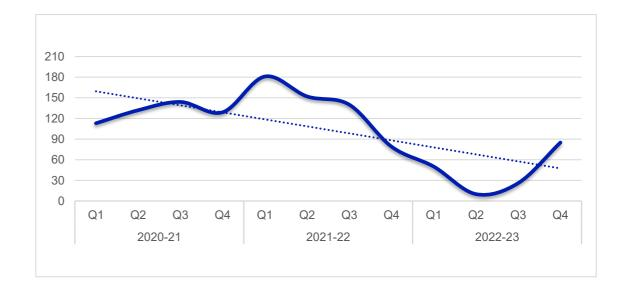


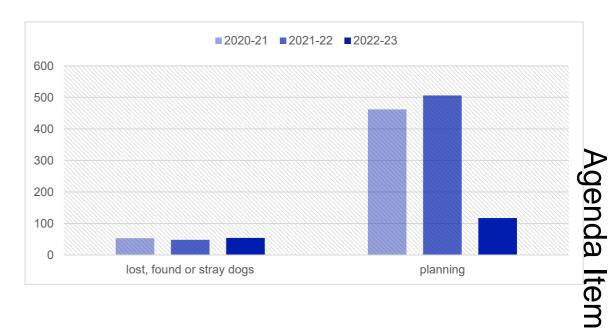
Tewkesbury

The dog control work undertaken for Tewkesbury Borough Council is part of a contract with two other Gloucestershire authorities to deliver the collection, kennelling, returning of dogs to owners and rehoming of stray dog functions. The contract was recently renewed and has been highly successful in reducing stray dog numbers for Tewkesbury Borough Council as well as utilising existing WRS resource and expertise. Such arrangements enable economies of scale to be realised and the continued retention of valuable assets to the benefit of Partner Authorities. As with other Gloucestershire and Worcestershire authorities, the numbers of stray dogs are reducing annually, however, this is being closely monitored as there have been recent increases in the number of abandoned strays due to the cost of living crisis and post-COVID behaviour changes.

addition to dog control activity, the service continutes to deal with anning enquiries.







This page is intentionally left blank

Worcestershire Regulatory Services

Supporting and protecting you

WRS Board

Date: 29 June 2023

Food interventions: Post pandemic recovery programme and next steps

Recommendation

That the Board notes the Report and that members use the contents of the information provided in their own reporting back to fellow members of the partner authorities.

Background

Members will be aware that the six district councils are responsible for delivering official food safety controls and related activities in most food establishments in Worcestershire to ensure that businesses are complying with the relevant requirements of food law and to enforce those requirements where necessary. WRS undertakes these activities on behalf of all six local authorities. These control activities include inspections, audits, surveillance, sampling and other types of interventions such as projects and questionnaires. Prior to the pandemic, Local Authorities were expected to undertake all official controls and related activities prescribed in specific legislation and those contained within specific Food Standards Agency (FSA) Guidance and Codes of Practice.

At the beginning of the pandemic response, the FSA suspended the routine food hygiene intervention programme in recognition of the challenges local regulatory services faced in protecting our communities from COVID-19. The suspension also reflected the changing business landscape, with many food businesses closing or changing operations due to the Covid control regime.

At its Board Meeting 26 May 2021, the FSA set out its plan for the recovery of local authority (LA) programmed food interventions and related activities. The plan described two phases running from 1 July 2021 to April 2023 and beyond. It focussed on re-starting the regulatory delivery system in line with the Food Law Codes of Practice for the highest risk establishments while providing greater flexibility for lower risk establishments. The plan also set out arrangements for monitoring LA delivery during the recovery period. This report describes the progress WRS has made in implementing the recovery plan locally.

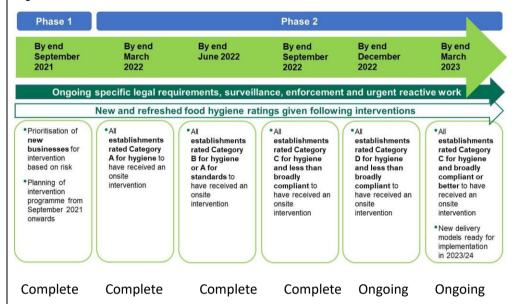
Report

1. Introduction

One impact of Covid was all Local Authorities having a long list of overdue inspections. Whilst many of the businesses were closed for a period, many continued to provide

WRS Board June 2023

takeaway services. The FSA advised that routine inspection programmes were to be suspended. Post pandemic the FSA implemented a two-year FSA Inspection Recovery programme (April 2021-March 2023). The timeline and action set out by FSA is below together with WRS outcomes:



We have provided quarterly progress reports to the FSA throughout the recovery phase and will continue to do so in coming year.

The total of overdue interventions across the county at start of the 2022-23 financial year was over 3,500 existing registered businesses. During any year we also expect to deal with 700-900 new business registrations. As we have always had a high level of FHRS (Food Hygiene Rating Scheme, the "Score on the Door") compliance, the numbers with A/B (low FHRS) scores were <5% of our total. Officers were, therefore, able to conduct a wide range of visits across all FHRS ratings.

In reading this report members should note

- business compliance rates remain high with some 98% of business scoring FHRS
 Level 3-Level 5 meaning that they are deemed generally compliant with legal
 requirements.
- food inspection reports left by officers are not subject to Freedom Of Information requests but are releasable on request under the FHRS Brand Standard (<u>www.food.gov.uk/brandstandard</u>). The local press frequently reports on poorly performing businesses which we believe assists in driving up standards generally.
- where a business changes hands the previous FHRS rating immediately ceases.

2. Current Competent Officer Status

Inspections of high-risk premises (restaurants, cafes, pubs, schools, care homes, retail, mobiles) always requires a physical presence. Each inspection takes approximately two to three hours to complete allowing for travel time and the detailed recording of visits which is required to fulfil both FSA reporting and internal intelligence gathering requirements.

Food inspectors must have specific (high level) competency requirements under the FSA Food Law Code of Practice. All food officers must undertake at least 20 hours of training per year to maintain their competency.

Resources available to carry out increasingly complex and specialised food work will always remain an issue when the demand across the whole of the Environmental Health Service is considered. Indeed, staff resources available to carry out increasingly complex food work are falling in real terms when taking into account the increasing demand across the whole of the Community Environmental Health Service to investigate increasingly complex, challenging and time-consuming nuisance and health and safety cases, which include fatalities.

Your officers are multi-disciplinary and work on an intelligence-led basis to deliver services across all environmental health functions including health and safety, statutory nuisance, infectious diseases, and income generation work including Primary Authority relationships with Worcestershire businesses. However, this means that there is no specifically dedicated team to deliver food safety work and on any working day, the wider demand on the service means that we are unlikely to have more than 6 competent food officers to deploy to this work. During 2022-23 and into the new financial year we have been able to support our FTE with some backfill thanks originally to Covid support funding.

Reliance on backfilling with external contractors has become more difficult as there is a national shortage of competent officers set against rising Local Authority demand for such services. We can no longer rely on immediate availability if we need to backfill.

End of year analysis suggests that we currently operate our food programme on 1.2 officers per District due to the increase in other demands across the team.

Regulatory Support Officers (RSO)

To support our Environmental Health Practitioners who undertake multi-disciplinary duties, (i.e., food, nuisance, licensing, health and safety, Primary Authority) we introduced a dedicated food RSO role to the service early in 2022. All were former Covid advisers. At the end of 2022-23 we had one person dedicated to support the CEH food work. This has proved to be a high value role enabling WRS to undertake low risk food visits, sampling, FHRS sticker compliance checks we lack resource to undertake on a regular basis.

Changing Landscape

Covid brought major challenges to food businesses, although many were able to diversify and survive. Now businesses face an economic crisis with staff shortages, increased fuel costs and inflationary food costs of up to 20%, all in a declining market. Premises are adapting by reducing opening hours, changing from restaurant to takeaway, revising menus and suppliers. There are signs of increasing closures of businesses although currently the numbers are being matched by new premises registrations.

Intelligence led

We no longer base our food intervention programmes solely on the arbitrary inspection dates set in the national Food Law Code of Practice and automatically generated by our IT system. Instead, we are proactive in recording and considering intelligence through Tactical Assessment and Tasking programmes. This opens many options including sectoral approaches (e.g., geographical, new premises, ethnics, bakeries, small retail) and specific projects (e.g., sampling, FHRS sticker checks, arising from complaints). The FSA is now considering a similar model as part of its ABC Review and in November they visited WRS to see how our system worked. Whilst we wholeheartedly welcome this development the FSA's current audit approach appears wedded to its rigid Code of Practice

requirements, so is yet to catch up with its declared policy direction. We look forward to working with the FSA locally, regionally and nationally on this Agenda through our representation and involvement at all of these levels.

Visits Done

Between April 2022 and the end of March 2023 WRS completed 2058 inspections. This figure includes both site visits and assessments of low-risk premises done by remote monitoring (e.g., questionnaires). Whilst the data below indicates that we continue to have high levels of compliance, officers report that they are finding more premises with major non-compliances, particularly in the independent sector. As we entered 2023-2024, we still had to complete over 300 interventions (including new premises) to meet the FSA Recovery Plan. About half of these are in the High-Risk category.

Visits carried out with FHRS rating					
FHRS	20/21	22/23			
0	2	5	5		
1	13	58	43		
2	2	30	27		
3	18	166	150		
4	39	322	296		
5	514	1500	1537		
Total	588	2081	2058		

There is no doubt that the majority of Food Business Operators value the personal contact of visits, not only to provide them with support but to help ensure a level playing field across the sector. The focus of our routine inspections continues to be to provide support and advice to business to help them trade well, unless circumstances are such that a more formal approach is needed to address serious non-compliance. Resource constraints have reduced the supportive action we can give, but WRS does offer an advisory service on a cost recovery basis.

District breakdown:

	FHRS	20/21	21/22	22/23
	0	2	0	1
Se .	1	2	4	3
Bromsgrove	2	0	3	1
SW	3	5	21	22
Bro	4	0	62	52
	5	85	286	259
	0	0	1	0
_	1	2	13	7
Malvern	2	0	3	3
Naly	3	2	16	15
2	4	9	44	47
	5	89	196	246
	0	0	1	3
ح	1	5	6	5
ditc	2	0	5	5
Redditch	3	2	35	19
∝	4	8	41	29
	5	54	178	161
	0	0	1	0
ē	1	2	11	5
Worcester	2	0	6	4
orc	3	5	35	33
>	4	9	47	54
	5	100	337	263
	0	0	1	0
5	1	1	14	12
Wychavon	2	0	7	7
ych	3	3	31	39
≥	4	7	58	65
	5	111	273	366
	0	0	1	1
res	1	1	10	11
.90	2	2	6	7
Ф П	3	1	28	22
Wyre Fo6.rest	4	6	70	49
	5	75	230	242

Food Hygiene Rating Scheme (FHRS)

The continuing importance of FHRS to most businesses must not be underestimated. Operators are much more aware of when a visit is due and will call to ask when it is to be done, sometimes adding to resource pressures. Bonuses are paid by some companies to managers who maintain Level 5 standards, for others it can ensure contracts or being accepted to operate at events. Inevitably, with the current pressures on hospitality, some food business operators are becoming more 'aggressive' when they get a reduced FHRS Score.

The outcome is that we are receiving more appeals and more re-rating requests. Reratings are only done for a fee paid in advance (£165 2022-23; £178 from 1 April) and operators put considerable pressure on officers for immediate responses. For FHRS Level 4 to Level 3 officers are authorised carry out the process. For Level 2 to Level 0 there is a specific process undertaken through your Food Lead Officer. The revisit period can be up to three months where the premises has a poor history, as WRS needs to be satisfied of a sustained improvement and demonstration that the business can subsequently manage food safety effectively.

A pilot project carried out by WRS has indicated that many who get a reduced FHRS score do not remove the former higher FHRS sticker being displayed (they cannot be removed at time of inspection because of appeal period). We are therefore implementing a new system enabling us to carry out periodic checks. This practice is an offence under the Consumer Protection Act but to date advisory action has always led to compliance.

FHRS Snapshot as of 8 June 2023 for our 5791 food premises:

FHRS	Bromsgrove	Malvern	Redditch	Worcester	Wychavon	Wyre Forest
L5	665	677	420	708	951	567
L4	111	102	67	96	154	115
L3	43	44	57	42	95	55
L2	2	4	6	3	8	8
L1	4	4	4	4	9	3
L0	1	0	0	0	0	1
Unrated	86	99	135	129	181	131
Total	912	930	689	982	1398	880

Dealing with Poor Premises

Whilst the number of poor premises remains well below 5%, the time spent on these businesses is high, in some cases amounting to up to the equivalent of three weeks work to resolve issues (i.e., some 100 hours per premises). If the decision is made to prosecute then it can be further months of work to bring a case to the courts. Your Officers currently have four prosecutions pending with a Simple Caution having been issued to a Malvern food business in mid-January.

Whilst the number of poor premises remains at < 3% the time spent on these businesses

can amount to the equivalent of three weeks of work to resolve issues, i.e., some 100 hours per premise compared with 2-3 hours for a high scoring business. If the decision is made to prosecute then it can be further months of work to bring a case to the courts.

The common areas of non-compliance are food safety paperwork (having no food safety management system will immediately reduce FHRS to a Level 1- Level 2 maximum), poor cleaning, pest control, allergen safety and lack of staff training.

We operate a Food Lead review process in respect of premises where three consecutive poor FHRS scores have been issued i.e., Level 0- Level 3. For these premises, visits will be more frequent to ensure that standards improve. If they do not, they will either be informally interviewed or sent a letter from the Food Safety Lead. In most cases where these systems have been used, improvement has been made and maintained and enforcement action has not been required.

Using Enforcement Powers

There are several options available for enforcement, which can be found in the WRS Enforcement Policy previously endorsed by Members and available at the website.

All businesses are left a written compliance report. The next steps for escalation include service of Hygiene Improvement Notices [HIN] and formal closure through a Hygiene Emergency Prohibition Notice [HEPN]. HINs can be issued by officers, HEPN must subsequently be approved by a court Order. We are also now responsible for recovering costs awarded by the Magistrates for such actions, which presents its own difficulties.

Many of the public ask why poor premises are not closed more often. The simple answer is that the FSA Food Law Code of Practice has very specific requirements for closure known as *imminent risk* which set a very high bar and are not often met. Prosecution is the option of last resort in this graded enforcement approach. Unfortunately, we have had cause to pursue this latter course of action with four businesses in the past year (several cases are still *sub judice* so premises cannot be listed here by name but include a public house, a food manufacturer, a bakery, and an ethnic restaurant).

Food Notices Served by FHRS			
Notices Served:	20/21	21/22	22/23
L5	0	1	1
L4	1	2	0
L3	7	4	2
L2	0	1	2
L1	1	5	16
L0	0	4	7
Totals:	9	17	30

Food Notices Served by District			
District	20/21	21/22	22/23
Bromsgrove	0	1	0
Malvern	0	0	6
Redditch	8	1	6

Worcester	0	4	2
Wychavon	0	4	3
Wyre Forest	1	7	13
Totals:	9	17	30

New Premises:

Despite the current financial climate, we continue to receive some 20 new food registrations per week across all sectors and prioritise rating visits to this sector (unless we have intelligence to the contrary, we operate a policy of two months to achieve this which we feel is an appropriate time to allow the business to establish its operations).

There seems to be an emerging pattern of more businesses opening/re-opening without registering, which is free and can easily be done online. We are currently finding 3-4 a week, some of which are businesses that have been closed for a period and then re-opened under new management. It is impossible with limited resources to make physical checks on them all, but we are looking to improve monitoring systems for the coming year.

A table of new registrations by type is outlined below:

New Food Registrations by Premise Type					
Premise Type	20/21	21/22	22/23		
Caring Premises	10	24	18		
Distributers/Transporters	9	12	8		
Hotel/Guest House	12	5	8		
Importers/Exporters (EU)	4	16	7		
Manufacturers and Packers	19	22	15		
Mobile Food Unit	75	86	71		
Primary Producers	7	3	2		
Pub/Club	88	59	64		
Restaurant/Cafe/Canteen	106	137	166		
Restaurants and Caterers - Other	24	14	12		
Retailer - Other	383	212	126		
School/College	24	27	33		
Small Retailer	61	63	51		
Supermarket/Hypermarket	3	1	8		
Takeaway	71	114	79		
Total	896	795	668		

Closed Premises

Food Premises closed by Premise Type					
Premise Type	20/21	21/22	22/23		
Caring Premises	8	32	361*		
Distributers/Transporters	6	8	12		
Hotel/Guest House	12	25	21		
Importers/Exporters	0	9	4		
Manufacturers and Packers	7	23	15		
Mobile Food Unit	36	57	121		
Primary Producers	2	4	15		
Pub/Club	73	74	99		
Restaurant/Cafe/Canteen	70	122	142		
Restaurants and Caterers - Other	16	29	70		
Retailer - Other	55	165**	238**		
School/College	16	25	30		
Small Retailer	30	55	96**		
Supermarket/Hypermarket	0	3	6		
Takeaway	50	96	108		
Total	381	727	1338		

^{*} Includes former childminders removed from database

^{**} Includes home based businesses that set up during pandemic and not continued to trade

Food Premises closed by District							
District 20/21 21/22 22/23							
Bromsgrove	48	96	189				
Malvern	53	121	197				
Redditch	47	76	216				
Worcester	76	155	237				
Wychavon	89	156	249				
Wyre Forest	68	123	250				

Service Requests

The table below outlines volumes of requests for service in the previous 3 years. As members will see, the volume of complaints about premises is roughly the same as the level of requests from the business community for support.

Food Service Requests	20/21	21/22	22/23
Food - Alert (FSA Notification Only)	6	28	11
Food - FHRS Re-Rating Request	16	72	59
Food – Complaint	401	533	356
Food Project for WRS	3	3	1
Food – Enquiry	542	698	475
Food - Export Health Certificates			
(charged at £90 per certificate)	74	98	88
Food - Hygiene of Premises Complaint			
	96	111	124
FHRS Appeal	-	8	9
Totals:	1138	1551	1123

Food Service Requests by District					
District	20/21	21/22	22/23		
Bromsgrove	173	218	162		
Malvern	179	246	185		
Redditch	188	212	121		
Worcester	191	259	175		
Wychavon	229	317	269		
Wyre Forest	139	256	186		
General/Outside of District	39	43	25		
Totals:	1138	1551	1123		

Food Sampling.

We use our RSO to undertake sampling. Most of our samples are environmental e.g., food contact surfaces, tea towels, sponges (the latter two produce consistently unsatisfactory results). During the run up to Christmas we also sampled pates, again with some unsatisfactory results. In every case the business is advised of the outcome and appropriate advice given.

Food Sampling			
District	20/21	21/22	22/23
Bromsgrove	0	43	17
Malvern	5	26	34
Redditch	5	14	13
Worcester	8	21	12

Wychavon	27	11	21
Wyre Forest	4	47	17
Primary Authority	0	1	0
Totals:	49	162	114

Low Risk Premises

Although not a priority in the FSA Recovery Programme our support team continue to send out self-assessment questionnaires to low risk retail, cakemakers, community centres, sports clubs, wet bars, etc which make up some 30% of our registered businesses. Our RSO has also been able to make visits to premises some of which have not seen an officer for over 5 years due to being such low risk. A common non-compliance in small retail premises has been sale of food past its use-by date, which again initially attracts an advisory option.

Visits Due 2023-24

1740 premises were listed for inspection as of 1 April, with an additional 750 new premises and those outstanding inspections from previous years. Reactive inspections may also arise from in-year food complaints.

This continues to represent a very challenging area of our work in terms of significant demand and draw on resources.

Additional Food Work:

Primary Authority Partnerships

We continue to offer Primary Authority Partnerships to several food businesses for which we recover costs. Our current partners, set up under the Enterprise Act and approved by the Secretary of State in BEIS, are with Aspens Food Services (over 450 mainly educational outlets), Alimenti Food Science (a small consultancy), Kelsius (providing food safety monitoring equipment internationally), Mindful Chef (on line food orders working out of Redditch), Servest (over 600 catering outlets), Venture Events (wedding and events operator with c 10 premises) and My E Chef (provides food safety management systems for small businesses).

In each case we are legally required to work with the business to ensure they comply with the law, holding regular meetings and providing advice on their systems.

The role of PA is likely to become more important under the FSA national review. Your Food Safety Lead currently chairs a national panel of Local Authorities for the Hospitality and Catering Sector. This is a new role which BEIS wish to develop as part of their relationship with local authorities.

Export Certificates

We continue to offer a paid for export certificate service, primarily to two companies (Microferm in Malvern and Dawn Foods in Wychavon) with whom we have a close working relationship.

<u>Allergens</u>

Without doubt one of the biggest challenges for businesses and food officers remains achieving allergen compliance. As previously reported the major issue is not with larger

businesses but with smaller independents who are still struggling to comply. Whilst many businesses constantly change suppliers due to costs, they do not update their allergen records. Our work in this area is done jointly with the Worcestershire County Council Trading Standards service. We are currently dealing with some very challenging and complex allergen investigations and reviewing how we can better advise businesses to achieve compliance.

Conclusions

In common with all local authorities, the backlog of interventions across Worcestershire following the pandemic remains very challenging in terms of numbers, but Members can be assured that we have a very high base of some 98% broadly compliant operations (i.e., businesses scoring Level 3 or more on the Food Hygiene Rating Scheme or FHRS.)

The prioritisation and initial inspection of new food businesses presents a key risk given the numbers involved and the resource required.

We also face challenges in recruiting new officers and securing competent contractor resource. It is anticipated that recent changes to the Codes of Practice in England and Northern Ireland, which widens the baseline qualifications that demonstrate competence and the implementation of an activity-based competency framework, will also help ease the situation. To this end we have been piloting a new role within the team of Regulatory Support Officer, whose purpose is to review and visit low risk premises and make verification visits, escalating issues to a food competent Environmental Health Officer where there are any significant concerns relating to food safety. RSOs have been trained in house and check lists have been provided. This model reflects that used during the pandemic by engaging Covid Advisors, who have successfully conducted visits and escalated serious issues to the dedicated enforcement team for action.

Contact Details

That said, this report shows that we continue to make good progress in our recovery plan, interventions being risk-based, and intelligence led, focusing resources where they add greatest value in providing safeguards for consumers and securing business compliance. The focus continues to be on those businesses scoring lowest on FHRS and those found to be persistently non-compliant.

David Mellors, Community Environmental Health and Trading Standards Manager David.mellors@worcsregservices.gov.uk

Tel: 01562-738060

Worcestershire Regulatory Services Supporting and protecting you

WRS Board

Date: 29th June 2023

Progress report on the automation project

Recommendation

Members are asked to note the report.

Introduction

At the first meeting of 2022/23, members agreed to create a reserve of £150,000 from last year's underspend to fund the implementation of automation of data entry for customers, enabling a range of services to be addressed by the client entering data in forms on the WRS website, which would then upload directly into our IDOX Uniform back-office system. This includes the automation of payments for Licensing, so our host authority Bromsgrove District Council will collect fees for the 6 partners and pass money back to the other 5. Officers agreed to provide a short progress report at each Board meeting between then and the actual implementation of the project.

Report

Progress on choosing the right system to meet our needs has progressed since the last meeting. The wider management team and the IT support team have finalised the specifications and decided on a final supplier consulting with procurement colleagues in order to make a direct award.

As with all these things, there are positives and negatives about each system, but on balance we found two had the most potential and had suppliers who seemed most positive about working with us and being able to deliver within our proposed timescales. The preferred supplier 'Victoria Forms' was chosen after a unanimous decision was taking by all parties involved leading to a project team being set up with the Licensing Manager currently managing the project.

Work has already commenced on a number of forms including:

1. Temporary Event Notices (TENs)

We were aiming for this form to go live in June, and we are content that this will still be the case. The team have been liaising with both Wyre Forest IT and the Bromsgrove District Finance Team to ensure everything is set up for payments to be taken and processed correctly once the form is complete. There will also be a program of testing and communications activity scheduled to ensure the form is working before it goes live.

WRS Board June 2023 Page 221

Page No.

2. Licensing Act Forms

All forms have been populated by Victoria Forms and they are being quality checked by the Licensing team

3. Animal Licensing Forms

The initial form has been populated by Victoria Forms and this is being quality checked by the Licensing team.

There will continue to be dialogue between the teams as and when forms are checked and updated, and we will allow time for testing of all forms prior to them going live.

Contact Point

In parallel to the wider automation project officers have also been discussing the implementation of electronic ID Cards in the taxi trade for both safeguarding and enforcement measures. As there is only one supplier on the market for this technology the procurement process is not as burdensome so officers continue to work with the supplier to ensure all the needs will be met on implementation.

Kiran Lahel

Licensing and Support Services Manager Email: kiran.lahel@worcsregservices.gov.uk

Tel: 01562 738067

WRS Board June 2023
Page No.